
2003 Statistical Report to the Legislature on the Operations of New York State Temporary Assistance Programs

Contributing Agencies:

- New York State Office of Temporary and Disability Assistance
- New York State Department of Labor
- New York State Department of Health

This report was prepared in fulfillment of the requirements of Section 149 Part B of Chapter 436 of the Laws of 1997.

Table of Contents

| troduction and Summary | Page i | |
|---|---------|---|
| Section 149.2 Reports | | |
| a. Applications | Page 1 | Office of Temporary and Disability Assistar |
| b. Case Closings and Transfers | Page 5 | Office of Temporary and Disability Assistan |
| c Subsidized work activities | Page 9 | Department of Labor |
| d. Unsubsidized work activities | Page 14 | Department of Labor |
| e. Training and educational activities | Page 16 | Department of Labor |
| f. Sanctions | Page 19 | Office of Temporary and Disability Assista |
| g. Case closings | Page 53 | Office of Temporary and Disability Assista |
| h. Substance abuse treatment programs | Page 55 | Department of Health |
| i. Pregnancy prevention programs | Page 56 | Department of Health |
| j. Disabled and work-limited recipients | Page 58 | Department of Labor |
| k. Food assistance program | Page 61 | Office of Temporary and Disability Assista |
| I. Domestic violence | Page 69 | Office of Temporary and Disability Assista |

Section 149 of the Welfare Reform Act of 1997 (Part B of Chapter 436 of the Laws of 1997)

2003 Statistical Report On the Operations of New York State Temporary Assistance Programs

Introduction and Summary

This report was prepared in fulfillment of the reporting requirements contained in the Welfare Reform Act of 1997, and was compiled by the Office of Temporary and Disability Assistance (OTDA) with data developed by OTDA, the Department of Labor (DOL) and the Department of Health (DOH). Although the law only requires that reporting should begin upon the completion of the redesign of the Welfare Management System and the completion of the Welfare-to-Work Caseload Management System, recent improvements in our data infrastructure, including the continued development of the Welfare Reporting and Tracking System, allow us to report on a large proportion of the required data using currently available sources. As our data structure continues to improve, we will increase both the quality and quantity of our reporting.

In order to allow time for the development of the data sources for this report, the time period covered in most of this report's sections cover the period of July 2002 through June 2003 (referred to as the report year). Due to the fact that data on work activities are derived from data samples produced for federal reporting, such data cover the last available federal fiscal year.

What follows is a brief summary of current trends in the Temporary Assistance caseload for the July 2002 to June 2003 time period, and a high level summary of the data supplied in the main body of the report.

Recent Caseload Trends

Figure 1 illustrates the trend in total Temporary Assistance (TA) recipients for the July 2002 to June 2003 period. During this time, the total recipient count remained substantially unchanged, starting at 609,920 and ending at 610,015. This outcome is in contrast to the approximately 9% reduction during the last report period, which was a continuation of the long-term downward trend which began in 1994.

i

¹ The reporting provisions are codified in §149, Part B of Chapter 436 of the laws of 1997. The full text of §149 is reproduced at the end of the report.

Figure 1: New York State Temporary Assistance Recipients **July 2002 to June 2003**

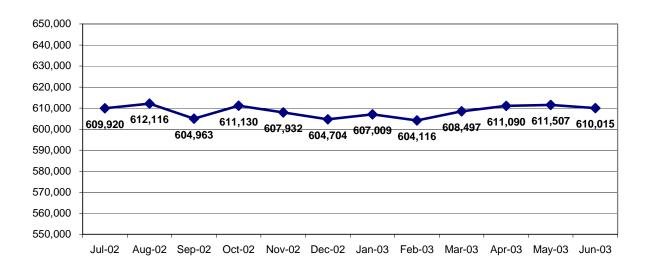


Figure 2 shows the recipient count change for the same period for "family" cases, which consist of two components: 1) recipients in the Temporary Assistance to Needy Families (TANF) program (which in turn consists of Family Assistance (FA) and a small number of federally funded Safety Net Assistance (SNA) families where an adult in the case is mandated to drug treatment), and 2) former TANF cases in the SNA program by virtue of exceeding the TANF 60 month time limit.² Figure 2 also illustrates the change in the number of recipients in each of these component categories.

Recipients in family cases, though fairly stable in relation to recent years, did show a continuation of the long-term recipient reduction trend with a decline of 10,525, or 2%, to 482,013. This net decline was the result of the 19,841 or 6% recipient decline in TANF outweighing the 9,316 or 6% recipient increase in SNA time limit cases. Note that by describing the overall recipient count in family cases as a net of TANF and time limit case type changes we do not mean to imply that the dynamic of those caseloads is summed up by movement from TANF to the time limited category or to closed status. In fact, the pattern of recipient movement between case types and closed status is very complex, with recipients constantly exiting and entering the various case types to and from closed status, and moving back and forth across case types (i.e., recipients not only move from TANF to time limited status, but also move in the opposite direction as case composition changes or persons obtain time limit exemptions.)

² For various programmatic reasons, there are also a small number of cases with children in the portion of the SNA caseload that has not timed out from TANF. These cases are part of the analysis of the "singles" caseload to follow, but are a very small portion of that caseload.

Figure 2: Recipients in Family (TANF and SNA Time Limit) Cases
July 2002 to June 2003

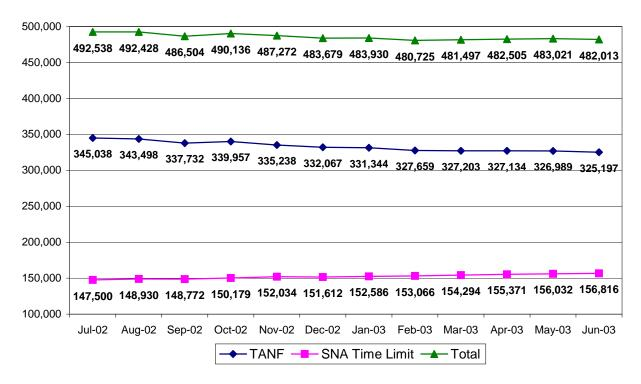
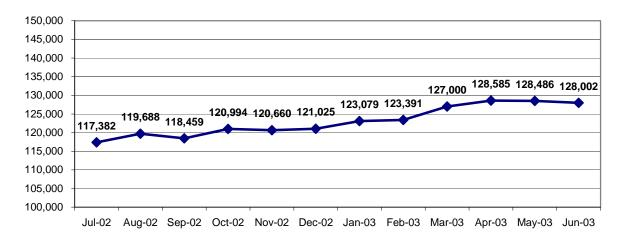


Figure 3 shows the recipient count for "traditional" SNA cases, usually referred to as "singles" cases since they consist primarily of one-person adult cases. Here, we see a trend somewhat different than was observed for the family case category. During the report year, the number of recipients in these cases increased by 10,620 or 9%, from 117,382 to 128,002. This increase is the result of a small but steady rise from September through April, which abated in the last months of the report period.

Figure 3: Recipients in Singles (SNA Non Time Limit) Cases
July 2002 to June 2003



Report Summary

This summary, and the report as a whole, is organized by section headings that refer directly by letter to the subsections of the reporting requirements in statute. In some cases, reporting requirements for a particular section overlap with those in other sections. In these cases, appropriate cross-references will be provided in the body of the report.

Section a: Applications

Section a provides district level and statewide information on the number of total TA, FA and SNA applications approved, withdrawn and denied, and the reasons for denials. These numbers are summarized in Table 1. Of all applications processed, 60.3% were approved, 10.3% were withdrawn and 29.4% were denied. These rates were very similar for the FA and SNA categories.

Table 1: Applications Approved, Withdrawn and Denied July 2002 to June 2003

| | Applications | Applications | Applications |
|----------------------------|--------------|--------------|--------------|
| | Approved | Withdrawn | Denied |
| Total Temporary Assistance | 334,634 | 57,259 | 163,303 |
| Family Assistance | 125,295 | 25,325 | 59,310 |
| Safety Net Assistance | 209,339 | 31,934 | 103,993 |

The main reasons for application denials were failure to comply with application requirements, either employment-related requirements (9,542 or 6%) or other requirements, such as failure to appear for interviews or failure to provide documentation (72,371 or 44%). Denials related to financial issues (income and resources) totaled 20,801, or 13% of denials. A large number of denials (56,392 or 35%) fell into a miscellaneous "other" category. Most of the denial codes in this category fail to identify a clear reason for the denial, since the code used requires the caseworker to manually generate a close reason. Other denials in this category include failure to locate the recipient and cases where TA is denied but emergency assistance is provided.

Section b: Case Closings and Transfers

Section b provides district level and statewide information on the number of total TA, FA and SNA case closings, and closing counts by reason for closing. It also provides district level and statewide information on transfers between the FA and SNA case categories that occurred during the year.

Case closings totaled 319,057 for TA, 115,738 for FA and 203,319 for SNA. Overall, the most common reasons for case closings were failure to

comply with program requirements not related to employment (139,504 or 44% - this category includes failure to recertify closings), financial issues (62,568 or 20%) and failure to comply with employment requirements (39,905 or 12%). As with the case denials, a large number of closings fell into the "other" category, mostly situations where the reason for closing was not clearly defined in the closing code. The "other" category constituted 36,649 or 12% of closings.

Transfers from SNA to FA totaled 5,847 for the report year. Transfers from FA to SNA totaled 23,271. Transfers between FA and SNA have been substantially higher since December of 2001, when the SNA time limited category first came into existence, both due to cases moving from FA to SNA when they exceed the 60-month time limit and cases moving from SNA to FA when time limited adults receive a time limit exemption or leave the household. Note that in the second year of the time limit era, transfers from FA to SNA abated considerably. Last year, there were 58,886 such transfers, and time limits were only in effect for seven of the twelve months of that report year. The reduction from that total observed this year is due to the fact that currently far fewer FA cases per month reach the time limit than was the case in the first few months of time limits.

Sections c, d and e: Subsidized Work Activities, Unsubsidized Work Activities and Training and Educational Activities

These work activities sections are provided by the Department of Labor, and, with the exception of data on expenditures, are based on Federal Fiscal Year (FFY) 2002 Temporary Assistance to Needy Families (TANF) and Separate State Program Maintenance of Effort (SSP-MOE) quarterly disaggregated data reports.³ These reports contain detailed data on separate monthly samples of TANF and SSP-MOE cases, and are submitted by New York State to the US Department of Health and Human Services.

Section c provides statewide TANF and SSP-MOE data on the average monthly number of recipients participating in work activities, the number of recipients receiving an exemption from participating in work activities or disregarded in the calculation of the federal work participation rate, the type of work activities engaged in and the hours of work engaged in per week. Section c also contains data on expenditures in support of work activities for the same FFY.

_

³ As mentioned above, in New York State the TANF program consists primarily of FA cases, but also includes a relatively small number of SNA family cases who have their grants restricted because they are mandated into substance abuse treatment. These substance abuse cases are referred to as SNA-FP cases, since they are, like the FA cases, partially federally financed. The SSP-MOE cases are primarily SNA cases that would be TANF eligible except that they have exceeded the State 60 month time limit, but also include a relatively small number of cases that would be TANF eligible except that they contain a qualified alien barred from the receipt of TANF.

Section d contains sample-derived data on the number of TANF and SSP-MOE recipients in unsubsidized employment, and Section e contains similar data on the number of recipients in various education and training activities, and hours per week in such activities.

The sample data show an estimated monthly average of 14,900 TANF recipients and 3,300 SSP-MOE recipients in work activities (including subsidized public and private sector employment, work experience, on the job training, job search/job readiness training and community service activities). The average hours of participation per week in these work activities were 29.2 and 31.5 for the TANF and SSP-MOE recipients, respectively. Also, an estimated monthly average of 27,900 TANF recipients and 13,800 SSP-MOE recipients participated in unsubsidized employment, and an estimated monthly average of 3,600 TANF recipients and 1,800 SSP-MOE recipients participated in training or educational activities (including vocational education, job skills training, employment related education and school attendance). The average number of hours per week participants spent in education and training activities were 27.1 and 27.2 for TANF and SSP-MOE cases, respectively.

Details regarding the calculation and interpretation of the sample-derived figures are contained in the body of the report, so readers are referred there for a full explanation of the reported figures, including confidence intervals around the reported estimates and definitions of the activities included in the participation figures.

Section f: Sanctions

Section f provides statewide, New York City and rest of state (non-New York City) data on the number and type of sanctions in TA, FA and SNA cases. These data are provided for four representative months in the year, September and December 2002, and March and June 2003 (i.e., the months ending each calendar quarter). The quarterly data indicate that for the report year around 22,500 individuals were in sanction status in a given month. Using the most recent (June 2003) data, we see that there were 23,327 persons in sanction status, which represents 9% of the approximately 255,600 adults on assistance at the time. Most (21,216 or 91%) of these sanctioned persons have an employment-related sanction.

Section f also provides district level and statewide data on the number of sanction-related fair hearings requested, the number of hearings held, and the outcomes of these hearings, for the full report year.⁴ These data are reported

_

⁴ Fair hearings outcomes described in the report are issues affirmed (i.e., the agency's determination is deemed correct), issues reversed (i.e., where the agency's determination is incorrect), issues withdrawn, issues correct when made (i.e., where the agency was correct at the time the decision was made, but changes in circumstances require agency action in favor of the client) and a catch-all "other" category.

separately for total TA, FA and SNA cases. Readers of this section should note that the numbers reported are based on issues addressed, not hearings per semore than one issue can be addressed at a hearing, and separate issues addressed at the same hearing can have different outcomes.

For the purposes of economy of presentation, Section f also contains fair hearings data on work related issues, since these overlap with sanction-related hearings and follow a similar format. Also included in this section are data on the number and outcomes of administrative disqualification hearings, i.e., hearings initiated by districts.

Due to the large number of issues addressed in the fair hearings section, they will not be summarized here. Readers should note, however, that outcome numbers will not sum exactly to hearing numbers since some issues initiated during the report year may still have been pending at the end of the report year.

Section g: Closings

All data available to meet the requirements of this section were presented in Section b, except for data on transitional Medicaid receipt. Here we report statewide and district level data on the number of persons from closed "family" cases (TANF or SNA time limited cases) that were Medicaid eligible in the fourth month following case closing, in the situation where those persons have not returned to assistance. We report data for two time periods in the report year, the final quarter (October to December) of 2002 and the second quarter (April to June of 2003). For the state as a whole, we find about 62% percent of persons closed in these case types are Medicaid eligible four months later. There is substantial district variation on this measure, with many districts showing very high rates of Medicaid eligibility after closing.

Section h: Substance Abuse Treatment Programs

The Department of Health reports that there is no data available for the programs covered in this section for the July 2002 to June 2003 period.

Section i: Pregnancy Prevention Programs

In Section i, the Department of Health reports on participants in TANF funded family planning programs, the Comprehensive Family Planning and Reproductive Health Program and the Community Based Adolescent Pregnancy Prevention Program (CBAPP). The outreach and education portions of these programs served 154,805 participants, and 202,759 participants received at least one of the services provided under these programs. A detailed description of these programs is included in the body of the report, along with district level data on the number of clients receiving any service provided by the programs.

Section j: Disabled and Work-Limited Recipients

Using data from the TANF and SSP-MOE disaggregated samples, the Department of Labor estimates that a monthly average of 20,800 TANF recipients and 4,100 SSP-MOE recipients are exempt from participating in work activities.

Section k: Food Assistance Program

Section k provides district level and statewide data on the number of households and persons served in the Food Assistance Program (FAP), and the value of benefits provided by the program. It also reports data on fair hearings related to FAP and the related outcomes. Although this section of the statute contains extensive reporting requirements, most of them became inappropriate when in 1998 Congress restored eligibility for standard Food Stamps to most participants in the original FAP program. During the report year, the Food Stamp Reauthorization Act of 2002 restored standard Food Stamp eligibility to virtually all of the few remaining participants in FAP, effective March 2003. Currently, to be found eligible for FAP an individual would need to be identified as a victim of domestic violence not otherwise eligible for federal Food Stamps or currently be over 60 years of age, but not have been 65 years of age on August 22, 1996, and meet certain other specific and very limited criteria.

As a result of the first federal Food Stamp eligibility restorations, there were only 502 households and 544 persons in FAP at the outset of the report year. By the end of the year, after the Food Stamp Reauthorization Act went into effect, there were 26 households and 27 persons in the program, receiving benefits totaling \$3,415. At the end of the report year there were only three districts, New York City (24 cases), Orange (1 case) and Nassau (1 case), with an active FAP case.

Section I: Domestic Violence

Section I reports district level and statewide data for the report year on the number of persons indicating a current danger on their domestic violence screening form, the number of persons whose domestic violence assessments showed a credible threat, the number of waivers from TA program requirements granted to domestic violence victims, the number of persons with a waiver and the average duration in months of active waivers. Also reported is the number of active waivers broken down by the program requirements that are waived (e.g., time limits, employment, IV-D, etc.), as well as the average duration of waivers by waiver type.

For the reporting period, 9,028 persons checked that there was a current domestic violence danger to them on the screening form. During the same period, 5,112 persons underwent a full domestic violence assessment where a

credible threat was confirmed,⁵ and 4,372 waivers were granted. All waivers active during the period averaged 4 months in duration.

For the report period, 5,707 persons had domestic violence waivers, including persons whose waivers were granted previous to the report year. These persons had a total of 9,661 active waivers during the report year. The number of waivers exceeds the number of persons with waivers because waivers do not cover all TA requirements, but are specific to the requirements for which the waiver is granted. That is, a single domestic violence victim can have more than one waiver, say for instance if the person is exempted from both child support and work requirements. Note also that the number of active waivers for the year, like the number of persons with active waivers, include those carried over from previous years.

Most domestic violence waivers were granted from the requirement to cooperate in the establishment of child support (4,794), and from the requirement to participate in employment activities (4,542).

_

⁵ Note that the that the percentage of domestic violence interviews that result in a credible threat cannot be determined by taking the ratio of interviews that result in a credible threat to the number of persons indicating a current danger. This is because most of the difference between these two numbers is due to the client electing not to proceed to the interview stage.

NEW YORK STATE OFFICE OF TEMPORARY AND DISABILITY ASSISTANCE

Applications Approved July 2002 - June 2003

| Carly 2002 Carlo 2000 | | | | | | | | |
|--|--|--|--|--|--|--|--|--|
| Local District | Total | Family Assistance | Safety Net Assistance | | | | | |
| New York State | 334,634 | 125,295 | 209,339 | | | | | |
| New York City | 240,041 | 82,542 | 157,499 | | | | | |
| Rest of State | 94,593 | 42,753 | 51,840 | | | | | |
| Albany Allegany Broome Cattaraugus Cayuga Chautauqua Chemung Chenango Clinton Columbia Cortland Delaware Dutchess Erie | 4,190 | 2,023 | 2,167 | | | | | |
| | 471 | 292 | 179 | | | | | |
| | 2,411 | 1,170 | 1,241 | | | | | |
| | 750 | 416 | 334 | | | | | |
| | 421 | 254 | 167 | | | | | |
| | 2,231 | 1,177 | 1,054 | | | | | |
| | 1,619 | 834 | 785 | | | | | |
| | 328 | 198 | 130 | | | | | |
| | 856 | 409 | 447 | | | | | |
| | 402 | 213 | 189 | | | | | |
| | 452 | 239 | 213 | | | | | |
| | 179 | 97 | 82 | | | | | |
| | 1,262 | 576 | 686 | | | | | |
| | 10,525 | 4,507 | 6,018 | | | | | |
| Essex Franklin Fulton Genesee Greene Hamilton Herkimer Jefferson Lewis Livingston Madison Monroe Montgomery Nassau | 219 | 131 | 88 | | | | | |
| | 508 | 209 | 299 | | | | | |
| | 564 | 298 | 266 | | | | | |
| | 360 | 177 | 183 | | | | | |
| | 575 | 307 | 268 | | | | | |
| | 26 | 13 | 13 | | | | | |
| | 381 | 206 | 175 | | | | | |
| | 1,038 | 475 | 563 | | | | | |
| | 131 | 77 | 54 | | | | | |
| | 1,049 | 486 | 563 | | | | | |
| | 153 | 70 | 83 | | | | | |
| | 8,662 | 2,949 | 5,713 | | | | | |
| | 406 | 220 | 186 | | | | | |
| | 5,336 | 2,313 | 3,023 | | | | | |
| Niagara Oneida Onondaga Ontario Orange Orleans Oswego Otsego Putnam Rensselaer Rockland St.Lawrence Saratoga Schenectady | 2,792 | 1,266 | 1,526 | | | | | |
| | 1,805 | 986 | 819 | | | | | |
| | 8,828 | 4,687 | 4,141 | | | | | |
| | 1,130 | 445 | 685 | | | | | |
| | 2,960 | 1,300 | 1,660 | | | | | |
| | 766 | 409 | 357 | | | | | |
| | 1,340 | 781 | 559 | | | | | |
| | 154 | 71 | 83 | | | | | |
| | 152 | 59 | 93 | | | | | |
| | 1,457 | 1,056 | 401 | | | | | |
| | 824 | 367 | 457 | | | | | |
| | 836 | 445 | 391 | | | | | |
| | 278 | 109 | 169 | | | | | |
| | 1,558 | 722 | 836 | | | | | |
| Schoharie Schuyler Seneca Steuben Suffolk Sullivan Tioga Tompkins Ulster Warren Washington Wayne Westchester Wyoming Yates | 173 185 182 1,084 9,358 798 397 790 1,540 645 473 648 7,574 209 | 90 110 97 569 3,035 455 242 307 785 290 232 291 3,005 123 83 | 83 75 85 515 6,323 343 155 483 755 355 241 357 4,569 86 69 | | | | | |

NEW YORK STATE OFFICE OF TEMPORARY AND DISABILITY ASSISTANCE

Application Withdrawals and Denials Temporary Assistance Programs July 2002 - June 2003

| | Withdrawals | | | Der | nials | | |
|-------------------------|--------------|----------------|--------------|------------|------------|----------------|------------|
| | | | | | Compliand | ce Issues | |
| Local District | Total | Total | Financial | Residence | Employment | Other | Other |
| New York State | 57,259 | 163,303 | 20,801 | 4,197 | 9,542 | 72,371 | 56,392 |
| New York City | 25,316 | 62,890 | 3,602 | 103 | 1,185 | 16,019 | 41,981 |
| Rest of State | 31,943 | 100,413 | 17,199 | 4,094 | 8,357 | 56,352 | 14,411 |
| Albany | 1,883 | 2,925 | 338 | 266 | 168 | 1,426 | 727 |
| Allegany Broome | 118 601 | 396 3,511 | 101 935 | 18 156 | 28 28 | 216 1,894 | 33 498 |
| Cattaraugus | 242 | 796 | 275 | 36 | 18 | 330 | 137 |
| Cayuga | 201 | 433 | 95 | 9 | 131 | 194 | 4 |
| Chautauqua | 332 | 973 | 169 | 44 | 60 | 570 | 130 |
| Chemung Chenango | 308 121 | 942 305 | 311 35 | 42 15 | 15 138 | 568 113 | 6 4 |
| Clinton | 167 | 465 | 53 | 15 | 10 | 278 | 109 |
| Columbia | 72 | 731 | 151 | 34 | 158 | 273 | 115 |
| Cortland | 209 | 363 | 56 | 24 | 38 | 174 | 71 |
| Delaware | 164 | 382 | 58 | 9 | 45 | 226 | 44 |
| Dutchess Erie | 693 1,408 | 3,141 4,651 | 1,116 330 | 323 120 | 94 777 | 1,276 3,413 | 332 11 |
| | | 316 | 87 | 18 | 3 | 195 | 13 |
| Essex Franklin | 52 | | | | | | |
| Fulton | 114 170 | 286 703 | 36 128 | 20 36 | 101 35 | 102 439 | 27 65 |
| Genesee | 373 | 380 | 67 | 7 | 96 | 187 | 23 |
| Greene | 89 | 108 | 18 | 7 | 12 | 70 | 1 |
| Hamilton | 1 | 8 | 2 | 2 | | 4 | 0 |
| Herkimer | 172 | 564 | 77 | 33 | 143 | 262 | 49 |
| Jefferson | 322 | 1,951 | 360 | 50 | 145 | 690 | 706 |
| Lewis | 102 | 167 | 47 | 6 | 21 | 75 | 18 |
| Livingston | 229 | 524 | 99 | 36 | 15 | 289 | 85 |
| Madison | 22 | 109 | 19 | 18 | 10 | 61 | 1 |
| Monroe | 3,053 | 31,497 | 4,585 | 323 | 2,446 | 18,090 | 6,053 |
| Montgomery Nassau | 253 1,623 | 502 3,233 | 61 619 | 37 | 95 233 | 259 1,673 | 50 605 |
| | | | | 103 | | | |
| Niagara Oneida | 601 792 | 2,352 | 299 | 69 92 | 61 | 1,852 | 71 |
| Oneida Onondaga | 3,189 | 3,315 6,955 | 760 661 | 92 116 | 257 971 | 2,001 4,414 | 205 793 |
| Ontario | 295 | 704 | 104 | 122 | 15 | 429 | 34 |
| Orange | 645 | 1,772 | 587 | 124 | 27 | 920 | 114 |
| Orleans | 200 | 275 | 35 | 12 | 48 | 169 | 11 |
| Oswego | 166 | 418 | 44 | 21 | 79 | 226 | 48 |
| Otsego | 86 | 446 | 55 | 15 | 40 | 320 | 16 |
| Putnam | 240 | 136 | 16 | 5 | 16 | 74 | 25 |
| Rensselaer | 707 | 2,168 | 724 | 117 | 22 | 1,090 | 215 |
| Rockland | 263 | 747 | 84 | 44 | 45 | 291 | 283 |
| St.Lawrence Saratoga | 733 585 | 815 669 | 206 57 | 41 22 | 1 10 | 558 486 | 9 94 |
| Schenectady | 752 | 1,459 | 188 | 159 | 313 | 585 | 214 |
| • | | 127 | 37 | 9 | 39 | 31 | 11 |
| Schoharie Schuyler | 95 51 | 140 | 32 | 4 | 20 | 80 | 4 |
| Seneca | 208 | 300 | 64 | 28 | 14 | 190 | 4 |
| Steuben | 354 | 1,324 | 364 | 80 | 226 | 622 | 32 |
| Suffolk | 3,511 | 6,823 | 1,387 | 498 | 224 | 3,670 | 1,044 |
| Sullivan | 610 | 480 | 53 | 44 | 137 | 216 | 30 |
| Tioga Tompkins | 77 218 | 354 697 | 54 132 | 24 68 | 107 83 | 164 335 | 5 79 |
| Ulster | 1,138 | 1,103 | 155 | 111 | 3 | 530 | 304 |
| Warren | 85 | 355 | 78 | 10 | 13 | 243 | 11 |
| Washington | 290 | 724 | 95 | 35 | 194 | 375 | 25 |
| Wayne | 155 | 537 | 125 | 43 | 38 | 323 | 8 |
| Westchester Wyoming | 2,421 332 | 4,415 | 487 | 341 | 161 | 2,627 74 | 799 |
| Yates | 50 | 279 162 | 63 25 | 20 13 | 118 12 | 110 | 4 2 |

NEW YORK STATE OFFICE OF TEMPORARY AND DISABILITY ASSISTANCE

Application Withdrawals and Denials Family Assistance Program July 2002 - June 2003

| | Withdrawals Denials | | | | | | |
|-----------------------|---------------------|--------------|------------|-----------|------------|------------|-----------|
| | | | | | Compliand | e Issues | |
| Local District | Total | Total | Financial | Residence | Employment | Other | Other |
| New York State | 25,325 | 59,310 | 10,216 | 1,300 | 4,431 | 28,691 | 14,672 |
| New York City | 11,306 | 19,199 | 1,895 | 50 | 244 | 5,333 | 11,677 |
| Rest of State | 14,019 | 40,111 | 8,321 | 1,250 | 4,187 | 23,358 | 2,995 |
| Albany | 728 | 720 | 118 | 67 | 37 | 474 | 24 |
| Allegany | 62 | 152 | 42 | 7 | 4 | 91 | 8 |
| Broome Cattaraugus | 408 149 | 1,498 334 | 316 135 | 53 9 | 4 8 | 894 168 | 231 14 |
| Cayuga | 97 | 233 | 54 | 4 | 80 | 93 | 2 |
| Chautauqua | 180 | 341 | 64 | 19 | 27 | 186 | 45 |
| Chemung | 169 | 418 | 163 | 14 | 4 | 235 | 2 |
| Chenango | 71 | 163 | 17 | 8 | 76 | 60 | 2 |
| Clinton Columbia | 79 42 | 184 341 | 23 53 | 6 7 | 6 76 | 109 133 | 40 72 |
| Cortland | 93 | 148 | 15 | 9 | 19 | 78 | 27 |
| Delaware | 73 | 186 | 33 | 2 | 22 | 127 | 2 |
| Dutchess | 335 | 1,338 | 502 | 108 | 47 | 541 | 140 |
| Erie | 728 | 2,179 | 203 | 21 | 388 | 1,565 | 2 |
| Essex | 33 | 131 | 34 | 6 | 1 | 87 | 3 |
| Franklin | 56 | 132 | 13 | 3 | 48 | 57 | 11 |
| Fulton | 94 | 296 | 44 | 19 | 10 | 221 | 2 |
| Genesee | 152 | 147 | 26 | 3 | 45 | 69 | 4 |
| Greene Hamilton | 42 0 | 65 | 12 | 5 | 5 | 42 | 1 |
| Herkimer | 98 | 3 280 | 1 38 | 1 20 | 79 | 1 140 | 0 |
| Jefferson | 154 | 874 | 149 | 16 | 58 | 291 | 360 |
| Lewis | 54 | 75 | 21 | 1 | 13 | 34 | 6 |
| Livingston | 129 | 230 | 50 | 19 | 9 | 133 | 19 |
| Madison | 12 | 46 | 8 | 7 | 6 | 25 | 0 |
| Monroe | 1,198 | 11,480 | 2,570 | 83 | 1,335 | 6,345 | 1,147 |
| Montgomery | 168 | 255 | 30 | 21 | 58 | 116 | 30 |
| Nassau | 716 | 1,280 | 282 | 52 | 132 | 749 | 65 |
| Niagara | 274 | 1,063 | 163 | 25 | 3 | 869 | 3 |
| Oneida | 344 | 1,321 | 361 | 29 | 9 | 916 | 6 |
| Onondaga | 823 | 2,936 | 340 | 68 | 464 | 1,980 | 84 |
| Ontario | 117 | 227 | 37 | 20 | 6 | 163 | 1 |
| Orange Orleans | 383 119 | 1,020 170 | 345 18 | 43 4 | 19 37 | 540 111 | 73 0 |
| Oswego | 102 | 229 | 17 | 7 | 49 | 129 | 27 |
| Otsego | 49 | 203 | 25 | 5 | 20 | 153 | 0 |
| Putnam | 107 | 35 | 2 | 2 | 6 | 24 | 1 |
| Rensselaer | 339 | 622 | 225 | 30 | 0 | 355 | 12 |
| Rockland | 100 | 242 | 41 | 15 | 5 | 107 | 74 |
| St.Lawrence | 385 | 428 | 121 | 15 | 0 | 287 | 5 |
| Saratoga | 223 | 249 | 12 | 5 | 4 | 222 | 6 |
| Schenectady | 287 | 546 | 60 | 53 | 193 | 232 | 8 |
| Schoharie | 64 | 46 | 11 | 3 | 20 | 9 | 3 |
| Schuyler Seneca | 29 84 | 67 | 21 | 2 | 8 | 35 | 1 |
| Steuben | 218 | 159 585 | 36 190 | 9 18 | 8 109 | 105 264 | 1 4 |
| Suffolk | 1,227 | 2,688 | 721 | 97 | 99 | 1,636 | 135 |
| Sullivan | 209 | 276 | 29 | 20 | 100 | 110 | 17 |
| Tioga | 48 | 183 | 29 | 8 | 63 | 81 | 2 |
| Tompkins Ulster | 66 658 | 222 539 | 57 71 | 10 26 | 38 | 110 256 | 7 184 |
| Warren | 49 | 539 198 | 71 46 | 26 6 | 2 9 | 132 | 184 |
| Washington | 202 | 406 | 43 | 21 | 118 | 216 | 8 |
| Wayne | 91 | 226 | 58 | 11 | 14 | 142 | 1 |
| Westchester | 1,121 | 1,521 | 202 | 99 | 134 | 1,021 | 65 |
| Wyoming Yates | 149 32 | 89 86 | 14 10 | 4 5 | 46 7 | 25 64 | 0 |

NEW YORK STATE OFFICE OF TEMPORARY AND DISABILITY ASSISTANCE

Application Withdrawals and Denials Safety Net Assistance Programs July 2002 - June 2003

| | Withdrawals | | | Der | nials | | |
|-----------------------|-------------|---------------|-------------|-----------|-------------|---------------|-------------|
| | | | | | Compliano | e Issues | |
| Local District | Total | Total | Financial | Residence | Employment | Other | Other |
| New York State | 31,934 | 103,993 | 10,585 | 2,897 | 5,111 | 43,680 | 41,720 |
| New York City | 14,010 | 43,691 | 1,707 | 53 | 941 | 10,686 | 30,304 |
| Rest of State | 17,924 | 60,302 | 8,878 | 2,844 | 4,170 | 32,994 | 11,416 |
| Albany | 1,155 | 2,205 | 220 | 199 | 131 | 952 | 703 |
| Allegany Broome | 56 193 | 244 2,013 | 59 619 | 11 103 | 24 24 | 125 1,000 | 25 267 |
| Cattaraugus | 93 | 462 | 140 | 27 | 10 | 162 | 123 |
| Cayuga | 104 | 200 | 41 | 5 | 51 | 101 | 2 |
| Chautauqua Chemung | 152 139 | 632 524 | 105 148 | 25 28 | 33 11 | 384 333 | 85 4 |
| Chenango | 50 | 142 | 18 | 7 | 62 | 53 | 2 |
| Clinton | 88 | 281 | 30 | 9 | 4 | 169 | 69 |
| Columbia | 30 | 390 | 98 | 27 | 82 | 140 | 43 |
| Cortland Delaware | 116 91 | 215 196 | 41 25 | 15 7 | 19 23 | 96 99 | 44 42 |
| Dutchess | 358 | 1,803 | 614 | 215 | 47 | 735 | 192 |
| Erie | 680 | 2,472 | 127 | 99 | 389 | 1,848 | 9 |
| Essex | 19 | 185 | 53 | 12 | 2 | 108 | 10 |
| Franklin | 58 | 154 | 23 | 17 | 53 | 45 | 16 |
| Fulton | 76 | 407 | 84 | 17 | 25 | 218 | 63 |
| Genesee | 221 | 233 | 41 | 4 | 51 | 118 | 19 |
| Greene Hamilton | 47 | 43 5 | 6 1 | 2 1 | 7 | 28 | 0 |
| Herkimer | 74 | 284 | 39 | 13 | 64 | 122 | 46 |
| Jefferson | 168 | 1,077 | 211 | 34 | 87 | 399 | 346 |
| Lewis | 48 | 92 | 26 | 5 | 8 | 41 | 12 |
| Livingston | 100 | 294 | 49 | 17 | 6 | 156 | 66 |
| Madison | 10 | 63 | 11 | 11 | 4 | 36 | 1 |
| Monroe Montgomery | 1,855 85 | 20,017 247 | 2,015 31 | 240 16 | 1,111 37 | 11,745 143 | 4,906 20 |
| Nassau | 907 | 1,953 | 337 | 51 | 101 | 924 | 540 |
| Niagara | 327 | 1,289 | 136 | 44 | 58 | 983 | 68 |
| Oneida | 448 | 1,994 | 399 | 63 | 248 | 1,085 | 199 |
| Onondaga | 2,366 | 4,019 | 321 | 48 | 507 | 2,434 | 709 |
| Ontario | 178 | 477 | 67 | 102 | 9 | 266 | 33 |
| Orange | 262 | 752 | 242 | 81 | 8 | 380 | 41 |
| Orleans | 81 | 105 | 17 | 8 | 11 | 58 | 11 |
| Oswego Otsego | 64 37 | 189 243 | 27 30 | 14 10 | 30 20 | 97 167 | 21 16 |
| Putnam | 133 | 101 | 14 | 3 | 10 | 50 | 24 |
| Rensselaer | 368 | 1,546 | 499 | 87 | 22 | 735 | 203 |
| Rockland | 163 | 505 | 43 | 29 | 40 | 184 | 209 |
| St.Lawrence | 348 | 387 | 85 | 26 | 1 | 271 | 4 |
| Saratoga | 362 | 420 | 45 | 17 | 6 | 264 | 88 |
| Schenectady | 465 | 913 | 128 | 106 | 120 | 353 | 206 |
| Schoharie | 31 | 81 | 26 | 6 | 19 | 22 | 8 |
| Schuyler Seneca | 22 124 | 73 141 | 11 28 | 2 19 | 12 6 | 45 85 | 3 |
| Steuben | 136 | 739 | 174 | 62 | 117 | 358 | 28 |
| Suffolk | 2,284 | 4,135 | 666 | 401 | 125 | 2,034 | 909 |
| Sullivan Tioga | 401 29 | 204 | 24 | 24 16 | 37 | 106 | 13 |
| Tompkins | 152 | 171 475 | 25 75 | 16 58 | 44 45 | 83 225 | 3 72 |
| Ulster | 480 | 564 | 84 | 85 | 1 | 274 | 120 |
| Warren | 36 | 157 | 32 | 4 | 4 | 111 | 6 |
| Washington Wayne | 88 64 | 318 311 | 52 67 | 14 32 | 76 24 | 159 181 | 17 7 |
| Westchester | 1,300 | 2,894 | 285 | 32 242 | 27 | 1,606 | 734 |
| Wyoming | 183 | 190 | 49 | 16 | 72 | 49 | 4 |
| Yates | 18 | 76 | 15 | 8 | 5 | 46 | 2 |

NEW YORK STATE OFFICE OF TEMPORARY AND DISABILITY ASSISTANCE

Case Closings

Temporary Assistance Programs

July 2002 - June 2003

| | Total | Client | Financial | Residence | Complian | ce Issues | |
|--|---|---|---|---|---|--|---|
| Local District | Closings | Request | Issues | Issues | Employment | Other | Other |
| New York State New York City Rest of State | 319,057 208,686 110,371 | 20,826 11,499 9,327 | 62,568 35,470 27,098 | 22,605 6,883 15,722 | 36,905 28,965 7,940 | 139,504 94,915 44,589 | 36,649 30,954 5,695 |
| Albany Allegany Broome Cattaraugus Cayuga Chautauqua Chemung Chenango Clinton Columbia Cortland Delaware Dutchess Erie | 5,034 509 2,701 761 416 2,693 1,732 364 882 468 507 209 1,532 12,567 | 295 47 235 134 45 254 148 71 128 54 56 28 96 1,985 | 1,240 167 899 283 182 919 441 90 322 170 212 49 470 3,435 | 1,163 101 513 117 79 454 266 43 128 67 99 38 208 1,597 | 203 33 122 39 24 218 123 28 36 6 32 7 51 1,058 | 1,758 137 816 150 75 702 701 103 222 146 86 77 496 4,291 | 375 24 116 38 11 146 53 29 46 25 22 10 211 201 |
| Essex Franklin Fulton Genesee Greene Hamilton Herkimer Jefferson Lewis Livingston Madison Monroe Montgomery Nassau | 254 565 607 421 668 27 446 1,184 141 1,116 159 11,292 384 5,708 | 24 72 63 40 70 3 55 222 24 123 19 493 37 310 | 78 127 204 133 247 12 120 321 37 296 44 2,397 134 1,223 | 39 61 48 60 86 9 52 122 17 135 32 1,371 80 770 | 23 114 45 23 23 6 100 4 52 9 374 22 394 | 85 175 200 144 216 2 122 380 48 488 39 5,785 72 2,717 | 5 16 47 21 26 1 91 39 11 22 16 872 39 294 |
| Niagara Oneida Onondaga Ontario Orange Orleans Oswego Otsego Putnam Rensselaer Rockland St.Lawrence Saratoga Schenectady | 3,525 2,178 10,313 1,176 3,408 850 1,482 148 164 1,753 928 1,033 272 1,476 | 256 190 571 104 296 87 168 25 18 102 52 130 72 70 | 889 693 2,159 315 786 274 304 35 62 560 219 351 51 354 | 274 338 1,047 258 512 110 127 11 30 233 175 131 42 244 | 284 118 1,176 47 155 65 95 6 8 26 60 33 5 | 1,707 787 4,752 400 1,554 290 710 64 34 712 362 354 78 646 | 115 52 608 52 105 24 78 7 12 120 60 34 24 60 |
| Schoharie Schuyler Seneca Steuben Suffolk Sullivan Tioga Tompkins Ulster Warren Washington Wayne Westchester Wyoming Yates | 210 191 161 1,122 9,849 790 413 1,007 1,880 708 515 704 10,410 198 160 | 21 28 22 124 688 89 51 59 160 66 60 90 542 47 8 | 55 36 65 303 1,575 226 95 250 428 289 150 200 1,970 70 82 | 36 40 34 202 1,261 130 86 100 349 116 53 110 1,864 23 | 23 12 3 85 1,105 81 20 81 19 37 48 51 1,011 9 | 51 62 27 391 4,746 220 150 452 782 180 186 244 4,357 33 25 | 24 13 10 17 474 44 11 65 142 20 18 9 666 16 8 |

NEW YORK STATE OFFICE OF TEMPORARY AND DISABILITY ASSISTANCE

Case Closings
Family Assistance Program
July 2002 - June 2003

| | Total | Ju Client | ly 2002 - June Financial | Residence | Complian | ice Issues | |
|--|---|--|---|---|---|--|--|
| Local District | Closings | Request | Issues | Issues | Employment | Other | Other |
| New York State New York City Rest of State | 115,738 67,258 48,480 | 11,946 6,374 5,572 | 23,584 10,870 12,714 | 9,581 2,817 6,764 | 4,924 2,922 2,002 | 53,274 33,998 19,276 | 12,429 10,277 2,152 |
| Albany Allegany Broome Cattaraugus Cayuga Chautauqua Chemung Chenango Clinton Columbia Cortland Delaware Dutchess Erie | 2,150 303 1,309 400 248 1,329 961 219 429 266 250 124 703 4,915 | 188 33 155 89 32 177 110 54 79 41 39 19 63 685 | 647 88 391 145 99 489 221 44 153 87 105 18 191 1,672 | 483 72 292 56 58 249 126 28 55 43 57 24 95 662 | 20 11 21 10 6 52 30 9 10 0 3 4 15 289 | 669 87 422 85 47 314 463 75 117 86 41 55 245 | 143 12 28 15 6 48 11 9 15 9 5 4 94 50 |
| Essex Franklin Fulton Genesee Greene Hamilton Herkimer Jefferson Lewis Livingston Madison Monroe Montgomery Nassau | 155 257 348 222 334 15 255 557 90 516 77 3,860 213 2,303 | 20 44 49 29 45 2 39 152 19 68 12 298 29 | 38 55 108 69 132 6 64 140 21 138 20 945 72 482 | 25 33 26 28 47 6 27 49 10 63 21 432 36 364 | 11 27 9 3 4 2 19 1 17 2 46 11 79 | 58 93 133 83 97 0 76 187 33 220 17 1,927 40 1,046 | 3 5 23 10 9 1 47 10 6 10 5 212 25 119 |
| Niagara Oneida Onondaga Ontario Orange Orleans Oswego Otsego Putnam Rensselaer Rockland St.Lawrence Saratoga Schenectady | 1,568 1,164 5,337 453 1,588 450 859 73 63 1,277 370 525 112 714 | 172 139 423 61 197 59 128 13 14 85 22 88 37 | 475 370 1,067 140 351 141 164 16 21 355 73 155 11 | 125 171 506 95 198 58 75 6 12 178 87 62 17 | 36 24 455 8 34 30 35 0 2 8 9 10 1 | 725 444 2,504 133 764 147 422 36 9 569 158 196 38 324 | 35 16 382 16 44 15 35 2 5 82 21 14 8 32 |
| Schoharie Schuyler Seneca Steuben Suffolk Sullivan Tioga Tompkins Ulster Warren Washington Wayne Westchester Wyoming Yates | 109 119 85 577 3,206 465 259 448 953 339 287 307 3,770 113 82 | 14 25 18 75 418 68 31 37 112 47 39 69 305 33 6 | 19 19 31 137 596 133 47 107 231 147 87 86 854 37 42 | 20 23 16 108 426 67 60 36 181 59 31 50 491 15 | 16 6 0 14 219 30 7 18 4 15 19 3 248 6 2 | 29 42 15 235 1,384 144 108 231 375 68 107 96 1,667 19 | 11 4 5 8 163 23 6 19 50 3 4 3 205 3 |

NEW YORK STATE OFFICE OF TEMPORARY AND DISABILITY ASSISTANCE

Case Closings

Safety Net Assistance Programs

July 2002 - June 2003

| - | Total | Client | ly 2002 - June Financial | Residence | Complian | ce Issues | |
|--|---|--|---|--|--|---|--|
| Local District | Closings | Request | Issues | Issues | Employment | Other | Other |
| New York State New York City Rest of State | 203,319 141,428 61,891 | 8,880 5,125 3,755 | 38,984 24,600 14,384 | 13,024 4,066 8,958 | 31,981 26,043 5,938 | 86,230 60,917 25,313 | 24,220 20,677 3,543 |
| Albany Allegany Broome Cattaraugus Cayuga Chautauqua Chemung Chenango Clinton Columbia Cortland Delaware Dutchess Erie Essex Franklin Fulton | 2,884 206 1,392 361 168 1,364 771 145 453 202 257 85 829 7,652 99 308 259 | 107 14 80 45 13 77 38 17 49 13 17 9 33 1,300 4 28 | 593 79 508 138 83 430 220 46 169 83 107 31 279 1,763 40 72 96 | 680 29 221 61 21 205 140 15 73 24 42 14 113 935 | 183 22 101 29 18 166 93 19 26 6 29 3 36 769 12 87 36 | 1,089 50 394 65 28 388 238 28 105 60 45 22 251 2,734 27 82 67 | 232 12 88 23 5 98 42 20 31 16 17 6 117 151 |
| Genesee Greene Hamilton Herkimer Jefferson Lewis Livingston Madison Monroe Montgomery Nassau | 199 334 12 191 627 51 600 82 7,432 171 3,405 | 11 25 1 16 70 5 55 7 195 8 97 | 64 115 6 56 181 16 158 24 1,452 62 741 | 32 39 3 25 73 7 72 11 939 44 406 | 20 19 4 81 3 35 7 328 11 315 | 61 119 2 46 193 15 268 22 3,858 32 1,671 | 11 17 0 44 29 5 12 11 660 14 175 |
| Niagara Oneida Onondaga Ontario Orange Orleans Oswego Otsego Putnam Rensselaer Rockland St.Lawrence Saratoga Schenectady | 1,957 1,014 4,976 723 1,820 400 623 75 101 476 558 506 160 762 | 84 51 148 43 99 28 40 12 4 17 30 42 35 16 | 414 323 1,092 175 435 133 140 19 41 205 146 196 40 | 149 167 541 163 314 52 52 5 18 55 88 69 25 134 | 248 94 721 39 121 35 60 6 18 51 23 4 70 | 982 343 2,248 267 790 143 288 28 25 143 204 158 40 322 | 80 36 226 36 61 9 43 5 7 38 39 18 16 28 |
| Schoharie Schuyler Seneca Steuben Suffolk Sullivan Tioga Tompkins Ulster Warren Washington Wayne Westchester Wyoming Yates | 101 72 76 545 6,643 325 154 561 927 369 228 397 6,640 85 78 | 7 3 4 49 270 21 20 22 48 19 21 21 237 14 2 | 36 17 34 166 979 93 48 143 197 142 63 114 1,116 33 40 | 16 17 18 94 835 63 26 64 168 57 22 60 1,373 8 | 7 6 3 71 886 51 13 63 15 22 29 48 763 3 4 | 22 20 12 156 3,362 76 42 221 407 112 79 148 2,690 14 11 | 13 9 5 9 311 21 5 48 92 17 14 6 461 13 4 |

NEW YORK STATE OFFICE OF TEMPORARY AND DISABILITY ASSISTANCE

Cases Transferred in Temporary Assistance Programs July 2002 - June 2003

| Cases Transfer | | Cases Transferred from Safety Net Assistance to Family Assistance | | | | |
|---------------------------|--------------------|---|-----------|--|--|--|
| Family Assistance to Sale | ety Net Assistance | | | | | |
| New York State | 23,271 | New York State | 5,847 | | | |
| New York City | 17,021 | New York City | 3,207 | | | |
| Rest of State | 6,250 | Rest of State | 2,640 | | | |
| Albany | 349 | Albany | 98 | | | |
| Allegany | 33 | Allegany | 6 | | | |
| Broome | 167 | Broome | 64 | | | |
| Cattaraugus | 49 | Cattaraugus | 24 | | | |
| Cayuga | 27 | Cayuga | 20 | | | |
| Chautauqua Chemung | 211 62 | Chautauqua Chemung | 87 27 | | | |
| Chenango | 12 | Chenango | 7 | | | |
| Clinton | 34 | Clinton | 20 | | | |
| Columbia | 23 | Columbia | 5 | | | |
| Cortland | 33 | Cortland | 15 | | | |
| Delaware | 4 | Delaware | 1 | | | |
| Dutchess | 51 | Dutchess | 22 | | | |
| Erie | 920 | Erie | 290 | | | |
| Essex | 9 | Essex | 5 | | | |
| Franklin | 20 | Franklin | 11 | | | |
| Fulton | 15 | Fulton | 7 | | | |
| Genesee | 21 | Genesee | 14 | | | |
| Greene | 38 | Greene | 19 | | | |
| Hamilton | 2 | Hamilton | 2 | | | |
| Herkimer | 17 | Herkimer | 7 | | | |
| Jefferson | 65 | Jefferson | 24 | | | |
| Lewis | 4 | Lewis | 4 | | | |
| Livingston | 41 | Livingston | 30 | | | |
| Madison | 4 | Madison | 4 | | | |
| Monroe Montgomory | 965 19 | Montgomory | 461 9 | | | |
| Montgomery Nassau | 239 | Montgomery Nassau | 66 | | | |
| | | | | | | |
| Niagara | 180 | Niagara | 80 | | | |
| Oneida | 130 | Oneida | 72 | | | |
| Onondaga Ontario | 386 41 | Onondaga Ontario | 132 22 | | | |
| Orange | 124 | Orange | 75 | | | |
| Orleans | 37 | Orleans | 13 | | | |
| Oswego | 67 | Oswego | 23 | | | |
| Otsego | 4 | Otsego | 3 | | | |
| Putnam | 4 | Putnam | 2 | | | |
| Rensselaer | 65 | Rensselaer | 33 | | | |
| Rockland | 57 | Rockland | 27 | | | |
| St.Lawrence | 72 | St.Lawrence | 30 | | | |
| Saratoga | 4 | Saratoga | 5 | | | |
| Schenectady | 71 | Schenectady | 29 | | | |
| Schoharie | 2 | Schoharie | 0 | | | |
| Schuyler | 7 | Schuyler | 2 | | | |
| Seneca | 12 | Seneca | 6 | | | |
| Steuben | 52 | Steuben | 23 | | | |
| Suffolk | 444 | Suffolk | 210 | | | |
| Sullivan | 32 | Sullivan | 21 | | | |
| Tioga | 17 | Tioga Tompking | 11 | | | |
| Tompkins Ulster | 44 98 | Tompkins Ulster | 33 47 | | | |
| Warren | 15 | Warren | 7 | | | |
| Washington | 6 | Washington | 5 | | | |
| Wayne | 14 | Wayne | 8 | | | |
| Westchester | 823 | Westchester | 366 | | | |
| Wyoming | 6 | Wyoming | 3 | | | |
| Yates | 2 | Yates | 3 | | | |

NEW YORK STATE DEPARTMENT OF LABOR

TANF

| | Annual Averages | Approximate Standard | | imate 95% nce Limits |
|---|-------------------------|-------------------------|--------|-------------------------|
| | (10/01 - 9/02) | Error | Lower | Upper |
| C. Data Related to Work Activities | | | | |
| Subsidized or Otherwise Sponsored | | | | |
| No. of Recipients Participating in Work Activities \1 | 14,900 | ± 900 | 13,100 | 16,700 |
| No. of Recipients Receiving an Exemption from Participating in Work Activities or Disregarded from the Participation Rate | 34,900 | ± 1,200 | 32,500 | 37,300 |
| Exempt | 22,800 | ± 1,100 | 20,600 | 25,000 |
| Disabled ∖ <u>2</u> | 20,800 | ± 1,100 | 18,600 | 23,000 |
| Other \3 | 2,000 | ± 300 | 1,400 | 2,600 |
| Disregarded | 12,100 | ± 900 | 10,300 | 13,900 |
| Child Less Than 1 Year \4 | 6,200 | ± 600 | 5,000 | 7,400 |
| Sanctioned \ <u>5</u> | 5,900 | ± 600 | 4,700 | 7,100 |
| 5. Type of Work Activities \6_ | | | | |
| Subsidized Private Sector Employment | 100 | * | * | * |
| Subsidized Public Sector Employment | 100 | * | * | * |
| Work Experience | 4,900 | ± 600 | 3,700 | 6,100 |
| On the Job Training | 100 | * | * | * |
| Job Search/Job Readiness Training | 2,200 | ± 400 | 1,400 | 3,000 |
| Community Service Program | 8,100 | ± 700 | 6,700 | 9,500 |
| Child Care Provider | 0 | * | * | * |
| 6. Hours of Work per Week \7 | 29.2 | ± 0.4 | 28.4 | 30.0 |
| * Due to the small sample size, the standard error | and confidence limits w | ere not computed. | | |

General Comments:

The figures presented on these tables are based on Federal Fiscal Year 2002 data from the TANF quarterly reports submitted by New York State. These data exclude TANF cases that transitioned into SSP-MOE after Dec. 2001 due to reaching the Federal time limit. Data for SSP-MOE cases are presented in a separate table. Participation rates, characteristics and financial circumstances from these submittals have been released by the U.S. Department of Health and Human Services/Administration for Children and Families (HHS/ACF).

The data published in this report reflect all individuals engaged in work activities, regardless of the number of hours in these activities, rather than cases meeting the more restrictive participation criteria, as published by the HHS/ACF. Sample results for each month were inflated to reflect the universe of TANF cases as reported in Section 3 of the TANF quarterly report. For the count of each individual activity/transaction/characteristic appearing in this report, we followed the Federal methodology that averages monthly data to obtain fiscal year figures.

See Footnotes

NEW YORK STATE DEPARTMENT OF LABOR

TANF

Data Related to Work Activities Subsidized or Otherwise Sponsored

Footnotes:

- Average monthly number of TANF participants in subsidized work activities (subsidized private and public employment, and on-the-job training), work experience, job search/job readiness training, community service program, or providing child care services to an individual who is participating in a community service program. Recipients may be participating in more than one work activity. Subsidized work activities are not the only activities that count toward federal participation rate requirements. Additional activities can be found in Sections 149.2.d and 149.2.e.
- Average monthly number of disabled individuals who are exempt from participating in work activities. Under Section 332-b of the Social Services Law, disabled individuals who are determined to be unable to engage in work activities are exempt in New York from participating in work activities. Despite this exemption, the TANF family is included in the calculation of the participation rate.
- Average monthly number of individuals exempt from participating in work activities for other reasons. These data reflect recipients who are exempt from participating in work activities due to age, caring for a disabled family member in the home, being a victim of domestic violence, and VESID involvement. Despite this exemption, the TANF family is included in the calculation of the participation rate.
- 4 Average number of one-parent cases that have a child less than 1 year old who are disregarded from the participation rate calculation. Single custodial parents, or caretakers with a child under 12 months of age, who have not been required to participate are disregarded from the rate. The TANF family is thus excluded from the calculation of the participation rate. This disregard is limited to 12 months total during the 60 months lifetime limit.
- \5 Average monthly number of sanctioned individuals who are disregarded from the participation rate calculation. These data reflect recipients that are required to participate, but have been sanctioned for not participating. The cases in which these individuals are included are disregarded from the participation rate calculation as a result of being sanctioned during the reporting month, unless the case meets the required participation rate hours. These cases may be excluded from the calculation of the participation rate for up to 3 months during each federal fiscal year.
- \6 Average monthly number of TANF participants in subsidized/sponsored work activities by activity.
- \7 Average number of hours of participation per week per TANF participant in subsidized/sponsored work activities.
 - * **Note:** The **standard error**, or standard deviation, of a sample estimate indicates how close the sample estimate comes to the corresponding unknown measurement for the entire population. The standard error of a sample estimate gives us the precision, that is, the range in which the true population value most likely falls. The true population value is expected to lie between these limits. The confidence levels give us the likelihood or probability that it will fall within that range, that is, the assurance that the true value would fall in this range. A 95% confidence level tells us that if we pick 100 similar samples from the population, the sample estimate would fall within approximately plus or minus 2 standard errors of the true value in 95 of those samples. (These are referred to as the upper and lower confidence limits.)

For example, the annual average of the number of TANF recipients found to be exempt due to a disability is 20,800 with an approximate standard error of 1,100. The approximate lower confidence limit is 20,800 -(2)(1,100) = 18,600, and the corresponding upper confidence limit is 20,800+(2)(1,100)=23,000. While it is not likely that the true population value is exactly 20,800 (the value based on the sample), we are 95% confident that the true population value is between 18,600 and 23,000.

The standard errors of the number of participants possessing a given characteristic, e.g. engaged in a certain type of work activity, were obtained by calculating the standard error of the proportion of those individuals in the sample. The proportions were then applied to the total population of the TANF cases. Therefore, the result is a measure of the number of participants with a given characteristic in the entire population.

NEW YORK STATE DEPARTMENT OF LABOR

SSP-MOE

| | Annual Averages | | Approximate Standard | | imate 95% nce Limits |
|---|-----------------------|---------------|-------------------------|-------|-------------------------|
| | (12/01 - 9/02) | Erro | r | Lower | Upper |
| C. Data Related to Work Activities Subsidized or Otherwise Sponsored | | | | | |
| No. of Recipients Participating in Work Activities \1 | 3,300 | ± | 200 | 2,900 | 3,700 |
| No. of Recipients Receiving an Exemption from Participating in Work Activities or Disregarded from the Participation Rate | 8,100 | ± | 300 | 7,500 | 8,700 |
| Exempt | 5,000 | ± | 300 | 4,400 | 5,600 |
| Disabled ∖ <u>2</u> | 4,100 | ± | 300 | 3,500 | 4,700 |
| Other \ <u>3</u> | 1,000 | ± | 100 | 800 | 1,200 |
| Disregarded | 3,000 | ± | 200 | 2,600 | 3,400 |
| Child Less Than 1 Year \4 | 500 | ± | 100 | 300 | 700 |
| Sanctioned \ <u>5</u> | 2,600 | ± | 200 | 2,200 | 3,000 |
| 5. Type of Work Activities \6_ | | | | | |
| Subsidized Private Sector Employment | 0 | | * | * | * |
| Subsidized Public Sector Employment | 0 | | * | * | * |
| Work Experience | 1,800 | ± | 200 | 1,400 | 2,200 |
| On the Job Training | 0 | | * | * | * |
| Job Search/Job Readiness Training | 200 | | * | * | * |
| Community Service Program | 1,400 | ± | 100 | 1,200 | 1,600 |
| Child Care Provider | 0 | | * | * | * |
| 6. Hours of Work per Week \ <u>7</u> | 31.5 | ± | 0.4 | 30.7 | 32.3 |
| * Due to the small sample size, the standard error | and confidence limits | were not comp | uted. | | |

General Comments:

The figures presented on these tables are based on Federal Fiscal Year 2002 data from the SSP-MOE quarterly reports submitted by New York State. These are cases that transition out of TANF into the State's Safety Net program after Dec. 2001 due to reaching the Federal time limit. Participation rates, characteristics and financial circumstances from these submittals have been released by the U.S. Department of Health and Human Services/Administration for Children and Families (HHS/ACF).

The data published in this report reflect all individuals engaged in work activities, regardless of the number of hours in these activities, rather than cases meeting the more restrictive participation criteria, as published by the HHS/ACF. Sample results for each month were inflated to reflect the universe of SSP-MOE cases as reported in Section 3 of the SSP-MOE quarterly report. For the count of each individual activity/transaction/characteristic appearing in this report, we followed the Federal methodology that averages monthly data to obtain fiscal year figures.

See Footnotes

NEW YORK STATE DEPARTMENT OF LABOR

SSP-MOE

Data Related to Work Activities Subsidized or Otherwise Sponsored

Footnotes:

- \1 Average monthly number of SSP-MOE participants in subsidized work activities (subsidized private and public employment, and on-the-job training), work experience, job search/job readiness training, community service program, or providing child care services to an individual who is participating in a community service program. Recipients may be participating in more than one work activity. Subsidized work activities are not the only activities that count toward federal participation rate requirements. Additional activities can be found in Sections 149.2.d and 149.2.e.
- \2 Average monthly number of disabled individuals who are exempt from participating in work activities. Under Section 332-b of the Social Services Law, disabled individuals who are determined to be unable to engage in work activities are exempt in New York from participating in work activities. Despite this exemption, the SSP-MOE family is included in the calculation of the participation rate.
- Average monthly number of individuals exempt from participating in work activities for other reasons. These data reflect recipients who are exempt from participating in work activities due to age, caring for a disabled family member in the home, being a victim of domestic violence, and VESID involvement. Despite this exemption, the SSP-MOE family is included in the calculation of the participation rate.
- \4 Average number of one-parent cases that have a child less than 1 year old who are disregarded from the participation rate calculation. Single custodial parents, or caretakers with a child under 12 months of age, who have not been required to participate are disregarded from the rate. The SSP-MOE family is thus excluded from the calculation of the participation rate. This disregard is limited to 12 months total during the 60 months lifetime limit.
- \5 Average monthly number of sanctioned individuals who are disregarded from the participation rate calculation. These data reflect recipients that are required to participate, but have been sanctioned for not participating. The cases in which these individuals are included are disregarded from the participation rate calculation as a result of being sanctioned during the reporting month, unless the case meets the required participation rate hours. These cases may be excluded from the calculation of the participation rate for up to 3 months during each federal fiscal year.
- \6 Average monthly number of SSP-MOE participants in subsidized/sponsored work activities by activity.
- \(\gamma\) Average number of hours of participation per week per SSP-MOE participant in subsidized/sponsored work activities.
 - * Note: The standard error, or standard deviation, of a sample estimate indicates how close the sample estimate comes to the corresponding unknown measurement for the entire population. The standard error of a sample estimate gives us the precision, that is, the range in which the true population value most likely falls. The true population value is expected to lie between these limits. The confidence levels give us the likelihood or probability that it will fall within that range, that is, the assurance that the true value would fall in this range. A 95% confidence level tells us that if we pick 100 similar samples from the population, the sample estimate would fall within approximately plus or minus 2 standard errors of the true value in 95 of those samples. (These are referred to as the upper and lower confidence limits.)

For example, the annual average of the number of SSP-MOE recipients found to be exempt due to a disability is 4,100 with an approximate standard error of 300. The approximate lower confidence limit is 4,100 -(2)(300) = 3,500, and the corresponding upper confidence limit is 4,100 +(2)(300) = 4,700. While it is not likely that the true population value is exactly 4,100 (the value based on the sample), we are 95% confident that the true population value is between 3,500 and 4,700.

The standard errors of the number of participants possessing a given characteristic, e.g. engaged in a certain type of work activity, were obtained by calculating the standard error of the proportion of those individuals in the sample. The proportions were then applied to the total population of the SSP-MOE cases. Therefore, the result is a measure of the number of participants with a given characteristic in the entire population.

2003 STATISTICAL REPORT ON THE OPERATIONS OF NYS TEMPORARY ASSISTANCE PROGRAMS NEW YORK STATE DEPARTMENT OF LABOR

C. Expenditures in Support of Work Activities

Work Activities

| | FEDERAL | <u>STATE</u> | LOCAL | TOTAL |
|--|----------------------|------------------|---------------|-------------|
| Family Assistance (TANF - 265 Fund) | \$ 244,563,319 \$ | 44,309,678 \$ | 31,674,512 \$ | 320,547,509 |
| Safety Net | 0 | 9,791,527 | 8,559,662 | 18,351,189 |
| FSET (Food Stamp - 261 Fund) | 68,343,952 | 13,503,384 | 20,477,994 | 102,325,330 |
| Welfare to Work Block Grant | 34,922,186 | <u>7,961,966</u> | 8,632,894 | 51,517,046 |
| TOTAL | \$ 347,829,457 \$ | 75,566,555 \$ | 69,345,062 \$ | 492,741,074 |

All of the activities supported by the expenditures shown in the chart above are designed to emphasize work and work preparation activities including basic education and post-secondary education.

The above expenditures cannot be distributed by county as several of the welfare employment programs are administered by providers who serve a multi-county geographic area.

NEW YORK STATE DEPARTMENT OF LABOR

TANF

| | Annual Averages | Approximate Standard | | ximate 95% ence Limits |
|---|--------------------|-------------------------|--------|---------------------------|
| | (10/01 - 9/02) | Error | Lower | Upper |
| D. Data related to Unsubsidized Work Activities | | | | |
| 1. No. of Recipients Hired \8 | 27,900 | ± 1,100 | 25,700 | 30,100 |

(Also see General Comments in the work activities table Section 149.2.c.)

\8 Average monthly number of TANF participants in unsubsidized employment. These data reflect active recipients with budgeted earned income or who entered employment in the previous three months. Unsubsidized employment is not the only activity that counts toward federal participation rate requirements. Additional activities can be found in Sections 149.2.c and 149.2.e.

* **Note:** The **standard error**, or standard deviation, of a sample estimate indicates how close the sample estimate comes to the corresponding unknown measurement for the entire population. The standard error of a sample estimate gives us the precision, that is, the range in which the true population value most likely falls. The true population value is expected to lie between these limits. The confidence levels give us the likelihood or probability that it will fall within that range, that is, the assurance that the true value would fall in this range. A 95% confidence level tells us that if we pick 100 similar samples from the population, the sample estimate would fall within approximately plus or minus 2 standard errors of the true value in 95 of those samples. (These are referred to as the upper and lower confidence limits.)

For example, the annual average of the number of TANF recipients found to be exempt due to a disability is 20,800 with an approximate standard error of 1,100. The approximate lower confidence limit is 20,800 -(2)(1,100) = 18,600, and the corresponding upper confidence limit is 20,800+(2)(1,100) = 23,000. While it is not likely that the true population value is exactly 20,800 (the value based on the sample), we are 95% confident that the true population value is between 18,600 and 23,000.

The standard errors of the number of participants possessing a given characteristic, e.g. engaged in a certain type of work activity, were obtained by calculating the standard error of the proportion of those individuals in the sample. The proportions were then applied to the total population of TANF cases. Therefore, the result is a measure of the number of participants with a given characteristic in the entire population.

NEW YORK STATE DEPARTMENT OF LABOR

SSP-MOE

| | Annual Averages | Approximate Standard | | eximate 95% lence Limits |
|---|--------------------|-------------------------|--------|-----------------------------|
| | (12/01 - 9/02) | | Lower | Upper |
| D. Data related to Unsubsidized Work Activities | | | | |
| 1. No. of Recipients Hired \8 | 13,800 | ± 400 | 13,000 | 14,600 |

(Also see **General Comments** in the work activities table Section 149.2.c.)

\8 Average monthly number of SSP-MOE participants in unsubsidized employment. These data reflect active recipients with budgeted earned income or who entered employment in the previous three months. Unsubsidized employment is not the only activity that counts toward federal participation rate requirements. Additional activities can be found in Sections 149.2.c and 149.2.e.

* **Note:** The **standard error**, or standard deviation, of a sample estimate indicates how close the sample estimate comes to the corresponding unknown measurement for the entire population. The standard error of a sample estimate gives us the precision, that is, the range in which the true population value most likely falls. The true population value is expected to lie between these limits. The confidence levels give us the likelihood or probability that it will fall within that range, that is, the assurance that the true value would fall in this range. A 95% confidence level tells us that if we pick 100 similar samples from the population, the sample estimate would fall within approximately plus or minus 2 standard errors of the true value in 95 of those samples. (These are referred to as the upper and lower confidence limits.)

For example, the annual average of the number of SSP-MOE recipients found to be exempt due to a disability is 4,100 with an approximate standard error of 300. The approximate lower confidence limit is 4,100 - (2)(300) = 3,500, and the corresponding upper confidence limit is 4,100 + (2)(300) = 4,700. While it is not likely that the true population value is exactly 4,100 (the value based on the sample), we are 95% confident that the true population value is between 3,500 and 4,700.

The standard errors of the number of participants possessing a given characteristic, e.g. engaged in a certain type of work activity, were obtained by calculating the standard error of the proportion of those individuals in the sample. The proportions were then applied to the total population of SSP-MOE cases. Therefore, the result is a measure of the number of participants with a given characteristic in the entire population.

NEW YORK STATE DEPARTMENT OF LABOR

TANF

| | | Annual Averages | Approximate Standard | Approxim Confidence | |
|---------------------------------------|--|--------------------|-------------------------|------------------------|-------|
| | | (10/01 - 9/02) | Error | Lower | Upper |
| E. Data related to Training and Ed | o Recipient ucation Activities | | | | |
| • | ents in Training or Educational Type of Activity \ <u>9</u> | 3,600 | ± 500 | 2,600 | 4,600 |
| Vo | cational Education | 2,800 | ± 400 | 2,000 | 3,600 |
| Jo | b Skills Training | 200 | ± 100 | 0 | 400 |
| Ec | lucation Employment Related | 200 | ± 100 | 0 | 400 |
| So | hool Attendance | 500 | ± 200 | 100 | 900 |
| Length of and Educational A | Duration of Training or activities | | | | |
| Hours per W | eek \ <u>10</u> | 27.1 | ± 0.5 | 26.1 | 28.1 |

(Also see General Comments in the work activities table Section 149.2.c.)

\(\textit{9}\) Average monthly number of TANF participants in education and training activities - total and by activity (vocational education, job skills training directly related to employment, education directly related to employment for individuals with no high school diploma or certificate of high school equivalency, or satisfactory school attendance for individuals with no high school diploma or certificate of high school equivalency). Training and educational activities are not the only activities that count toward federal participation rate requirements. Additional activities can be found in Sections 149.2.c. and 149.2.d.

\10 Average number of hours of participation per week per TANF participant in education and training activities.

* Note: The standard error, or standard deviation, of a sample estimate indicates how close the sample estimate comes to the corresponding unknown measurement for the entire population. The standard error of a sample estimate gives us the precision, that is, the range in which the true population value most likely falls. The true population value is expected to lie between these limits. The confidence levels give us the likelihood or probability that it will fall within that range, that is, the assurance that the true value would fall in this range. A 95% confidence level tells us that if we pick 100 similar samples from the population, the sample estimate would fall within approximately plus or minus 2 standard errors of the true value in 95 of those samples. (These are referred to as the upper and lower confidence limits.)

For example, the annual average of the number of TANF recipients found to be exempt due to a disability is 20,800 with an approximate standard error of 1,100. The approximate lower confidence limit is 20,800 -(2)(1,100) = 18,600, and the corresponding upper confidence limit is 20,800+(2)(1,100)=23,000. While it is not likely that the true population value is exactly 20,800 (the value based on the sample), we are 95% confident that the true population value is between 18,600 and 23,000.

The standard errors of the number of participants possessing a given characteristic, e.g. engaged in a certain type of work activity, were obtained by calculating the standard error of the proportion of those individuals in the sample. The proportions were then applied to the total population of TANF cases. Therefore, the result is a measure of the number of participants with a given characteristic in the entire population.

NEW YORK STATE DEPARTMENT OF LABOR

SSP-MOE

| | Annual Averages | | oximate ndard | Approxim Confidenc | |
|--|--------------------------|-----------|------------------|-----------------------|-------|
| | (12/01 - 9/02) | E | rror | Lower | Upper |
| E. Data related to Recipient Training and Education Activities | | | | | |
| No. of Recipients in Training or Educational Activities by Type of Activity \9 | 1,800 | ± | 200 | 1,400 | 2,200 |
| Vocational Education | 1,800 | ± | 200 | 1,400 | 2,200 |
| Job Skills Training | 100 | | * | * | * |
| Education Employment Related | 0 | | * | * | * |
| School Attendance | 0 | | * | * | * |
| Length of and Duration of Training or Educational Activities | | | | | |
| Hours per Week \ <u>10</u> | 27.2 | ± | 0.3 | 26.6 | 27.8 |
| * Due to the small sample size, the standard error and c | onfidence limits were no | ot comput | ed. | | • |

(Also see General Comments in the work activities table Section 149.2.c.)

\9 Average monthly number of SSP-MOE participants in education and training activities - total and by activity (vocational education, job skills training directly related to employment, education directly related to employment for individuals with no high school diploma or certificate of high school equivalency, or satisfactory school attendance for individuals with no high school diploma or certificate of high school equivalency). Training and educational activities are not the only activities that count toward federal participation rate requirements. Additional activities can be found in Sections 149.2.c and 149.2.d.

\10 Average number of hours of participation per week per SSP-MOE participant in education and training activities.

* Note: The standard error, or standard deviation, of a sample estimate indicates how close the sample estimate comes to the corresponding unknown measurement for the entire population. The standard error of a sample estimate gives us the precision, that is, the range in which the true population value most likely falls. The true population value is expected to lie between these limits. The confidence levels give us the likelihood or probability that it will fall within that range, that is, the assurance that the true value would fall in this range. A 95% confidence level tells us that if we pick 100 similar samples from the population, the sample estimate would fall within approximately plus or minus 2 standard errors of the true value in 95 of those samples. (These are referred to as the upper and lower confidence limits.)

For example, the annual average of the number of SSP-MOE recipients found to be exempt due to a disability is 4,100 with an approximate standard error of 300. The approximate lower confidence limit is 4,100 - (2)(300) = 3,500, and the corresponding upper confidence limit is 4,100 + (2)(300) = 4,700. While it is not likely that the true population value is exactly 4,100 (the value based on the sample), we are 95% confident that the true population value is between 3,500 and 4,700.

The standard errors of the number of participants possessing a given characteristic, e.g. engaged in a certain type of work activity, were obtained by calculating the standard error of the proportion of those individuals in the sample. The proportions were then applied to the total population of SSP-MOE cases. Therefore, the result is a measure of the number of participants with a given characteristic in the entire population.

2003 STATISTICAL REPORT ON THE OPERATIONS OF NYS TEMPORARY ASSISTANCE PROGRAMS NEW YORK STATE DEPARTMENT OF LABOR

E. Expenditures in Support of Training and Education Activities

All of the activities and associated expenditures for the welfare employment programs are designed to emphasize work and work preparation activities including basic education and post-secondary education. As such, please refer to Section 149.2.c "Expenditures in Support of Work Activities" for further information.

Total Temporary Assistance Sanctions September 2002

| | | S | September 2002 | | | |
|-------------------------------|-----------------|----------------------|----------------------|------------------------|-------------------------------------|--------------|
| Local District | Total | Employment | Child Cupped | Drug /Alaahal | Intentional Program Violation | Othor |
| Local District New York State | Total 23,090 | Employment 21,159 | Child Support 549 | Drug /Alcohol 1,014 | 210 | Other 158 |
| | · · | | | | | |
| New York City | 16,101 | 16,007 | 76 | 16 | 0 | 2 |
| Rest of State | 6,989 | 5,152 | 473 | 998 | 210 | 156 |
| Albany Allegany | 150 59 | 98 52 | 7 1 | 38 5 | 7 0 | 0 1 |
| Broome | 232 | 158 | 9 | 30 | 31 | 4 |
| Cattaraugus | 48 | 38 | 0 | 7 | 1 | 2 |
| Cayuga Chautauqua | 53 229 | 46 171 | 1 8 | 2 42 | 4 7 | 0 1 |
| Chemung | 194 | 183 | 2 | 6 | 3 | 0 |
| Chenango Clinton | 37 23 | 34 19 | 1 2 | 2 1 | 0 1 | 0 0 |
| Columbia | 33 | 25 | 5 | 2 | 0 | 1 |
| Cortland | 28 | 21 | 1 | 5 | 1 | 0 |
| Delaware Dutchess | 6 100 | 5 87 | 0 4 | 1 8 | 0 1 | 0 0 |
| Erie | 866 | 673 | 58 | 106 | 24 | 5 |
| Essex | 15 | 14 | 0 | 1 | 0 | 0 |
| Franklin | 27 | 25 | 0 | 0 | 1 | 1 |
| Fulton Genesee | 21 17 | 18 14 | 1 0 | 2 2 | 0 1 | 0 0 |
| Greene | 28 | 23 | 1 | 2 | 2 | 0 |
| Hamilton Herkimer | 1 15 | 1 14 | 0 | 0 1 | 0 | 0 0 |
| Jefferson | 105 | 87 | 1 | 12 | 3 | 2 |
| Lewis | 8 | 8 | 0 | 0 | 0 | 0 |
| Livingston Madison | 42 5 | 37 2 | 2 1 | 2 2 | 0 | 1 0 |
| Monroe | 1,402 | 832 | 70 | 439 | 39 | 22 |
| Montgomery | 29 | 29 | 0 | 0 15 | 0 | 0 |
| Nassau | 183 | 141 | 11 | | 2 | 14 |
| Niagara Oneida | 250 234 | 212 165 | 15 35 | 17 7 | 4 22 | 2 5 |
| Onondaga | 506 | 452 | 15 | 26 | 4 | 9 |
| Ontario Orange | 47 188 | 36 145 | 1 13 | 3 20 | 4 5 | 3 5 |
| Orleans | 26 | 25 | 0 | 1 | 0 | 0 |
| Oswego | 44 | 29 | 2 | 11 | 1 | 1 |
| Otsego Putnam | 2 6 | 2 4 | 0 | 0 | 0 0 | 0 1 |
| Rensselaer | 153 | 109 | 19 | 25 | 0 | 0 |
| Rockland St.Lawrence | 86 104 | 68 89 | 9 | 6 7 | 0 4 | 3 1 |
| Saratoga | 3 | 1 | 0 | 2 | 0 | 0 |
| Schenectady | 37 | 28 | 0 | 6 | 3 | 0 |
| Schoharie | 2 | 2 | 0 | 0 | 0 | 0 |
| Schuyler Seneca | 10 15 | 8 10 | 0 | 2 4 | 0 1 | 0 0 |
| Steuben | 61 | 54 | 1 | 1 | 2 | 3 |
| Suffolk | 705 36 | 576 | 29 | 29 | 19 | 52 |
| Sullivan Tioga | 36 | 27 29 | 6 2 | 2 2 | 1 0 | 0 1 |
| Tompkins | 49 | 33 | 5 | 7 | 0 | 4 |
| Ulster Warren | 62 15 | 36 12 | 5 2 | 16 0 | 1 1 | 4 0 |
| Washington | 18 | 11 | 1 | 4 | 2 | 0 |
| Wayne | 19 | 16 | 0 | 3 | 0 | 0 |
| Westchester Wyoming | 311 8 | 111 7 | 124 0 | 61 1 | 7 0 | 8 0 |
| Yates | 2 | 0 | 0 | 1 | 1 | 0 |

Total Temporary Assistance Sanctions December 2002

| | | | December 2002 | | | |
|-------------------------------|-----------------|----------------------|---------------|---------------|------------------------|--------------|
| | T | | 01.11.0 | | Intentional Program | 0.1 |
| Local District New York State | Total 21,653 | Employment 19,958 | Child Support | Drug /Alcohol | Violation 179 | Other 130 |
| | | 19,958 | 450 | 936 | | 130 |
| New York City | 14,868 | • | 61 | 16 920 | 0 179 | |
| Rest of State | 6,785 | 5,169 | 389 | | | 128 |
| Albany Allegany | 164 52 | 104 43 | 8 1 | 45 6 | 6 1 | 1 1 |
| Broome | 225 | 158 | 10 | 30 | 24 | 3 |
| Cattaraugus Cayuga | 48 58 | 41 48 | 0 1 | 5 3 | 0 6 | 2 0 |
| Chautauqua | 164 | 125 | 7 | 24 | 7 | 1 |
| Chemung Chenango | 200 31 | 190 28 | 1 1 | 7 2 | 2 0 | 0 0 |
| Clinton | 35 | 29 | 1 | 4 | 1 | 0 |
| Columbia | 37 | 32 | 1 | 4 | 0 | 0 |
| Cortland Delaware | 30 3 | 21 3 | 1 0 | 7 0 | 1 0 | 0 0 |
| Dutchess | 92 | 84 | 1 | 6 | 0 | 1 |
| Erie | 882 | 720 | 40 | 95 | 23 | 4 |
| Essex Franklin | 20 32 | 17 30 | 0 0 | 1 0 | 2 0 | 0 2 |
| Fulton | 10 | 7 | 1 | 2 | 0 | 0 |
| Genesee | 18 | 17 | 0 | 1 | 0 | 0 |
| Greene Hamilton | 19 0 | 13 0 | 2 0 | 2 0 | 2 0 | 0 0 |
| Herkimer | 17 | 14 | 0 | 3 | 0 | 0 |
| Jefferson Lewis | 99 5 | 85 5 | 0 | 10 0 | 3 0 | 1 0 |
| Livingston | 37 | 28 | 3 | 5 | 0 | 1 |
| Madison | 0 | 700 | 50 | 404 | 27 | 40 |
| Monroe Montgomery | 1,301 30 | 789 25 | 59 1 | 404 4 | 37 0 | 12 0 |
| Nassau | 185 | 134 | 11 | 20 | 5 | 15 |
| Niagara | 246 | 215 | 10 | 16 | 4 | 1 |
| Oneida Onondaga | 217 528 | 162 477 | 23 19 | 7 24 | 20 3 | 5 5 |
| Ontario | 52 | 42 | 1 | 4 | 3 | 2 |
| Orange Orleans | 172 31 | 141 30 | 7 0 | 17 1 | 1 0 | 6 0 |
| Oswego | 53 | 35 | 6 | 12 | 0 | 0 |
| Otsego | 6 | 6 | 0 | 0 | 0 | 0 |
| Putnam Rensselaer | 8 149 | 6 113 | 0 17 | 1 19 | 0 0 | 1 0 |
| Rockland | 95 | 70 | 5 | 14 | 0 | 6 |
| St.Lawrence Saratoga | 103 2 | 91 0 | 2 0 | 8 2 | 2 0 | 0 0 |
| Schenectady | 33 | 28 | ő | 4 | 1 | 0 |
| Schoharie | 1 | 1 | 0 | 0 | 0 | 0 |
| Schuyler | 14 | 13 | 0 | 1 | 0 | 0 |
| Seneca Steuben | 18 88 | 15 75 | 0 4 | 1 5 | 1 3 | 1 1 |
| Suffolk | 678 | 570 | 30 | 22 | 12 | 44 |
| Sullivan Tioga | 38 27 | 29 23 | 4 4 | 4 0 | 1 0 | 0 0 |
| Tompkins | 43 | 28 | 4 | 7 | 0 | 4 |
| Ulster | 54 | 37 | 5 | 9 | 1 | 2 |
| Warren Washington | 15 15 | 11 12 | 2 0 | 2 2 | 0 1 | 0 0 |
| Wayne | 17 | 14 | 1 | 2 | 0 | 0 |
| Westchester Wyoming | 279 9 | 128 7 | 94 1 | 45 1 | 6 0 | 6 0 |
| Yates | ő | 0 | 0 | Ö | 0 | 0 |

Total Temporary Assistance Sanctions March 2003

| | | | March 2003 | | | |
|-------------------------------|-----------------|----------------------|----------------------|------------------------|-------------------------------------|---------|
| La cal District | Total | Carala: magazi | Ohild Command | Dava /Alashal | Intentional Program Violation | Other |
| Local District New York State | Total 21,911 | Employment 20,070 | Child Support 439 | Drug /Alcohol 1,081 | 189 | 132 |
| New York City | 15,091 | 15,005 | 439 | 40 | 1 | 2 |
| Rest of State | 6,820 | 5,065 | 396 | 1,041 | 188 | 130 |
| Albany | 189 | 131 | 7 | 46 | 4 | 1 |
| Allegany | 69 | 65 | 0 | 2 | 1 | 1 |
| Broome Cattaraugus | 252 59 | 183 50 | 5 0 | 23 6 | 37 0 | 4 3 |
| Cayuga | 61 | 55 | 4 | 1 | 1 | 0 |
| Chautauqua | 175 | 139 | 2 | 21 | 12 | 1 |
| Chemung Chenango | 203 38 | 195 33 | 0 4 | 6 1 | 2 0 | 0 0 |
| Clinton | 36 | 31 | 2 | 3 | 0 | 0 |
| Columbia | 42 | 34 | 3 | 5 | 0 | 0 |
| Cortland Delaware | 41 3 | 35 2 | 1 0 | 4 1 | 1 0 | 0 0 |
| Dutchess | 95 | 80 | 3 | 9 | 1 | 2 |
| Erie | 893 | 690 | 40 | 137 | 24 | 2 |
| Essex | 31 | 27 | 0 | 1 | 2 | 1 |
| Franklin Fulton | 32 14 | 28 9 | 0 3 | 0 1 | 2 1 | 2 0 |
| Genesee | 19 | 17 | 0 | 2 | 0 | 0 |
| Greene Hamilton | 25 0 | 18 0 | 1 | 4 0 | 2 0 | 0 |
| Herkimer | 13 | 13 | 0 | 0 | 0 | 0 0 |
| Jefferson | 113 | 82 | 0 | 26 | 2 | 3 |
| Lewis Livingston | 9 43 | 8 34 | 0 4 | 1 5 | 0 0 | 0 0 |
| Madison | 4 | 1 | 1 | 2 | 0 | Ö |
| Monroe | 1,230 | 704 | 51 | 435 | 27 | 13 |
| Montgomery Nassau | 33 188 | 26 134 | 1 13 | 6 20 | 0 5 | 0 16 |
| Niagara | 210 | 174 | 8 | 23 | 4 | 1 |
| Oneida | 235 | 160 | 28 | 21 | 23 | 3 |
| Onondaga Ontario | 513 56 | 474 48 | 19 1 | 13 3 | 2 4 | 5 0 |
| Orange | 172 | 134 | 10 | 25 | 0 | 3 |
| Orleans | 40 | 32 | 1 | 7 | 0 | 0 |
| Oswego Otsego | 73 10 | 50 7 | 3 0 | 20 3 | 0 0 | 0 0 |
| Putnam | 6 | 5 | 0 | 0 | 0 | 1 |
| Rensselaer Rockland | 137 103 | 102 78 | 16 | 19 11 | 0 | 0 8 |
| St.Lawrence | 103 | 90 | 6 1 | 7 | 0 3 | o 1 |
| Saratoga | 1 | 0 | 0 | 1 | 0 | 0 |
| Schenectady | 37 | 26 | 3 | 7 | 1 | 0 |
| Schoharie Schuyler | 1 18 | 1 15 | 0 1 | 0 1 | 0 1 | 0 0 |
| Seneca | 10 | 8 | Ö | 2 | Ö | 0 |
| Steuben | 89 | 80 | 1 | 0 | 5 | 3 |
| Suffolk Sullivan | 619 31 | 499 25 | 37 1 | 27 5 | 14 0 | 42 0 |
| Tioga | 27 | 25 | 2 | 0 | 0 | Ö |
| Tompkins | 54 | 35 | 6 | 9 | 0 | 4 |
| Ulster Warren | 45 15 | 27 13 | 5 2 | 8 0 | 1 0 | 4 0 |
| Washington | 15 | 13 | 0 | 2 | 0 | 0 |
| Wayne Westchester | 27 251 | 23 87 | 0 99 | 3 54 | 1 5 | 0 6 |
| Wyoming | 13 | 10 | 1 | 2 | 0 | 0 |
| Yates | 0 | 0 | 0 | 0 | 0 | 0 |

Total Temporary Assistance Sanctions June 2003

| | | | June 2003 | | | |
|-------------------------------|-----------------|----------------------|----------------------|------------------------|-------------------------------------|----------|
| Lacal District | Tatal | Carala: ma ant | Ohild Commont | Dava /Alashal | Intentional Program Violation | Other |
| Local District New York State | Total 23,327 | Employment 21,216 | Child Support 432 | Drug /Alcohol 1,349 | 204 | 126 |
| New York City | 16,201 | 15,957 | 29 | 209 | 4 | 2 |
| Rest of State | 7,126 | 5,259 | 403 | 1,140 | 200 | - 124 |
| Albany | 245 | 183 | 12 | 37 | 9 | 4 |
| Allegany | 65 | 58 | 0 | 6 | 1 | 0 |
| Broome | 265 73 | 176 66 | 9 2 | 32 5 | 44 0 | 4 |
| Cattaraugus Cayuga | 67 | 61 | 2 | 4 | 0 | 0 0 |
| Chautauqua | 149 | 117 | 5 | 16 | 10 | 1 |
| Chemung Chenango | 232 34 | 222 30 | 0 1 | 8 2 | 2 1 | 0 0 |
| Clinton | 37 | 30 | 1 | 5 | 0 | 1 |
| Columbia | 42 | 29 | 2 | 11 | 0 | 0 |
| Cortland Delaware | 49 7 | 42 6 | 2 0 | 4 | 1 0 | 0 0 |
| Dutchess | 97 | 85 | 3 | 6 | 1 | 2 |
| Erie | 867 | 636 | 42 | 164 | 22 | 3 |
| Essex | 33 | 24 | 1 | 5 | 3 | 0 |
| Franklin Fulton | 38 16 | 35 14 | 0 | 0 1 | 2 1 | 1 0 |
| Genesee | 23 | 21 | 0 | 2 | 0 | 0 |
| Greene | 31 1 | 20 | 1 | 10 1 | 0 | 0 |
| Hamilton Herkimer | 25 | 0 23 | 0 1 | | 0 0 | 0 0 |
| Jefferson | 114 | 95 | 2 | 10 | 4 | 3 |
| Lewis Livingston | 16 44 | 16 37 | 0 2 | 0 5 | 0 0 | 0 0 |
| Madison | 2 | 0 | 1 | 1 | 0 | 0 |
| Monroe | 1,261 | 727 | 61 | 443 | 21 | 9 |
| Montgomery Nassau | 45 193 | 32 140 | 3 13 | 8 26 | 0 2 | 2 12 |
| Niagara | 235 | 202 | 5 | 24 | 2 | 2 |
| Oneida | 252 | 164 | 32 | 16 | 34 | 6 |
| Onondaga Ontario | 515 50 | 486 45 | 13 1 | 11 2 | 2 2 | 3 0 |
| Orange | 180 | 143 | 12 | 21 | 0 | 4 |
| Orleans | 37 | 33 | 3 | 1 | 0 | 0 |
| Oswego Otsego | 64 7 | 40 6 | 5 0 | 18 1 | 0 0 | 1 0 |
| Putnam | 8 | 7 | 0 | 0 | 0 | 1 |
| Rensselaer | 122 | 86 70 | 23 | 13 | 0 | 0 |
| Rockland St.Lawrence | 84 113 | 101 | 4 1 | 5 5 | 0 5 | 5 1 |
| Saratoga | 1 | 1 | 0 | 0 | 0 | 0 |
| Schenectady | 58 | 39 | 3 | 16 | 0 | 0 |
| Schoharie Schuyler | 0 15 | 0 13 | 0 1 | 0 | 0 1 | 0 0 |
| Seneca | 15 | 14 | Ö | 1 | 0 | 0 |
| Steuben | 107 | 94 | 3 | 1 | 6 | 3 |
| Suffolk Sullivan | 630 48 | 496 39 | 35 1 | 43 8 | 10 0 | 46 0 |
| Tioga | 37 | 34 | 3 | 0 | 0 | Ö |
| Tompkins | 45 | 26 | 4 | 10 | 1 | 4 |
| Ulster Warren | 42 12 | 29 10 | 2 0 | 8 1 | 2 1 | 1 0 |
| Washington | 16 | 13 | 1 | 2 | 0 | 0 |
| Wayne Westchester | 40 310 | 31 102 | 0 84 | 6 112 | 3 7 | 0 5 |
| Wyoming | 11 | 9 | 1 | 1 | 0 | 0 |
| Yates | 1 | 1 | 0 | 0 | 0 | 0 |

Family Assistance Sanctions September 2002

| | | S | September 2002 | | | |
|-------------------------|------------|----------------------|----------------|---------------|-------------------------------------|---------|
| Local District | Total | Employment | Child Support | Drug /Alcohol | Intentional Program Violation | Other |
| New York State | 12,380 | Employment 11,653 | 410 | 72 | 125 | 120 |
| New York City | 8,190 | 8,142 | 46 | 0 | 0 | 2 |
| Rest of State | 4,190 | 3,511 | 364 | 72 | 125 | 118 |
| | · | | | | | |
| Albany Allegany | 82 51 | 66 47 | 6 1 | 6 2 | 4 0 | 0 1 |
| Broome | 143 | 105 | 8 | 1 | 25 | 4 |
| Cattaraugus Cayuga | 31 40 | 29 35 | 0 1 | 0 1 | 1 3 | 1 0 |
| Chautauqua | 146 | 125 | 6 | 10 | 4 | 1 |
| Chemung Chenango | 154 30 | 151 28 | 2 1 | 0 1 | 1 0 | 0 0 |
| Clinton | 18 | 15 | 2 | 0 | 1 | 0 |
| Columbia | 24 | 17 | 5 | 1 | 0 | 1 |
| Cortland Delaware | 23 5 | 21 5 | 1 0 | 0 0 | 1 0 | 0 0 |
| Dutchess | 77 | 70 | 4 | 2 | 1 | 0 |
| Erie | 478 | 415 | 42 | 5 | 14 | 2 |
| Essex Franklin | 12 17 | 12 17 | 0 | 0 0 | 0 0 | 0 0 |
| Fulton | 17 | 15 | 1 | 1 | 0 | 0 |
| Genesee | 13 | 12 | 0 | 1 | 0 | 0 |
| Greene Hamilton | 20 1 | 18 1 | 1 0 | 0 0 | 1 0 | 0 0 |
| Herkimer | 14 | 14 | 0 | 0 | 0 | 0 |
| Jefferson Lewis | 71 7 | 65 7 | 1 0 | 1 0 | 3 0 | 1 0 |
| Livingston | 29 | 27 | 2 | 0 | 0 | 0 |
| Madison | 3 | 2 | 1 | 0 | 0 | 0 |
| Monroe Montgomery | 562 27 | 469 27 | 50 0 | 12 0 | 19 0 | 12 0 |
| Nassau | 106 | 83 | 8 | 1 | 0 | 14 |
| Niagara | 142 | 126 | 13 | 1 | 2 | 0 |
| Oneida Onondaga | 177 387 | 128 362 | 29 14 | 0 1 | 17 2 | 3 8 |
| Ontario | 36 | 31 | 0 | 0 | 2 | 3 |
| Orange Orleans | 115 22 | 100 22 | 7 0 | 3 0 | 1 0 | 4 0 |
| Oswego | 27 | 23 | 2 | 1 | 0 | 1 |
| Otsego | 2 2 | 2 1 | 0 | 0 1 | 0 | 0 |
| Putnam Rensselaer | 121 | 96 | 0 18 | 7 | 0 0 | 0 0 |
| Rockland | 46 | 38 | 8 | 0 | 0 | 0 |
| St.Lawrence Saratoga | 69 1 | 62 1 | 3 0 | 0 | 3 0 | 1 0 |
| Schenectady | 24 | 21 | 0 | 0 | 3 | 0 |
| Schoharie | 1 | 1 | 0 | 0 | 0 | 0 |
| Schuyler Seneca | 8 10 | 7 9 | 0 | 1 0 | 0 1 | 0 0 |
| Steuben | 45 | 40 | 1 | 0 | 2 | 2 |
| Suffolk | 449 | 367 | 22 | 4 | 6 | 50 |
| Sullivan Tioga | 31 28 | 24 25 | 6 2 | 0 | 1 0 | 0 1 |
| Tompkins | 31 | 26 | 5 | 0 | 0 | 0 |
| Ulster Warren | 37 12 | 26 9 | 5 2 | 1 0 | 1 1 | 4 0 |
| Washington | 15 | 11 | 1 | 1 | 2 | 0 |
| Wayne | 13 | 13 | 0 | 0 | 0 | 0 |
| Westchester Wyoming | 131 6 | 36 6 | 83 0 | 6 0 | 2 0 | 4 0 |
| Yates | 1 | 0 | 0 | 0 | 1 | Ö |

Family Assistance Sanctions December 2002

| | | L | December 2002 | | | |
|-------------------------|-----------|------------|---------------|---------------|------------------------|--------|
| | | | | | Intentional Program | |
| Local District | Total | Employment | Child Support | Drug /Alcohol | Violation | Other |
| New York State | 11,280 | 10,671 | 333 | 76 | 106 | 94 |
| New York City | 7,266 | 7,225 | 35 | 4 | 0 | 2 |
| Rest of State | 4,014 | 3,446 | 298 | 72 | 106 | 92 |
| Albany | 86 | 72 | 6 | 4 | 3 | 1 |
| Allegany Broome | 46 141 | 40 | 1 | 3 | 1 | 1 |
| Cattaraugus | 30 | 108 27 | 9 | 2 1 | 19 0 | 3 2 |
| Cayuga | 41 | 35 | 1 | Ö | 5 | 0 |
| Chautauqua | 112 | 97 | 5 | 5 | 4 | 1 |
| Chemung Chenango | 157 24 | 156 22 | 1 | 0 1 | 0 0 | 0 0 |
| Clinton | 25 | 22 | 1 | 1 | 1 | Ő |
| Columbia | 25 | 22 | 1 | 2 | 0 | 0 |
| Cortland Delaware | 20 3 | 18 3 | 1 0 | 0 0 | 1 0 | 0 0 |
| Dutchess | 61 | 58 58 | 1 | 1 | 0 | 1 |
| Erie | 497 | 451 | 30 | 5 | 9 | 2 |
| Essex | 16 | 14 | 0 | 0 | 2 | 0 |
| Franklin | 21 | 20 | 0 | 0 | 0 | 1 |
| Fulton Genesee | 8 12 | 6 12 | 1 0 | 1 0 | 0 0 | 0 0 |
| Greene | 15 | 11 | 2 | Ő | 2 | Ő |
| Hamilton | 0 | 40 | | | • | • |
| Herkimer Jefferson | 13 71 | 13 67 | 0 | 0 0 | 0 3 | 0 1 |
| Lewis | 5 | 5 | 0 | 0 | 0 | Ó |
| Livingston | 22 | 19 | 3 | 0 | 0 | 0 |
| Madison Monroe | 0 510 | 439 | 41 | 9 | 16 | 5 |
| Montgomery | 27 | 439 25 | 1 | 1 | 0 | 0 |
| Nassau | 104 | 78 | 8 | 1 | 3 | 14 |
| Niagara | 148 | 140 | 7 | 0 | 1 | 0 |
| Oneida | 146 | 111 | 17 | 0 | 14 | 4 |
| Onondaga Ontario | 368 38 | 342 36 | 16 0 | 3 0 | 2 1 | 5 1 |
| Orange | 98 | 87 | 3 | 4 | 0 | 4 |
| Orleans | 27 | 27 | 0 | 0 | 0 | 0 |
| Oswego Otsego | 40 6 | 29 6 | 6 0 | 5 0 | 0 0 | 0 0 |
| Putnam | 3 | 3 | ő | Ö | Ö | Ő |
| Rensselaer | 123 | 102 | 17 | 4 | 0 | 0 |
| Rockland St.Lawrence | 41 74 | 31 70 | 5 2 | 2 0 | 0 2 | 3 0 |
| Saratoga | 0 | 0 | 0 | Ö | 0 | Ő |
| Schenectady | 17 | 16 | 0 | 0 | 1 | 0 |
| Schoharie | 1 | 1 | 0 | 0 | 0 | 0 |
| Schuyler | 11 12 | 10 11 | 0 | 1 | 0 | 0 |
| Seneca Steuben | 65 | 59 | 0 3 | 0 0 | 1 3 | 0 0 |
| Suffolk | 441 | 365 | 24 | 5 | 6 | 41 |
| Sullivan | 30 | 23 | 4 | 2 | 1 | 0 |
| Tioga Tompkins | 20 25 | 16 21 | 4 4 | 0 0 | 0 0 | 0 0 |
| Ulster | 37 | 29 | 5 | 1 | 1 | 1 |
| Warren | 12 | 9 | 2 | 1 | 0 | 0 |
| Washington Wayne | 10 13 | 9 12 | 0 1 | 0 0 | 1 0 | 0 0 |
| Westchester | 109 | 35 | 63 | 7 | 3 | 1 |
| Wyoming | 7 | 6 | 1 | 0 | 0 | 0 |
| Yates | 0 | 0 | 0 | 0 | 0 | 0 |

Family Assistance Sanctions March 2003

| Local District Total Employment Child Support Drug /Alcohol Program Program Violation Program | | | | March 2003 | | | |
|--|----------------|-------|------------|---------------|---------------|---------|-------|
| New York City | Local District | Total | Employment | Child Support | Drug /Alcohol | Program | Othor |
| New York City | | | | | | | |
| Rest of State Albany | | | · | | | | |
| Allegary 57 54 0 1 1 1 1 1 1 1 1 1 1 1 1 1 1 1 1 1 1 | - | 3,860 | 3,281 | 302 | 60 | 122 | 95 |
| Broome | | | | | | 3 | |
| Cataraugus | | - | - | | | | |
| Cayuga | | | | | | | 3 |
| Chemung 151 151 0 0 0 0 0 Chenango 0 | Cayuga | 45 | 41 | | 0 | 0 | |
| Chenango | | | | | | | |
| Cilinton | | | | | | | |
| Cortland Delaware 30 Delaware 2 2 2 0 0 0 0 0 0 0 0 0 0 0 0 0 0 0 0 0 | | | | | | | |
| Delaware 2 | | | | | | | |
| Dutchess 58 | | | | | | | |
| Essex | | | | | | | |
| Franklin | Erie | 459 | 415 | 28 | 4 | 10 | 2 |
| Fulton 10 6 3 0 1 0 Genesee 9 9 0 0 0 0 Greene 17 14 1 0 2 0 Hamilton 0 0 0 0 0 0 Herkimer 11 11 11 0 0 0 0 Lewis 7 7 7 0 0 0 0 Lewis 7 7 0 0 0 0 0 Madison 1 0 1 0 0 0 0 Montgomery 24 23 35 4 14 6 Montgomery 24 23 1 0 0 0 Nassau 103 74 9 4 2 14 Niagara 120 108 6 2 3 1 Oneida 156 <td></td> <td></td> <td></td> <td></td> <td></td> <td></td> <td></td> | | | | | | | |
| Genesee 9 9 9 0 0 0 0 0 0 0 0 0 0 0 0 0 0 0 0 | | | | | | | |
| Greene 17 14 1 0 2 0 Hamilton 0 1 0 0 0 0 0 Herkimer 11 11 11 0 0 0 0 0 Lewis 7 7 0 0 0 0 0 Lewis 7 7 0 0 0 0 0 Massau 1 0 1 0 0 0 0 Montogomery 24 23 1 0 0 0 0 Massau 103 74 9 4 2 14 14 6 Montogomery 24 23 1 0 | | | | | | | |
| Herkimer | | | 14 | 1 | | | |
| Jefferson 64 59 0 0 0 2 3 Lewis 7 7 7 0 0 0 0 Livingston 24 21 3 0 0 0 Madison 1 0 1 0 0 0 Madison 451 392 355 4 114 6 Montgomery 24 23 1 0 0 0 Nassau 103 74 9 4 2 14 Niagara 120 108 6 2 3 1 Oneida 156 112 21 1 20 2 Onondaga 349 326 15 3 1 4 Ontario 43 39 1 0 3 3 Orange 86 78 4 1 0 3 Orlans 26 24 1 1 0 0 Otsego 4 4 4 0 0 0 0 Putnam 3 3 3 0 0 0 0 Rensselaer 114 91 16 7 0 0 Rockland 45 36 5 0 0 0 Schoharie 1 1 0 0 0 Schoharie 1 1 0 0 0 Schoharie 1 1 0 0 0 Tioga 17 15 2 0 0 Wayne 13 12 0 0 0 Wayne 13 12 0 0 0 Wayne 13 12 0 0 0 Westchester 112 34 67 6 2 3 Wyoming 10 9 1 0 0 On matiston 0 0 0 On montestation 0 0 | | | 11 | 0 | 0 | 0 | 0 |
| Lewis | | | | | | | |
| Madison 1 0 1 0 0 0 Monroe 451 392 35 4 14 6 Montgomery 24 23 1 0 0 0 Nassau 103 74 9 4 2 14 Niagara 120 108 6 2 3 1 Oneida 156 112 21 1 20 2 Onondaga 349 326 15 3 1 4 Ontario 43 39 1 0 3 0 Orrange 86 78 4 1 0 3 0 Orleans 26 24 1 1 0 0 3 0 Oswego 50 42 3 5 0 0 0 0 0 0 0 0 0 0 0 0 0 0 </td <td>Lewis</td> <td>7</td> <td>7</td> <td>0</td> <td>0</td> <td>0</td> <td>0</td> | Lewis | 7 | 7 | 0 | 0 | 0 | 0 |
| Monroe 451 392 35 4 14 6 Montgomery 24 23 1 0 0 0 Nassau 103 74 9 4 2 14 Niagara 120 108 6 2 3 1 Oneida 156 112 21 1 20 2 Onndaga 349 326 15 3 1 4 Ontario 43 39 1 0 3 0 Orange 86 78 4 1 0 3 Oleans 26 24 1 1 0 3 Oleans 26 24 1 1 0 3 Oleans 26 24 1 1 0 0 Oswego 50 4 4 0 0 0 0 Otsego 4 4 4 | | | | | | | |
| Montgomery Nassau 24 103 74 9 4 2 14 Niagara 120 108 6 2 3 3 1 Oneida 156 112 21 1 20 2 Onnolaga 349 326 15 3 1 4 4 Ontario 43 39 1 0 0 3 1 0 3 0 1 4 Orrange 86 78 4 1 0 0 3 1 0 0 3 0 0 0 0 Orleans 26 24 1 1 1 0 0 0 0 0 0 0 0 0 0 0 0 0 Oswego 50 42 3 5 0 0 0 0 0 0 0 0 0 0 0 0 0 0 0 0 0 0 0 0 0 0 0 0 0 Putnam 3 3 0 0 0 0 0 0 0 0 0 0 0 0 0 0 0 0 0 0 | | | | | | | |
| Niagara 120 108 6 2 3 1 Oneida 156 112 21 1 20 2 Onnodaga 349 326 15 3 1 4 Ontario 43 39 1 0 3 0 Orange 86 78 4 1 0 3 0 Orleans 26 24 1 1 0 0 3 0 | Montgomery | 24 | 23 | 1 | 0 | 0 | 0 |
| Oneida 156 112 21 1 20 2 Onondaga 349 326 15 3 1 4 Ontario 43 39 1 0 3 0 Orange 86 78 4 1 0 3 0 Orleans 26 24 1 1 0 | | | | _ | | | |
| Onondaga 349 326 15 3 1 4 Ontario 43 39 1 0 3 0 Orange 86 78 4 1 0 3 Orleans 26 24 1 1 0 0 Oswego 50 42 3 5 0 0 Oswego 4 4 0 0 0 0 Otsego 4 4 0 0 0 0 Putnam 3 3 0 0 0 0 Rensselaer 114 91 16 7 0 0 Rensselaer 114 91 16 7 0 0 St.Lawrence 59 55 1 0 3 0 Schenectady 21 16 3 1 1 0 Schoharie 1 1 1 0 | | | | | | | |
| Ontario 43 39 1 0 3 0 Orange 86 78 4 1 0 3 Orleans 26 24 1 1 0 0 Oswego 50 42 3 5 0 0 Oswego 4 4 0 0 0 0 Otsego 4 4 0 0 0 0 Putnam 3 3 0 0 0 0 0 Rensselaer 114 91 16 7 0 0 0 Rockland 45 36 5 0 0 4 4 0 0 0 0 0 0 0 4 8tt.Lawrence 59 55 1 0 3 0 0 0 0 0 0 0 0 0 0 0 0 0 0 0 <td></td> <td></td> <td></td> <td></td> <td></td> <td></td> <td></td> | | | | | | | |
| Orleans 26 24 1 1 0 0 Oswego 50 42 3 5 0 0 Otsego 4 4 0 0 0 0 Putnam 3 3 0 0 0 0 Rensselaer 1114 91 16 7 0 0 Rensselaer 1144 91 16 7 0 0 Rockland 45 36 5 0 0 0 St.Lawrence 59 55 1 0 3 0 Saratoga 0 0 0 0 0 0 0 Schenectady 21 16 3 1 1 0 0 Schoharie 1 1 0 0 0 0 0 Schuyler 14 12 1 0 0 0 0 Schuyler | Ontario | 43 | 39 | | | | 0 |
| Oswego 50 42 3 5 0 0 Otsego 4 4 0 0 0 0 Putnam 3 3 0 0 0 0 Rensselaer 114 91 16 7 0 0 Rockland 45 36 5 0 0 0 0 Rockland 45 36 5 0 0 0 0 0 Sckland 45 36 5 0 | | | | | | | |
| Otsego 4 4 0 0 0 0 Putnam 3 3 0 0 0 0 Rensselaer 1114 91 16 7 0 0 Rockland 45 36 5 0 0 0 0 Schland 45 36 5 0 0 0 4 St.Lawrence 59 55 1 0 3 0 0 Saratoga 0 0 0 0 0 0 0 0 0 Schenectady 21 16 3 1 1 1 0 | | | | | | | |
| Rensselaer 114 91 16 7 0 0 Rockland 45 36 5 0 0 0 4 St.Lawrence 59 55 1 0 3 0 Saratoga 0 0 0 0 0 0 Schenectady 21 16 3 1 1 1 Schoharie 1 1 1 0 0 0 0 Schuyler 14 12 1 0 0 0 0 Seneca 4 4 0 0 0 0 0 Steuben 65 57 1 0 5 2 Sulflok 400 318 33 5 5 39 Sullivan 24 21 1 2 0 0 0 Tioga 17 15 2 0 0 0 0 </td <td>Otsego</td> <td></td> <td></td> <td>•</td> <td>•</td> <td>•</td> <td>0</td> | Otsego | | | • | • | • | 0 |
| Rockland 45 36 5 0 0 4 St.Lawrence 59 55 1 0 3 0 Saratoga 0 0 0 0 0 0 Schenectady 21 16 3 1 1 1 0 Schoharie 1 1 0 0 0 0 0 Schuyler 14 12 1 0 1 0 0 Schuyler 14 12 1 0 1 0 | | | | | | | |
| St.Lawrence 59 55 1 0 3 0 Saratoga 0 0 0 0 0 0 Schenectady 21 16 3 1 1 1 0 Schoharie 1 1 0 0 0 0 0 Schuyler 14 12 1 0 1 0 0 Schuyler 14 12 1 0 0 1 0 | | | | | | | |
| Schenectady 21 16 3 1 1 0 Schoharie 1 1 0 0 0 0 0 Schuyler 14 12 1 0 1 0 0 Seneca 4 4 0 0 0 0 0 Steuben 65 57 1 0 5 2 Suffolk 400 318 33 5 5 39 Sullivan 24 21 1 2 0 0 0 Tioga 17 15 2 0 0 0 0 Tompkins 29 24 5 0 0 0 0 Ulster 26 18 5 2 0 0 0 Warren 14 12 2 0 0 0 0 Wayne 13 12 0 0 1 | St.Lawrence | 59 | 55 | | | | 0 |
| Schoharie 1 1 0 0 0 0 Schuyler 14 12 1 0 1 0 0 Seneca 4 4 0 0 0 0 0 0 Steuben 65 57 1 0 5 2 2 Suffolk 400 318 33 5 5 39 Sullivan 24 21 1 2 0 0 0 Tioga 17 15 2 0 0 0 0 Tompkins 29 24 5 0 0 0 0 Ulster 26 18 5 2 0 1 1 Warren 14 12 2 0 0 0 0 Wayne 13 12 0 0 0 0 0 Wyoming 10 9 1 | | | | | | | |
| Schuyler 14 12 1 0 1 0 Seneca 4 4 4 0 0 0 0 Steuben 65 57 1 0 5 2 Suffolk 400 318 33 5 5 39 Sullivan 24 21 1 2 0 0 0 Tioga 17 15 2 0 0 0 0 Tompkins 29 24 5 0 0 0 0 Ulster 26 18 5 2 0 0 1 Warren 14 12 2 0 0 0 0 Washington 11 11 0 0 0 0 0 Westchester 112 34 67 6 2 3 Wyoming 10 9 1 0 0 | | | | | | | |
| Seneca 4 4 0 0 0 0 Steuben 65 57 1 0 5 2 Suffolk 400 318 33 5 5 39 Sullivan 24 21 1 2 0 0 0 Tioga 17 15 2 0 0 0 0 Tompkins 29 24 5 0 0 0 0 Ulster 26 18 5 2 0 0 1 Warren 14 12 2 0 0 0 0 Wayne 13 12 0 0 0 0 0 Westchester 112 34 67 6 2 3 Wyoming 10 9 1 0 0 0 0 | | | | | | | |
| Steuben 65 57 1 0 5 2 Suffolk 400 318 33 5 5 39 Sullivan 24 21 1 2 0 0 Tioga 17 15 2 0 0 0 Tompkins 29 24 5 0 0 0 Ulster 26 18 5 2 0 1 Warren 14 12 2 0 0 0 Washington 11 11 0 0 0 0 Wayne 13 12 0 0 1 0 Westchester 112 34 67 6 2 3 Wyoming 10 9 1 0 0 0 0 | | | | | | | |
| Sullivan 24 21 1 2 0 0 Tioga 17 15 2 0 0 0 Tompkins 29 24 5 0 0 0 Ulster 26 18 5 2 0 1 Warren 14 12 2 0 0 0 Washington 11 11 0 0 0 0 Wayne 13 12 0 0 1 0 Westchester 112 34 67 6 2 3 Wyoming 10 9 1 0 0 0 | | | | | | | 2 |
| Tioga 17 15 2 0 0 0 Tompkins 29 24 5 0 0 0 Ulster 26 18 5 2 0 1 Warren 14 12 2 0 0 0 Washington 11 11 0 0 0 0 Wayne 13 12 0 0 1 0 Westchester 112 34 67 6 2 3 Wyoming 10 9 1 0 0 0 0 | | | | | 5 | | |
| Tompkins 29 24 5 0 0 0 Ulster 26 18 5 2 0 1 Warren 14 12 2 0 0 0 Washington 11 11 0 0 0 0 Wayne 13 12 0 0 1 0 Westchester 112 34 67 6 2 3 Wyoming 10 9 1 0 0 0 | | | | | | | |
| Warren 14 12 2 0 0 0 Washington 11 11 0 0 0 0 Wayne 13 12 0 0 1 0 Westchester 112 34 67 6 2 3 Wyoming 10 9 1 0 0 0 | Tompkins | 29 | 24 | 5 | | | 0 |
| Washington 11 11 0 0 0 0 Wayne 13 12 0 0 1 0 Westchester 112 34 67 6 2 3 Wyoming 10 9 1 0 0 0 0 | | | | 5 | | | |
| Wayne 13 12 0 0 1 0 Westchester 112 34 67 6 2 3 Wyoming 10 9 1 0 0 0 | | | | | | | |
| Wyoming 10 9 1 0 0 0 | Wayne | 13 | 12 | 0 | 0 | 1 | 0 |
| | | | | | | | 3 |
| | | | | | | | 0 |

Family Assistance Sanctions June 2003

| Local District Total Employment Child Support Drug /Alcohol Program Violation Program Program | | | | June 2003 | | | |
|---|------------------|-------|------------|---------------|---------------|---------|-------|
| New York City | Local District | Total | Employment | Child Support | Drug /Alcohol | Program | Other |
| New York City | | | | | | | |
| Rest of State 3,838 3,297 Albany 139 118 100 0 8 3 3 Allegany 47 46 0 0 1 1 0 Broome 146 105 8 0 122 1 Cattaraugus 50 Cayuga 45 44 22 0 0 0 Cayuga 170 170 0 0 Chautaugua 170 170 0 0 0 Chautaugua 170 170 0 0 0 0 Chinding 170 170 0 0 0 0 1 Columbia 24 22 2 2 0 0 0 0 0 0 Cordinad 33 30 2 0 1 Coulmbia 24 22 22 0 0 0 0 0 0 0 0 0 0 | | | · | | | | |
| Allegany | - | · | · | | | | |
| Allegary | | · | · | | | | |
| Cataraugus 50 48 2 0 0 0 0 0 Cayuga 45 43 2 0 0 0 0 0 Cayuga 45 43 2 0 0 0 0 0 0 Choutbauqua 95 82 5 2 5 2 5 1 1 0 0 0 0 0 Chemming 170 170 0 0 0 0 0 1 1 0 0 0 0 1 1 0 0 0 0 | Allegany | 47 | 46 | 0 | 0 | 1 | 0 |
| Cayuga | | | | | | | |
| Chemung 170 170 0 0 0 0 0 0 0 0 0 1 0 0 1 0 0 1 0 0 1 0 0 0 1 0 <th< td=""><td></td><td>45</td><td></td><td>2</td><td>0</td><td></td><td></td></th<> | | 45 | | 2 | 0 | | |
| Chenango | | | | | | | |
| Clinton | | | | | | | |
| Cortland Delaware 33 30 2 0 1 0 Delaware 5 5 0 0 0 0 0 Dutchess 66 60 3 0 1 2 Erie 412 369 27 1 13 2 Essex 24 20 1 1 2 0 Franklin 26 23 0 0 0 2 1 Fulton 11 10 0 0 0 1 0 Greene 12 12 12 0 0 0 0 0 Hamilton 0 0 0 0 0 0 0 0 Herimit 21 20 1 0 0 0 0 0 Jefferson 72 64 2 0 0 0 0 Lewis 14 14 | Clinton | | | | | | |
| Delaware Dutchess 5 5 0 0 0 0 Dutchess 66 60 3 0 1 2 Erie 412 369 27 1 13 2 Essex 24 20 1 1 1 2 0 Franklin 26 23 0 0 2 1 Fulton 11 10 0 0 0 1 0 Genesse 12 12 0 0 0 0 0 Greene 18 16 1 1 0 0 0 Hamilton 0 0 0 0 0 0 0 0 Jefferson 72 64 2 2 0 0 0 0 Jefferson 72 64 2 2 0 0 0 0 Jefferson 72 64 | | | | 2 | | | |
| Erie 412 369 27 1 13 2 Essex 24 20 1 1 2 0 Franklin 26 23 0 0 2 1 Fulton 11 10 0 0 1 0 Genesee 18 16 1 1 0 0 Greene 18 16 1 1 0 0 Hamilton 0 0 0 0 0 0 Harmilton 0 0 0 0 0 0 Jefferson 21 20 1 0 0 0 0 Jefferson 72 64 2 2 0 3 3 3 Lewis 14 14 14 0 0 0 0 0 Madison 1 0 1 0 0 0 0 0 | Delaware | 5 | 5 | 0 | 0 | 0 | 0 |
| Essex | | | | | | | |
| Franklin | | | | | | | |
| Genesee 12 12 12 0 0 0 0 0 0 0 0 0 0 0 0 0 0 0 | | | | | | 2 | |
| Greene 18 16 1 1 0 0 Hamilton 0 0 0 0 0 0 Hamilton 0 0 0 0 0 0 Jefferson 72 64 2 0 3 3 Lewis 14 14 0 0 0 0 Lewis 14 14 0 0 0 0 Massian 26 24 2 0 0 0 Madison 1 0 1 0 0 0 Montogomery 35 31 365 36 1 13 4 Montogomery 35 31 3 0 0 1 10 Niagara 121 112 5 0 2 2 2 Onorida 177 117 28 0 27 5 5 Onorida | | | | | | | |
| Hamilton | | | | | | | |
| Jefferson 72 64 2 0 3 3 Lewis 14 14 0 0 0 0 Livingston 26 24 2 0 0 0 Madison 1 0 1 0 0 0 Montop 419 365 36 1 13 4 Montgomery 35 31 3 0 0 1 1 Niagara 121 112 5 0 2 2 2 Oneida 177 117 28 0 27 5 5 Onnodaga 355 343 7 0 2 2 2 0 Onrange 92 79 8 1 0 2 3 0 0 2 2 0 Orleans 19 17 2 0 0 0 0 0 0 0 | | 0 | | | | | 0 |
| Lewis 14 14 14 0 0 0 0 Livingston 26 24 2 0 0 0 Madison 1 0 1 0 0 0 Montgomery 35 31 3 0 0 1 Nassau 95 75 9 0 1 10 Niagara 121 112 5 0 2 2 2 Oneida 177 117 28 0 27 5 5 Onoidaga 355 343 7 0 2 2 2 Ontario 39 37 0 0 2 2 3 Ortario 39 37 0 0 2 2 3 Ortario 39 37 0 0 2 0 0 Ortario 99 25 3 1 0 < | | | | | | | |
| Madison 1 0 1 0 0 0 Monroe 419 365 36 1 13 4 Montgomery 35 31 3 0 0 1 Nassau 95 75 9 0 1 10 Niagara 121 112 5 0 2 2 Oneida 177 117 28 0 27 5 Onnodaga 355 343 7 0 2 3 0 Orange 92 79 8 1 0 4 0 1 0 4 0 0 2 0 | Lewis | 14 | 14 | 0 | 0 | 0 | 0 |
| Monroe 419 365 36 1 13 4 Montgomery 35 31 3 0 0 1 10 Nassau 95 75 9 0 1 10 Niagara 121 112 5 0 2 2 Oneida 177 117 28 0 27 5 Onondaga 355 343 7 0 2 3 Ontario 39 37 0 0 2 0 Orrange 92 79 8 1 0 4 Oleans 19 17 2 0 0 0 0 Otrage 92 25 3 1 0 | | | | | | | |
| Nassau 95 75 9 0 1 10 Niagara 121 112 5 0 2 2 Oneda 177 117 28 0 27 5 Onondaga 355 343 7 0 2 3 Ontario 39 37 0 0 2 0 Orrange 92 79 8 1 0 4 Orleans 19 17 2 0 0 0 0 Oswego 29 25 3 1 0 0 0 Otsego 6 6 6 0 0 0 0 0 Putnam 2 2 0 <td></td> <td></td> <td></td> <td></td> <td></td> <td></td> <td></td> | | | | | | | |
| Niagara 121 112 5 0 2 2 Oneida 1777 117 28 0 27 5 Ondario 395 343 7 0 2 3 Ontario 39 37 0 0 2 0 Orange 92 79 8 1 0 4 Orleans 19 17 2 0 0 0 Oswego 29 25 3 1 0 0 Oswego 29 25 3 1 0 0 Otsego 6 6 0 0 0 0 0 Rensselaer 95 73 22 0 0 0 0 0 Rockland 42 36 4 0 0 2 2 0 0 0 0 0 0 0 0 2 3 1 | | | | | | | |
| Oneida 177 117 28 0 27 5 Onndaga 355 343 7 0 2 3 Ontario 39 37 0 0 2 0 Orange 92 79 8 1 0 4 Orange 92 79 8 1 0 4 Orange 92 79 8 1 0 4 Orleans 19 17 2 0 0 0 0 Oswego 29 25 3 1 0 | | | _ | _ | | | |
| Onondaga 355 343 7 0 2 3 Ontario 39 37 0 0 2 0 Orange 92 79 8 1 0 4 Orleans 19 17 2 0 0 0 0 Oswego 29 25 3 1 0 0 0 Otsego 6 6 0 0 0 0 0 0 Otsego 6 6 0 | | | | | | | 5 |
| Orange 92 79 8 1 0 4 Orleans 19 17 2 0 0 0 Oswego 29 25 3 1 0 0 Otsego 6 6 6 0 0 0 0 Putnam 2 2 2 0 0 0 0 Rensselaer 95 73 22 0 0 0 0 Rockland 42 36 4 0 0 2 2 St.Lawrence 72 67 1 0 4 0 2 2 St.Lawrence 72 67 1 0 4 0 0 2 2 0 | | | | | | | 3 |
| Orleans 19 17 2 0 0 0 Oswego 29 25 3 1 0 0 Otsego 6 6 6 0 0 0 0 Putnam 2 2 2 0 0 0 0 Rensselaer 95 73 22 0 0 0 0 Rockland 42 36 4 0 0 0 0 Rockland 42 36 4 0 0 0 0 Schckland 42 36 4 0 0 0 0 St.Lawrence 72 67 1 0 4 0 0 Saratoga 0 0 0 0 0 0 0 0 Schenectady 29 27 2 0 0 0 0 0 Schuyler 13 | | | | | | | |
| Otsego 6 6 6 0 0 0 0 Putnam 2 2 0 0 0 0 Rensselaer 95 73 22 0 0 0 Rockland 42 36 4 0 0 0 2 St.Lawrence 72 67 1 0 4 0 0 2 St.Lawrence 72 67 1 0 4 0 | Orleans | 19 | 17 | 2 | 0 | 0 | 0 |
| Putnam 2 2 2 0 0 0 Rensselaer 95 73 22 0 0 0 Rockland 42 36 4 0 0 2 St.Lawrence 72 67 1 0 4 0 Saratoga 0 0 0 0 0 0 0 Schenectady 29 27 2 0 0 0 0 Schoharie 0 0 0 0 0 0 0 0 Schoharie 13 11 1 0 1 0 | Oswego Otsego | | | • | · | • | - |
| Rockland 42 36 4 0 0 2 St.Lawrence 72 67 1 0 4 0 Saratoga 0 0 0 0 0 0 0 Schenectady 29 27 2 0 0 0 0 Schoharie 0 0 0 0 0 0 0 0 Schoharie 13 11 1 0 0 1 0 1 0 0 0 | Putnam | 2 | 2 | 0 | | | 0 |
| St.Lawrence 72 67 1 0 4 0 Saratoga 0 0 0 0 0 0 Schenectady 29 27 2 0 0 0 Schoharie 0 0 0 0 0 0 Schuyler 13 11 1 0 1 0 Seneca 11 11 0 0 0 0 Steuben 73 64 3 0 4 2 Suffolk 365 289 31 1 2 42 Sullivan 31 29 1 1 0 0 Tioga 29 27 2 0 0 0 Tompkins 22 17 4 0 1 0 Ulster 24 21 2 0 1 0 Warren 10 9 0 0 | | | | | | | |
| Schenectady 29 27 2 0 0 0 Schoharie 0 0 0 0 0 0 0 Schuyler 13 11 1 0 1 0 0 Seneca 11 11 0 0 0 0 0 Steuben 73 64 3 0 4 2 Suffolk 365 289 31 1 2 42 Sullivan 31 29 1 1 0 0 0 Toiga 29 27 2 0 0 0 0 0 Tompkins 22 17 4 0 1 0 0 Ulster 24 21 2 0 1 0 0 Warren 10 9 0 0 1 0 0 Wayne 20 17 0 0 <td></td> <td></td> <td></td> <td></td> <td></td> <td></td> <td>0</td> | | | | | | | 0 |
| Schoharie 0 0 0 0 0 Schuyler 13 11 1 0 1 0 Seneca 11 11 0 0 0 0 0 Steuben 73 64 3 0 4 2 Suffolk 365 289 31 1 2 42 Sullivan 31 29 1 1 0 0 0 Tioga 29 27 2 0 0 0 0 Tompkins 22 17 4 0 1 0 0 Ulster 24 21 2 0 1 0 0 Warren 10 9 0 0 1 0 0 Wayne 20 17 0 0 3 0 Westchester 92 31 56 0 3 2 Wyom | | | | | | | |
| Schuyler 13 11 1 0 1 0 Seneca 11 11 0 0 0 0 Steuben 73 64 3 0 4 2 Suffolk 365 289 31 1 2 42 Sullivan 31 29 1 1 0 0 Tioga 29 27 2 0 0 0 Tompkins 22 17 4 0 1 0 Ulster 24 21 2 0 1 0 Warren 10 9 0 0 1 0 Wayne 20 17 0 0 3 0 Westchester 92 31 56 0 3 2 Wyoming 7 6 1 0 0 0 0 | | | | | | | |
| Seneca 11 11 0 0 0 0 Steuben 73 64 3 0 4 2 Suffolk 365 289 31 1 2 42 Sullivan 31 29 1 1 0 0 0 Tioga 29 27 2 0 <td></td> <td></td> <td></td> <td></td> <td></td> <td></td> <td></td> | | | | | | | |
| Suffolk 365 289 31 1 2 42 Sullivan 31 29 1 1 0 0 Tioga 29 27 2 0 0 0 Tompkins 22 17 4 0 1 0 Ulster 24 21 2 0 1 0 Warren 10 9 0 0 1 0 Washington 11 9 1 1 0 0 Wayne 20 17 0 0 3 0 Westchester 92 31 56 0 3 2 Wyoming 7 6 1 0 0 0 0 | Seneca | | | | 0 | | 0 |
| Sullivan 31 29 1 1 0 0 Tioga 29 27 2 0 0 0 Tompkins 22 17 4 0 1 0 Ulster 24 21 2 0 1 0 Warren 10 9 0 0 1 0 Washington 11 9 1 1 0 0 Wayne 20 17 0 0 3 0 Westchester 92 31 56 0 3 2 Wyoming 7 6 1 0 0 0 | | | | | | | |
| Tompkins 22 17 4 0 1 0 Ulster 24 21 2 0 1 0 Warren 10 9 0 0 1 0 Washington 11 9 1 1 0 0 Wayne 20 17 0 0 3 0 Westchester 92 31 56 0 3 2 Wyoming 7 6 1 0 0 0 | Sullivan | 31 | 29 | 1 | 1 | 0 | 0 |
| Ulster 24 21 2 0 1 0 Warren 10 9 0 0 1 0 Washington 11 9 1 1 0 0 Wayne 20 17 0 0 3 0 Westchester 92 31 56 0 3 2 Wyoming 7 6 1 0 0 0 | | | | | | | |
| Washington 11 9 1 1 0 0 Wayne 20 17 0 0 3 0 Westchester 92 31 56 0 3 2 Wyoming 7 6 1 0 0 0 0 | Ulster | 24 | | | | | |
| Wayne 20 17 0 0 3 0 Westchester 92 31 56 0 3 2 Wyoming 7 6 1 0 0 0 | | | | | | | |
| Westchester 92 31 56 0 3 2 Wyoming 7 6 1 0 0 0 0 | | | | | | | |
| | Westchester | 92 | 31 | 56 | 0 | 3 | 2 |
| | | | | | | | |

Safety Net Assistance Sanctions September 2002

| | | ٥ | eptember 2002 | | | |
|-------------------------|-----------|------------|---------------|---------------|-------------------------------------|--------|
| Local District | Total | Employment | Child Support | Drug /Alcohol | Intentional Program Violation | Other |
| New York State | 10,710 | 9,506 | 139 | 942 | 85 | 38 |
| New York City | 7,911 | 7,865 | 30 | 16 | 0 | 0 |
| | | | | | | |
| Rest of State | 2,799 | 1,641 | 109 | 926 | 85 | 38 |
| Albany Allegany | 68 8 | 32 5 | 1 0 | 32 3 | 3 0 | 0 0 |
| Broome | 89 | 53 | 1 | 29 | 6 | 0 |
| Cattaraugus | 17 13 | 9 11 | 0 0 | 7 1 | 0 1 | 1 0 |
| Cayuga Chautauqua | 83 | 46 | 2 | 32 | 3 | 0 |
| Chemung | 40 | 32 | 0 | 6 | 2 | 0 |
| Chenango Clinton | 7 5 | 6 4 | 0 0 | 1 1 | 0 0 | 0 0 |
| Columbia | 9 | 8 | 0 | 1 | 0 | 0 |
| Cortland | 5 | 0 | 0 | 5 | 0 | 0 |
| Delaware Dutchess | 1 23 | 0 17 | 0 0 | 1 6 | 0 0 | 0 0 |
| Erie | 388 | 258 | 16 | 101 | 10 | 3 |
| Essex | 3 | 2 | 0 | 1 | 0 | 0 |
| Franklin | 10 | 8 | 0 | 0 | 1 | 1 |
| Fulton Genesee | 4 4 | 3 2 | 0 0 | 1 | 0 1 | 0 0 |
| Greene | 8 | 5 | 0 | 2 | 1 | 0 |
| Hamilton Herkimer | 0 | 0 0 | 0 0 | 0 1 | 0 0 | 0 0 |
| Jefferson | 34 | 22 | 0 | 11 | 0 | 1 |
| Lewis | 1 | 1 | 0 | 0 | 0 | 0 |
| Livingston Madison | 13 2 | 10 0 | 0 0 | 2 2 | 0 0 | 1 0 |
| Monroe | 840 | 363 | 20 | 427 | 20 | 10 |
| Montgomery | 2 77 | 2 | 0 | 0 14 | 0 | 0 |
| Nassau | | 58 | 3 | | 2 | 0 |
| Niagara Oneida | 108 57 | 86 37 | 2 6 | 16 7 | 2 5 | 2 2 |
| Onondaga | 119 | 90 | 1 | 25 | 2 | 1 |
| Ontario Orange | 11 73 | 5 45 | 1 6 | 3 17 | 2 4 | 0 1 |
| Orleans | 4 | 3 | 0 | 17 | 0 | 0 |
| Oswego | 17 | 6 | 0 | 10 | 1 | 0 |
| Otsego Putnam | 0 4 | 0 3 | 0 0 | 0 0 | 0 0 | 0 1 |
| Rensselaer | 32 | 13 | 1 | 18 | Ö | 0 |
| Rockland | 40 | 30 27 | 1 | 6 7 | 0 1 | 3 |
| St.Lawrence Saratoga | 35 2 | 0 | 0 0 | 2 | 0 | 0 0 |
| Schenectady | 13 | 7 | 0 | 6 | 0 | 0 |
| Schoharie | 1 | 1 | 0 | 0 | 0 | 0 |
| Schuyler Seneca | 2 5 | 1 1 | 0 0 | 1 4 | 0 0 | 0 0 |
| Steuben | 16 | 14 | 0 | 1 | 0 | 1 |
| Suffolk | 256 | 209 | 7 | 25 | 13 | 2 |
| Sullivan Tioga | 5 6 | 3 4 | 0 0 | 2 2 | 0 0 | 0 0 |
| Tompkins | 18 | 7 | 0 | 7 | 0 | 4 |
| Ulster | 25 | 10 | 0 | 15 | 0 | 0 |
| Warren Washington | 3 3 | 3 0 | 0 0 | 0 3 | 0 0 | 0 0 |
| Wayne | 6 | 3 | 0 | 3 | 0 | 0 |
| Westchester | 180 | 75 1 | 41 | 55 1 | 5 | 4 0 |
| Wyoming Yates | 2 1 | 1 0 | 0 0 | 1 1 | 0 0 | 0 |

Safety Net Assistance Sanctions December 2002

| | | Ĺ | December 2002 | | | |
|-------------------------|----------|------------|---------------|---------------|-------------------------------------|--------|
| Local District | Total | Employment | Child Support | Drug /Alcohol | Intentional Program Violation | Other |
| New York State | 10,373 | 9,287 | 117 | 860 | 73 | 36 |
| New York City | 7,602 | 7,564 | 26 | 12 | 0 | 0 |
| • | · | • | | | | |
| Rest of State | 2,771 | 1,723 | 91 | 848 | 73 | 36 |
| Albany Allegany | 78 6 | 32 3 | 2 | 41 3 | 3 0 | 0 0 |
| Broome | 84 | 50 | 1 | 28 | 5 | Ö |
| Cattaraugus Cayuga | 18 17 | 14 13 | 0 | 4 3 | 0 1 | 0 0 |
| Cayuga Chautauqua | 52 | 28 | 2 | 19 | 3 | 0 |
| Chemung | 43 | 34 | 0 | 7 | 2 | 0 |
| Chenango Clinton | 7 10 | 6 7 | 0 | 1 3 | 0 0 | 0 0 |
| Columbia | 12 | 10 | 0 | 2 | 0 | 0 |
| Cortland | 10 | 3 | 0 | 7 | 0 | 0 |
| Delaware Dutchess | 0 31 | 0 26 | 0 | 0 5 | 0 | 0 0 |
| Erie | 385 | 269 | 10 | 90 | 14 | 2 |
| Essex | 4 | 3 | 0 | 1 | 0 | 0 |
| Franklin | 11 | 10 | 0 | 0 | 0 | 1 |
| Fulton Genesee | 2 6 | 1 5 | 0 | 1 | 0 0 | 0 0 |
| Greene | 4 | 2 | ő | 2 | 0 | Ö |
| Hamilton | 0 | 0 | 0 | 0 | 0 | 0 |
| Herkimer Jefferson | 4 28 | 1 18 | 0 | 3 10 | 0 0 | 0 0 |
| Lewis | 0 | 0 | 0 | 0 | 0 | 0 |
| Livingston Madison | 15 0 | 9 | 0 | 5 0 | 0 0 | 1 |
| Monroe | 791 | 350 | 18 | 395 | 21 | 0 7 |
| Montgomery | 3 | 0 | 0 | 3 | 0 | 0 |
| Nassau | 81 | 56 | 3 | 19 | 2 | 1 |
| Niagara Oneida | 98 71 | 75 51 | 3 6 | 16 7 | 3 6 | 1 1 |
| Oneida Onondaga | 160 | 135 | 3 | 7 21 | 1 | 0 |
| Ontario | 14 | 6 | 1 | 4 | 2 | 1 |
| Orange Orleans | 74 4 | 54 3 | 4 | 13 1 | 1 0 | 2 0 |
| Oswego | 13 | 6 | 0 | 7 | 0 | 0 |
| Otsego | 0 | 0 | 0 | 0 | 0 | 0 |
| Putnam Rensselaer | 5 26 | 3 11 | 0 | 1 15 | 0 0 | 1 0 |
| Rockland | 54 | 39 | 0 | 12 | 0 | 3 |
| St.Lawrence Saratoga | 29 2 | 21 0 | 0 | 8 2 | 0 0 | 0 0 |
| Schenectady | 16 | 12 | 0 | 4 | 0 | 0 |
| Schoharie | 0 | 0 | 0 | 0 | 0 | 0 |
| Schuyler | 3 | 3 | 0 | 0 | 0 | 0 |
| Seneca Steuben | 6 23 | 4 16 | 0 1 | 1 5 | 0 0 | 1 1 |
| Suffolk | 237 | 205 | 6 | 17 | 6 | 3 |
| Sullivan | 8 | 6 | 0 | 2 | 0 | 0 |
| Tioga Tompkins | 7 18 | 7 7 | 0 | 0 7 | 0 0 | 0 4 |
| Ulster | 17 | 8 | 0 | 8 | 0 | 1 |
| Warren | 3 | 2 | 0 | 1 | 0 | 0 |
| Washington Wayne | 5 4 | 3 2 | 0 | 2 2 | 0 0 | 0 0 |
| Westchester | 170 | 93 | 31 | 38 | 3 | 5 |
| Wyoming | 2 0 | 1 0 | 0 | 1 0 | 0 0 | 0 0 |
| Yates | U | U | U | U | U | U |

Safety Net Assistance Sanctions March 2003

| | | | March 2003 | | | |
|------------------------|-----------|------------|---------------|---------------|-------------------------------------|--------|
| Local District | Total | Employment | Child Support | Drug /Alcohol | Intentional Program Violation | Other |
| New York State | 11,309 | 10,080 | 113 | 1,014 | 67 | 35 |
| New York City | 8,349 | 8,296 | 19 | 33 | 1 | 0 |
| Rest of State | 2,960 | 1,784 | 94 | 981 | 66 | 35 |
| Albany | 88 | 43 | 2 | 42 | 1 | 0 |
| Allegany | 12 | 11 | 0 | 1 | 0 | 0 |
| Broome Cattaraugus | 99 20 | 67 14 | 1 0 | 22 6 | 7 0 | 2 0 |
| Cayuga | 16 | 14 | 0 | 1 | 1 | Ö |
| Chautauqua | 68 52 | 46 44 | 1 0 | 16 6 | 5 2 | 0 0 |
| Chemung Chenango | 8 | 7 | 0 | 1 | 0 | 0 |
| Clinton | 13 | 10 | 0 | 3 | 0 | 0 |
| Columbia Cortland | 15 11 | 11 7 | 0 0 | 4 4 | 0 0 | 0 0 |
| Delaware | 1 | 0 | 0 | 1 | 0 | 0 |
| Dutchess | 37 | 27 | 0 | 9 | 0 | 1 |
| Erie | 434 | 275 | 12 | 133 | 14 | 0 |
| Essex Franklin | 6 16 | 5 14 | 0 0 | 1 0 | 0 1 | 0 1 |
| Fulton | 4 | 3 | 0 | 1 | 0 | 0 |
| Genesee | 10 | 8 | 0 | 2 | 0 | 0 |
| Greene Hamilton | 8 0 | 4 0 | 0 0 | 4 0 | 0 0 | 0 0 |
| Herkimer | 2 | 2 | 0 | 0 | 0 | 0 |
| Jefferson | 49 | 23 | 0 | 26 | 0 | 0 |
| Lewis Livingston | 2 19 | 1 13 | 0 1 | 1 5 | 0 0 | 0 0 |
| Madison | 3 | 1 | 0 | 2 | 0 | 0 |
| Monroe Montgomery | 779 9 | 312 3 | 16 0 | 431 6 | 13 0 | 7 0 |
| Nassau | 85 | 60 | 4 | 16 | 3 | 2 |
| Niagara | 90 | 66 | 2 | 21 | 1 | 0 |
| Oneida | 79 | 48 | 7 | 20 | 3 | 1 |
| Onondaga Ontario | 164 13 | 148 9 | 4 0 | 10 3 | 1 1 | 1 0 |
| Orange | 86 | 56 | 6 | 24 | 0 | 0 |
| Orleans | 14 | 8 | 0 | 6 | 0 | 0 |
| Oswego Otsego | 23 6 | 8 3 | 0 0 | 15 3 | 0 0 | 0 0 |
| Putnam | 3 | 2 | 0 | 0 | 0 | 1 |
| Rensselaer Rockland | 23 58 | 11 42 | 0 1 | 12 11 | 0 0 | 0 4 |
| St.Lawrence | 43 | 35 | 0 | 7 | 0 | 1 |
| Saratoga | 1 | 0 | 0 | 1 | 0 | 0 |
| Schenectady | 16 | 10 | 0 | 6 | 0 | 0 |
| Schoharie Schuyler | 0 4 | 0 3 | 0 0 | 0 1 | 0 0 | 0 0 |
| Seneca | 6 | 4 | 0 | 2 | 0 | 0 |
| Steuben | 24 | 23 | 0 | 0 | 0 | 1 |
| Suffolk Sullivan | 219 7 | 181 4 | 4 0 | 22 3 | 9 0 | 3 0 |
| Tioga | 10 | 10 | 0 | 0 | 0 | Ö |
| Tompkins | 25 | 11 | 1 | 9 | 0 | 4 |
| Ulster Warren | 19 1 | 9 1 | 0 0 | 6 0 | 1 0 | 3 0 |
| Washington | 4 | 2 | 0 | 2 | 0 | 0 |
| Wayne Westchester | 14 139 | 11 53 | 0 32 | 3 48 | 0 3 | 0 3 |
| Wyoming | 3 | 1 | 0 | 48 2 | 0 | 0 |
| Yates | 0 | 0 | 0 | 0 | 0 | 0 |

Safety Net Assistance Sanctions June 2003

| | | | June 2003 | | | |
|-------------------------|-----------|------------|---------------|---------------|-------------------------------------|--------|
| Local District | Total | Employment | Child Support | Drug /Alcohol | Intentional Program Violation | Other |
| New York State | 12,586 | 11,052 | 114 | 1,321 | 66 | 33 |
| New York City | 9,298 | 9,090 | 13 | 192 | 3 | 0 |
| Rest of State | 3,288 | 1,962 | 101 | 1,129 | 63 | 33 |
| | 106 | 1,902 | | 37 | 1 | |
| Albany Allegany | 18 | 12 | 2 0 | 6 | 0 | 1 0 |
| Broome | 119 | 71 | 1 | 32 | 12 | 3 |
| Cattaraugus Cayuga | 23 22 | 18 18 | 0 0 | 5 4 | 0 0 | 0 0 |
| Chautauqua | 54 | 35 | 0 | 14 | 5 | 0 |
| Chemung Chenango | 62 13 | 52 10 | 0 1 | 8 2 | 2 0 | 0 0 |
| Clinton | 13 | 8 | 0 | 5 | 0 | 0 |
| Columbia | 18 | 7 | 0 | 11 | 0 | 0 |
| Cortland Delaware | 16 2 | 12 1 | 0 0 | 4 1 | 0 0 | 0 0 |
| Dutchess | 31 | 25 | 0 | 6 | 0 | 0 |
| Erie | 455 | 267 | 15 | 163 | 9 | 1 |
| Essex Franklin | 9 12 | 4 12 | 0 0 | 4 0 | 1 0 | 0 0 |
| Fulton | 5 | 4 | 0 | 1 | 0 | 0 |
| Genesee | 11 | 9 | 0 | 2 | 0 | 0 |
| Greene Hamilton | 13 1 | 4 0 | 0 0 | 9 1 | 0 0 | 0 0 |
| Herkimer | 4 | 3 | 0 | 1 | 0 | 0 |
| Jefferson Lewis | 42 2 | 31 2 | 0 0 | 10 0 | 1 0 | 0 0 |
| Livingston | 18 | 13 | 0 | 5 | 0 | Ö |
| Madison | 1 | 0 | 0 | 1 | 0 | 0 |
| Monroe Montgomery | 842 10 | 362 1 | 25 0 | 442 8 | 8 0 | 5 1 |
| Nassau | 98 | 65 | 4 | 26 | 1 | 2 |
| Niagara | 114 | 90 | 0 | 24 | 0 | 0 |
| Oneida Onondaga | 75 160 | 47 143 | 4 6 | 16 11 | 7 0 | 1 0 |
| Ontario | 11 | 8 | 1 | 2 | 0 | 0 |
| Orange Orleans | 88 18 | 64 16 | 4 1 | 20 1 | 0 0 | 0 0 |
| Oswego | 35 | 15 | 2 | 17 | 0 | 1 |
| Otsego | 1 | 0 | 0 | 1 | 0 | 0 |
| Putnam Rensselaer | 6 27 | 5 13 | 0 1 | 0 13 | 0 0 | 1 0 |
| Rockland | 42 | 34 | 0 | 5 | 0 | 3 |
| St.Lawrence Saratoga | 41 1 | 34 1 | 0 0 | 5 0 | 1 0 | 1 0 |
| Schenectady | 29 | 12 | 1 | 16 | 0 | 0 |
| Schoharie | 0 | 0 | 0 | 0 | 0 | 0 |
| Schuyler | 2 | 2 | 0 | 0 | 0 | 0 |
| Seneca Steuben | 4 34 | 3 30 | 0 0 | 1 | 0 2 | 0 1 |
| Suffolk | 265 | 207 | 4 | 42 | 8 | 4 |
| Sullivan Tioga | 17 8 | 10 7 | 0 1 | 7 0 | 0 0 | 0 0 |
| Tompkins | 23 | 9 | 0 | 10 | 0 | 4 |
| Ulster Warren | 18 | 8 | 0 | 8 | 1 | 1 |
| warren Washington | 2 5 | 1 4 | 0 0 | 1 1 | 0 0 | 0 0 |
| Wayne | 20 | 14 | 0 | 6 | 0 | 0 |
| Westchester Wyoming | 218 4 | 71 3 | 28 0 | 112 1 | 4 0 | 3 0 |
| Yates | 0 | 0 | Ő | Ö | ő | 0 |

NEW YORK STATE OFFICE OF TEMPORARY AND DISABILITY ASSISTANCE

Total Temporary Assistance
Administrative Hearings - Hearings Requested
July 2002 - June 2003

| | | - | W | ork Activities Rela | ted | |
|-------------------------|-------------|------------------|-----------|---------------------|--------------------------|---------------|
| | | Sanction Related | | | | emptions |
| | | | | Work | Disability Screening/ | Othor |
| | | Drug/ | Work | Supportive | Work | Other Work |
| Local District | Eligibility | Alcohol | General | Services | Exemptions | Exemptions |
| New York State | 883 | 7,178 | 58,215 | 2,089 | 5,304 | 2,982 |
| New York City | 783 | 5,799 | 51,943 | 2,037 | 4,720 | 2,855 |
| Rest of State | 100 | 1,379 | 6,272 | 52 | 584 | 127 |
| Albany | 0 | 60 | 214 | 3 | 21 | 10 |
| Allegany | 0 | 3 | 13 | 0 | 2 | 0 |
| Broome Cattaraugus | 0 | 45 3 | 127 24 | 0 | 6 0 | 0 0 |
| Cayuga | Ő | 1 | 11 | ő | 3 | 0 |
| Chautauqua | 2 | 27 | 49 | 0 | 5 | 0 |
| Chemung | 0 | 5 | 152 | 0 | 3 | 1 |
| Chenango | 0 | 5 | 30 | 0 | 2 | 1 |
| Clinton Columbia | 0 | 4 4 | 6 28 | 0 | 1 2 | 0 0 |
| Cortland | ő | 2 | 12 | ő | 1 | ő |
| Delaware | 0 | 1 | 5 | 0 | 1 | 1 |
| Dutchess Erie | 1 19 | 8 121 | 63 725 | 0 8 | 3 57 | 2 10 |
| Essex | 0 | 1 | 7 | 0 | 0 | 0 |
| Franklin | Ö | 1 | 44 | Ö | 1 | Ö |
| Fulton | 0 | 1 | 9 | 0 | 2 | 0 |
| Genesee | 0 | 2 | 12 | 0 | 3 | 0 |
| Greene Hamilton | 0 | 0 0 | 1 1 | 0 | 2 1 | 0 0 |
| Herkimer | 1 | 1 | 6 | 0 | 2 | 0 |
| Jefferson | 0 | 18 | 56 | 0 | 0 | 1 |
| Lewis | 0 | 2 | 3 | 0 | 0 | 0 |
| Livingston | 0 | 1 | 26 2 | 0 | 0 | 3 |
| Madison Monroe | 0 22 | 3 669 | 1,372 | 0 24 | 0 49 | 1 15 |
| Montgomery | 0 | 5 | 8 | 0 | 0 | 0 |
| Nassau | 0 | 51 | 351 | 6 | 89 | 21 |
| Niagara | 3 | 43 | 182 | 1 | 27 | 10 |
| Oneida Onondaga | 5 5 | 14 43 | 94 739 | 0 | 4 56 | 0 10 |
| Ontario | 0 | 3 | 30 | 0 | 4 | 10 |
| Orange | 2 | 11 | 93 | 2 | 20 | 2 |
| Orleans | 0 | 3 | 32 | 0 | 3 | 0 |
| Oswego | 2 | 11 | 42 | 0 | 7 | 0 |
| Otsego Putnam | 0 | 0 2 | 1 7 | 0 | 2 0 | 0 0 |
| Rensselaer | 2 | 5 | 62 | Ö | 1 | Ö |
| Rockland | 0 | 3 | 27 | 0 | 8 | 3 |
| St.Lawrence | 1 | 7 | 123 | 0 | 15 | 2 |
| Saratoga Schenectady | 0 | 0 19 | 6 49 | 0 1 | 2 8 | 0 4 |
| Schoharie | 0 | 0 | 1 | 0 | 0 | 0 |
| Schuyler | 0 | 1 | 13 | 0 | 0 | 0 |
| Seneca | 0 | 1 | 4 | 0 | 0 | 0 |
| Steuben | 4 | 4 | 75 705 | 0 | 8 94 | 0 |
| Suffolk Sullivan | 17 1 | 60 3 | 785 22 | 1 1 | 0 | 16 0 |
| Tioga | o O | 0 | 19 | o o | ő | 0 |
| Tompkins | 1 | 13 | 26 | 0 | 2 | 1 |
| Ulster | 0 | 8 | 12 | 0 | 4 | 1 |
| Warren Washington | 0 1 | 1 6 | 2 14 | 0 | 0 6 | 0 1 |
| Washington | 2 | 2 | 29 | 0 | 2 | 1 |
| Westchester | 9 | 71 | 418 | 2 | 45 | 9 |
| Wyoming | 0 | 1 | 6 | 0 | 10 | 0 |
| Yates | 0 | 0 | 2 | 0 | 0 | 0 |

NEW YORK STATE OFFICE OF TEMPORARY AND DISABILITY ASSISTANCE

Total Temporary Assistance Administrative Hearings - Hearings Held July 2002 - June 2003

| Sanction Related Work Supportive Screening Other | | | , | We We | ork Activities Rela | | |
|--|-------------------|------------------|------------------|--------|---------------------|--------------------|----------|
| Cocal District | | | Sanction Related | | | | emptions |
| New York City 369 3,197 27,853 1,240 2,780 1,492 | 1 15:44 | F 0. 1.20 | | - | Supportive | Screening/ Work | Work |
| New York City 369 3,197 27,853 1,240 2,760 1,429 Rest of State 39 665 2,986 25 281 63 Albary 0 31 108 1 14 3 Allagary 0 1 1 2 0 0 1 1 Broome 0 24 58 0 0 2 0 Cattraaugus 0 1 1 12 0 0 0 0 Cattraaugus 1 1 9 111 0 0 0 0 Chaviga 0 0 2 16 0 1 1 Chemung 0 3 4 44 0 0 1 1 1 Chenango 0 2 16 0 1 1 1 Chenango 0 2 16 0 1 1 1 Chenango 0 0 2 16 0 1 1 1 Chenango 0 0 1 1 11 0 0 0 0 Collumbia 0 1 1 11 0 0 0 0 Collumbia 0 1 1 11 0 0 0 0 Collumbia 0 0 1 1 11 0 0 0 0 Collumbia 0 0 1 1 11 0 0 0 0 Delaware 0 0 0 3 0 1 0 0 0 Delaware 0 0 0 3 0 1 0 0 0 Erie 6 41 342 3 27 7 Franklin 0 0 0 26 0 2 0 0 Franklin 0 0 0 0 0 0 0 0 0 Franklin 0 0 0 0 0 0 0 0 0 Franklin 0 0 0 0 0 0 0 0 0 Franklin 0 0 0 0 0 0 0 0 0 Hamilton 0 0 0 0 0 0 0 0 0 Hamilton 0 0 0 0 0 0 0 0 0 0 Hamilton 0 0 0 0 0 0 0 0 0 0 Hamilton 0 0 0 0 0 0 0 0 0 0 Hamilton 0 0 0 0 0 0 0 0 0 0 0 Haringston 0 1 1 9 0 0 0 0 Morroomy 1 1 9 0 0 0 0 Morroomy 0 1 9 9 0 0 0 0 Morroomy 0 0 0 0 0 0 0 0 0 0 Morroomy 0 0 0 0 0 0 0 0 0 0 0 0 Morroomy 0 0 0 0 0 0 0 0 0 0 0 0 0 0 0 0 0 0 0 | | | | | | | |
| Rest of State 39 665 2,986 25 281 63 Albany 0 31 108 1 144 3 Allegany 0 1 1 2 0 0 1 1 Broome 0 24 58 0 2 0 0 Catigratugus 0 1 1 12 0 0 0 0 Catigratugus 1 1 3 11 0 0 0 0 0 Catyuga 0 0 0 2 0 0 0 0 0 Charimung 1 1 3 11 0 0 0 0 0 Charimung 0 1 3 44 0 0 1 1 1 1 Charimung 0 0 1 1 1 1 0 0 0 0 0 Charimung 0 0 0 1 1 1 1 0 0 0 0 0 Charimung 0 0 0 0 1 1 1 0 0 0 0 0 Charimung 0 0 0 0 0 0 0 0 1 1 0 1 1 0 0 Charimung 0 0 0 0 0 0 0 0 0 0 0 0 0 0 0 0 0 0 0 | | | • | - | · · | | |
| Albany | - | | | - | | | |
| Allegany Broome O Cattaraugus O O Cattaraugus O Catyaga O Chautauqua O Chenung O Chenung O Chenung O Chenung O Chenung O O Chenung O Chenung O Columbia O Columbia O Columbia O Columbia O Cotland O O O Cotland O O Cotland O Cot | | | | | | | |
| Broome | | | | | | | |
| Cayuga | Broome | | | 58 | | | 0 |
| Chautauqua 1 9 111 0 0 0 1 1 1 1 1 1 1 1 1 1 1 1 1 | | | | | | | |
| Chenango | | | 9 | | | | |
| Clinton | | | | | | | |
| Columbia 0 1 11 0 | | | | | | | |
| Delaware | Columbia | | 1 | 11 | | | 0 |
| Dutchess 0 | | | | | | | |
| Essex | Dutchess | 0 | 2 | 18 | 0 | 1 | 0 |
| Franklin | | _ | 41 | | | | |
| Fulton | | | | | | | |
| Greene | | 0 | 0 | 1 | 0 | 1 | 0 |
| Hamilton | | | | | | | 0 |
| Jefferson Color | | | | | | | 0 |
| Lewis 0 0 2 0 0 0 0 Livingston 0 1 9 0 0 0 Madison 0 1 9 0 0 0 Montgomery 0 1 2 0 0 0 Montgomery 0 1 2 0 0 0 Nassau 1 29 199 5 48 15 Niagara 1 19 71 0 11 3 Oneida 3 5 46 0 1 0 Onondaga 3 19 392 1 38 7 Ontario 0 3 16 0 4 0 Orange 0 3 27 1 5 1 Orleans 0 0 13 0 1 0 Oswego 0 2 4 0 | | | - | | | | |
| Livingston 0 1 9 0 0 0 Madison 0 1 0 0 0 0 Montopomery 0 1 2 0 0 0 Nassau 1 29 199 5 48 15 Niagara 1 19 71 0 11 3 Oneida 3 5 46 0 1 0 Onondaga 3 19 392 1 38 7 Ontario 0 3 16 0 4 0 Orange 0 3 27 1 5 1 Orleans 0 0 13 0 1 0 Orleans 0 0 0 1 0 0 Otsego 0 2 4 0 2 0 Otsego 0 0 0 0 0 | | | | | | | |
| Monroe 11 364 716 12 28 7 Montgomery 0 1 2 0 0 0 Nassau 1 29 199 5 48 15 Niagara 1 19 71 0 11 3 Oneida 3 5 46 0 1 0 Onnodaga 3 19 392 1 38 7 Ontario 0 3 16 0 4 0 Orange 0 3 27 1 5 1 Orleans 0 0 3 27 1 5 1 Orleans 0 0 2 4 0 2 0 Otsego 0 0 0 0 0 0 0 0 0 0 0 0 0 0 0 0 0 0 0 < | Livingston | | | | | | 0 |
| Montgomery Nassau 0 1 2 0 0 0 Niagara 1 19 71 0 11 3 Oneida 3 5 46 0 1 0 Onnondaga 3 19 392 1 38 7 Ontario 0 3 16 0 4 0 Orange 0 3 27 1 5 1 Orleans 0 0 0 13 0 1 0 Oswego 0 2 4 0 2 0 0 Otsego 0 | | | | | | | 0 7 |
| Niagara 1 1 19 71 0 111 3 Oneida 3 5 46 0 1 1 0 Onondaga 3 19 392 1 388 7 Ontario 0 3 16 0 4 0 Orange 0 3 27 1 5 1 Orleans 0 0 0 13 0 1 0 0 Oswego 0 0 2 4 0 0 2 0 Otsego 0 0 0 0 0 0 0 0 0 0 Putnam 0 0 0 0 0 0 0 0 0 Rensselaer 0 2 26 0 1 0 Rockland 0 1 12 0 2 0 St. Lawrence 0 1 1 49 0 6 1 Saratoga 0 0 0 5 0 0 0 Schenectady 0 8 23 0 5 1 Schoharie 0 0 0 0 0 0 0 0 0 Schuyler 0 1 6 0 0 0 Seneca 0 0 0 2 1 1 1 0 Suffolk 7 30 386 0 45 10 Sulfluvan 0 2 1 1 1 1 0 Outsed 0 0 0 0 0 0 0 Outsed 0 0 0 0 0 0 0 0 Outsed 0 0 0 0 0 0 0 0 0 Outsed 0 0 0 0 0 0 0 0 0 0 0 Outsed 0 0 0 0 0 0 0 0 0 0 0 0 Outsed 0 0 0 0 0 0 0 0 0 0 0 0 Outsed 0 0 0 0 0 0 0 0 0 0 0 0 0 0 Outsed 0 0 0 0 0 0 0 0 0 0 0 0 0 0 0 0 0 0 0 | Montgomery | 0 | 1 | 2 | 0 | 0 | 0 |
| Oneida 3 5 46 0 1 0 Onnondaga 3 19 392 1 38 7 Ontario 0 3 16 0 4 0 Orange 0 3 27 1 5 1 Orleans 0 0 0 13 0 1 0 Oswego 0 2 4 0 2 0 Oswego 0 0 0 0 0 0 0 Otsego 0 | | | _ | | | | |
| Onondaga 3 19 392 1 38 7 Ontario 0 3 16 0 4 0 Orange 0 0 3 27 1 5 1 Orleans 0 0 0 13 0 1 0 Orleans 0 0 0 13 0 1 0 Oswego 0 2 4 0 2 0 Otsego 0 0 0 0 0 0 0 Putnam 0 0 0 0 0 0 0 0 Putnam 0 | Niagara Oneida | | | | | | |
| Orange 0 3 27 1 5 1 Orleans 0 0 13 0 1 0 Oswego 0 0 0 0 2 0 Otsego 0 0 0 0 0 0 0 Putnam 0 | Onondaga | 3 | 19 | 392 | 1 | 38 | 7 |
| Orleans 0 0 13 0 1 0 Oswego 0 2 4 0 2 0 Otsego 0 0 0 0 0 0 Putnam 0 0 0 0 0 0 0 Rensselaer 0 2 26 0 1 0 0 0 0 0 Rensselaer 0 1 12 0 2 0 <td></td> <td></td> <td></td> <td></td> <td></td> <td></td> <td></td> | | | | | | | |
| Otsego 0 <td></td> <td></td> <td></td> <td></td> <td></td> <td></td> <td></td> | | | | | | | |
| Putnam 0 0 0 0 0 0 Rensselaer 0 2 26 0 1 0 Rockland 0 1 12 0 2 0 St.Lawrence 0 1 49 0 6 1 Saratoga 0 0 5 0 0 0 Schenectady 0 8 23 0 5 1 Schoharie 0 0 0 0 0 0 0 Schoharie 0 <t< td=""><td></td><td></td><td></td><td></td><td></td><td></td><td></td></t<> | | | | | | | |
| Rockland 0 1 12 0 2 0 St.Lawrence 0 1 49 0 6 1 Saratoga 0 0 5 0 0 0 Schenectady 0 8 23 0 5 1 Schoharie 0 0 0 0 0 0 0 Schuyler 0 1 6 0 0 0 0 Schuyler 0 1 6 0 | | | | | | | 0 |
| St.Lawrence 0 1 49 0 6 1 Saratoga 0 0 0 5 0 0 0 Schenectady 0 8 23 0 5 1 Schoharie 0 0 0 0 0 0 Schoharie 0 1 6 0 0 0 Schuyler 0 1 6 0 0 0 Seneca 0 0 2 0 0 0 Steuben 2 1 13 0 1 0 Suffolk 7 30 386 0 45 10 Sullivan 0 2 11 1 0 0 0 Tioga 0 0 7 0 0 0 0 Tompkins 1 1 8 0 0 0 0 Warren 0 <td></td> <td></td> <td></td> <td></td> <td></td> <td></td> <td></td> | | | | | | | |
| Schenectady 0 8 23 0 5 1 Schoharie 0 0 0 0 0 0 0 Schuyler 0 1 6 0 0 0 0 Seneca 0 0 2 0 0 0 0 0 Steuben 2 1 13 0 1 0 | | | | | | | |
| Schoharie 0 0 0 0 0 0 Schuyler 0 1 6 0 0 0 Seneca 0 0 2 0 0 0 Steuben 2 1 13 0 1 0 Suffolk 7 30 386 0 45 10 Sullivan 0 2 11 1 0 0 Tioga 0 0 7 0 0 0 Tompkins 1 1 8 0 0 0 Ulster 0 2 3 0 1 0 Warren 0 0 2 0 0 0 Wayne 0 1 11 0 1 0 Westchester 3 38 218 1 18 6 Wyoming 0 1 6 0 7 | | | | 5 | | 0 | |
| Schuyler 0 1 6 0 0 0 Seneca 0 0 2 0 0 0 Steuben 2 1 13 0 1 0 Suffolk 7 30 386 0 45 10 Sullivan 0 2 11 1 0 0 Tioga 0 0 7 0 0 0 Tompkins 1 1 8 0 0 0 Ulster 0 2 3 0 1 0 Warren 0 2 0 0 0 0 Wayne 0 1 11 0 2 0 Westchester 3 38 218 1 18 6 Wyoming 0 1 6 0 7 0 | • | | | | | | |
| Seneca 0 0 2 0 0 0 Steuben 2 1 13 0 1 0 Suffolk 7 30 386 0 45 10 Sullivan 0 2 11 1 0 0 Tioga 0 0 7 0 0 0 Tompkins 1 1 8 0 0 0 Ulster 0 2 3 0 1 0 Warren 0 0 2 0 0 0 Wayne 0 1 11 0 2 0 Westchester 3 38 218 1 18 6 Wyoming 0 1 6 0 7 0 | | | | | | | |
| Suffolk 7 30 386 0 45 10 Sullivan 0 2 11 1 0 0 Tioga 0 0 7 0 0 0 Tompkins 1 1 8 0 0 0 Ulster 0 2 3 0 1 0 Warren 0 0 2 0 0 0 Washington 0 3 1 0 2 0 Wayne 0 1 11 0 1 0 Westchester 3 38 218 1 18 6 Wyoming 0 1 6 0 7 0 | Seneca | 0 | 0 | 2 | 0 | 0 | 0 |
| Sullivan 0 2 11 1 0 0 Tioga 0 0 7 0 0 0 Tompkins 1 1 8 0 0 0 Ulster 0 2 3 0 1 0 Warren 0 0 2 0 0 0 Washington 0 3 1 0 2 0 Wayne 0 1 11 0 1 0 Westchester 3 38 218 1 18 6 Wyoming 0 1 6 0 7 0 | | | | | | | |
| Tompkins 1 1 8 0 0 0 Ulster 0 2 3 0 1 0 Warren 0 0 2 0 0 0 Washington 0 3 1 0 2 0 Wayne 0 1 11 0 1 0 Westchester 3 38 218 1 18 6 Wyoming 0 1 6 0 7 0 | Sullivan | 0 | 2 | 11 | 1 | 0 | 0 |
| Ulster 0 2 3 0 1 0 Warren 0 0 2 0 0 0 Washington 0 3 1 0 2 0 Wayne 0 1 11 0 1 0 Westchester 3 38 218 1 18 6 Wyoming 0 1 6 0 7 0 | Tioga Tompkins | | - | | | | |
| Warren 0 0 2 0 0 0 Washington 0 3 1 0 2 0 Wayne 0 1 11 0 1 0 Westchester 3 38 218 1 18 6 Wyoming 0 1 6 0 7 0 | Ulster | | 2 | 3 | | | 0 |
| Wayne 0 1 11 0 1 0 Westchester 3 38 218 1 18 6 Wyoming 0 1 6 0 7 0 | Warren | | 0 | | | | 0 |
| Westchester 3 38 218 1 18 6 Wyoming 0 1 6 0 7 0 | | | | | | | |
| Wyoming 0 1 6 0 7 0 Vates 0 0 0 0 0 0 0 | Westchester | 3 | 38 | 218 | 1 | 18 | 6 |
| | Wyoming Yates | 0 | 1 0 | 6 0 | 0 | 7 | 0 |

NEW YORK STATE OFFICE OF TEMPORARY AND DISABILITY ASSISTANCE

Total Temporary Assistance Administrative Hearings - Issues Affirmed July 2002 - June 2003

| | | - | W(| ork Activities Rela | ted | |
|-------------------------|-------------|------------------|-----------|---------------------|--------------------------|------------|
| | | Sanction Related | | | Work Ex | emptions |
| | | | | Work | Disability Screening/ | Other |
| | | Drug/ | Work | Supportive | Work | Work |
| Local District | Eligibility | Alcohol | General | Services | Exemptions | Exemptions |
| New York State | 19 | 919 | 4,291 | 47 | 838 | 277 |
| New York City | 8 | 529 | 2,693 | 38 | 733 | 254 |
| Rest of State | 11 | 390 | 1,598 | 9 | 105 | 23 |
| Albany | 0 | 23 | 63 | 0 | 8 | 0 |
| Allegany Broome | 0 | 0 17 | 0 43 | 0 | 0 1 | 0 1 |
| Cattaraugus | ő | 1 | 9 | ő | Ö | Ö |
| Cayuga | 0 | 0 | 2 | 0 | 0 | 0 |
| Chamuna | 0 | 8 1 | 4 27 | 0 | 0 | 0 |
| Chemung Chenango | 0 | 2 | 11 | 0 | 1 | 0 0 |
| Clinton | 0 | 0 | 2 | 0 | 1 | 0 |
| Columbia | 0 | 0 | 10 | 0 | 1 | 0 |
| Cortland Delaware | 0 | 0 0 | 4 5 | 0 | 0 1 | 0 0 |
| Dutchess | 0 | 2 | 16 | 0 | 2 | 0 |
| Erie | 2 | 18 | 140 | 0 | 5 | 1 |
| Essex | 0 | 1 | 2 | 0 | 0 | 0 |
| Franklin Fulton | 0 | 0 0 | 17 1 | 0 | 1 0 | 0 0 |
| Genesee | o o | 0 | 4 | o o | 1 | 0 |
| Greene | 0 | 0 | 0 | 0 | 0 | 0 |
| Hamilton Herkimer | 0 | 0 2 | 0 0 | 0 | 0 2 | 0 0 |
| Jefferson | 0 | 5 | 22 | 0 | 0 | 0 |
| Lewis | 0 | 0 | 2 | 0 | 0 | 0 |
| Livingston Madison | 0 | 1 1 | 1 0 | 0 | 0 | 0 0 |
| Monroe | 2 | 206 | 299 | 6 | 1 | 3 |
| Montgomery | 0 | 2 | 2 | 0 | 0 | 0 |
| Nassau | 1 | 11 | 105 | 2 | 24 | 7 |
| Niagara Oneida | 0 2 | 10 4 | 27 39 | 0 | 3 1 | 1 0 |
| Onondaga | 2 | 8 | 266 | 1 | 9 | 4 |
| Ontario | 0 | 2 | 11 | 0 | 2 | 0 |
| Orange Orleans | 0 | 0 1 | 19 4 | 0 | 3 0 | 1 0 |
| Oswego | 0 | 2 | 6 | 0 | 1 | 0 |
| Otsego | 0 | 0 | 0 | 0 | 0 | 0 |
| Putnam | 0 | 0 | 0 | 0 | 0 | 0 |
| Rensselaer Rockland | 0 | 2 0 | 14 9 | 0 | 0 1 | 0 0 |
| St.Lawrence | 0 | 1 | 43 | 0 | 5 | 1 |
| Saratoga Schenectady | 0 | 0 8 | 0 12 | 0 0 | 0 4 | 0 1 |
| Schoharie | 0 | 0 | 0 | 0 | 0 | 0 |
| Schuyler | 0 | 1 | 4 | 0 | 0 | 0 |
| Seneca | 0 | 0 | 1 | 0 | 0 | 0 |
| Steuben | 0 | 1 | 3 | 0 | 1 | 0 |
| Suffolk Sullivan | 0 | 15 1 | 183 11 | 0 | 16 0 | 0 0 |
| Tioga | ő | 0 | 2 | 0 | 0 | Ö |
| Tompkins | 1 | 1 | 6 | 0 | 0 | 0 |
| Ulster Warren | 0 | 1 0 | 2 2 | 0 | 1 0 | 0 0 |
| Washington | 0 | 4 | 2 | 0 | 1 | 0 |
| Wayne | 0 | 1 | 5 | 0 | 1 | 0 |
| Westchester Wyoming | 1 0 | 25 1 | 133 3 | 0 | 5 2 | 3 0 |
| Yates | ő | Ö | 0 | ő | 0 | 0 |

NEW YORK STATE OFFICE OF TEMPORARY AND DISABILITY ASSISTANCE

Total Temporary Assistance Administrative Hearings - Issues Reversed July 2002 - June 2003

| | | | Wo | ork Activities Relat | ted | |
|------------------------|-------------|------------------|---------|----------------------|--------------------------|------------|
| | | Sanction Related | | | | emptions |
| | | | | Work | Disability Screening/ | Other |
| | | Drug/ | Work | Supportive | Work | Work |
| Local District | Eligibility | Alcohol | General | Services | Exemptions | Exemptions |
| New York State | 198 | 1,453 | 9,423 | 1,001 | 1,223 | 537 |
| New York City | 194 | 1,403 | 9,073 | 997 | 1,198 | 532 |
| Rest of State | 4 | 50 | 350 | 4 | 25 | 5 |
| Albany | 0 0 | 0 0 | 5 2 | 0 0 | 2 1 | 1 |
| Allegany Broome | 0 | 1 | 3 | 0 | 0 | 0 0 |
| Cattaraugus | 0 | 0 | 1 | 0 | 0 | 0 |
| Cayuga | 0 | 0 | 0 | 0 | 0 | 0 |
| Chautauqua Chemung | 0 0 | 1 0 | 3 6 | 0 0 | 0 0 | 0 0 |
| Chenango | Ö | Ö | 0 | Ö | 0 | 0 |
| Clinton | 0 | 0 | 0 | 0 | 0 | 0 |
| Columbia Cortland | 0 0 | 1 0 | 0 0 | 0 | 0 0 | 0 0 |
| Delaware | 0 | 0 | 0 | 0 | 0 | 0 |
| Dutchess | 0 | 0 | 6 | Ö | 0 | 0 |
| Erie | 0 | 5 | 66 | 1 | 7 | 2 |
| Essex Franklin | 0 | 0 | 0 | 0 | 0 | 0 |
| Fulton | 0 | 0 | 0 | 0 | 0 0 | 0 0 |
| Genesee | 0 | 0 | 1 | 0 | 0 | 0 |
| Greene | 0 | 0 | 0 | 0 | 0 | 0 |
| Hamilton Herkimer | 0 | 0 0 | 0 1 | 0 0 | 0 0 | 0 0 |
| Jefferson | 0 | 2 | 4 | 0 | 0 | 0 |
| Lewis | 0 | 0 | 0 | 0 | 0 | 0 |
| Livingston Madison | 0 | 0 0 | 2 0 | 0 0 | 0 0 | 0 0 |
| Monroe | 1 | 26 | 75 | 1 | 4 | 0 |
| Montgomery | 0 | 0 | 1 | 0 | 0 | 0 |
| Nassau | 0 | 4 | 21 | 1 | 3 | 1 |
| Niagara Oneida | 1 1 | 4 0 | 11 2 | 0 0 | 2 0 | 0 0 |
| Onondaga | Ö | 1 | 15 | 0 | 2 | 1 |
| Ontario | 0 | 0 | 1 | 0 | 0 | 0 |
| Orange Orleans | 0 0 | 1 0 | 2 2 | 0 | 0 | 0 0 |
| Oswego | 0 | 0 | 0 | 0 | 0 0 | 0 |
| Otsego | 0 | 0 | 0 | 0 | 0 | 0 |
| Putnam | 0 | 0 | 0 | 0 | 0 | 0 |
| Rensselaer Rockland | 0 | 0 0 | 8 0 | 0 0 | 1 0 | 0 0 |
| St.Lawrence | ő | ő | Ő | Ö | Ő | ő |
| Saratoga | 0 | 0 | 2 | 0 | 0 | 0 |
| Schenectady | 0 | 0 | 6 | 0 | 0 | 0 |
| Schoharie Schuyler | 0 | 0 0 | 0 2 | 0 0 | 0 0 | 0 0 |
| Seneca | Õ | Ö | 0 | Ö | Ö | Ö |
| Steuben | 0 | 0 | 2 | 0 | 0 | 0 |
| Suffolk Sullivan | 1 0 | 2 0 | 68 1 | 0 0 | 1 0 | 0 0 |
| Tioga | 0 | 0 | 2 | 0 | 0 | 0 |
| Tompkins | 0 | 0 | 1 | 0 | 0 | 0 |
| Ulster Warren | 0 | 0 | 0 0 | 0 0 | 0 | 0 0 |
| warren Washington | 0 | 0 0 | 1 | 0 | 0 0 | 0 |
| Wayne | 0 | 0 | 2 | 0 | 0 | 0 |
| Westchester | 0 | 2 | 23 | 1 | 1 | 0 |
| Wyoming Yates | 0 0 | 0 0 | 2 0 | 0 0 | 1 0 | 0 0 |

NEW YORK STATE OFFICE OF TEMPORARY AND DISABILITY ASSISTANCE

Total Temporary Assistance Administrative Hearings - Issues Withdrawn July 2002 - June 2003

| | | July 2 | 2002 - Julie 200 W | ork Activities Rela | ted | |
|-------------------------------|-------------|------------------|-----------------------|---------------------|------------|------------|
| | | Sanction Related | | | Work Ex | emptions |
| | | | | | Disability | |
| | | | | Work | Screening/ | Other |
| Land District | | Drug/ | Work | Supportive | Work | Work |
| Local District New York State | Eligibility | Alcohol | General | Services | Exemptions | Exemptions |
| | 143 | 1,214 | 13,619 | 80 | 178 | 88 |
| New York City | 128 | 1,050 | 12,876 | 72 | 97 | 67 |
| Rest of State | 15 | 164 | 743 | 8 | 81 | 21 |
| Albany | 0 | 9 | 25 | 1 | 3 | 2 |
| Allegany Broome | 0 0 | 1 1 | 0 2 | 0 0 | 0 0 | 0 0 |
| Cattaraugus | Ö | 0 | 0 | Ö | Ö | Ö |
| Cayuga | 0 | 0 | 0 | 0 | 0 | 0 |
| Chautauqua | 1 0 | 1 | 0 | 0 0 | 0 0 | 0 |
| Chemung Chenango | 0 | 0 0 | 8 0 | 0 | 0 | 1 0 |
| Clinton | Ö | Ö | Ö | Ö | Ö | Ö |
| Columbia | 0 | 0 | 0 | 0 | 0 | 0 |
| Cortland Delaware | 0 0 | 0 0 | 0 0 | 0 0 | 0 0 | 0 0 |
| Dutchess | 0 | 0 | 0 | 0 | 0 | 0 |
| Erie | 0 | 16 | 108 | 2 | 5 | 3 |
| Essex | 0 | 0 | 0 | 0 | 0 | 0 |
| Franklin | 0 | 0 | 0 | 0 | 0 | 0 |
| Fulton Genesee | 0 0 | 0 0 | 0 0 | 0 0 | 0 0 | 0 0 |
| Greene | 0 | 0 | 0 | 0 | 1 | 0 |
| Hamilton | 0 | 0 | 0 | 0 | 0 | 0 |
| Herkimer | 0 | 0 | 0 | 0 | 0 | 0 |
| Jefferson Lewis | 0 0 | 1 0 | 7 0 | 0 0 | 0 0 | 0 0 |
| Livingston | 0 | 0 | 2 | Ö | Ö | 0 |
| Madison | 0 | 0 | 0 | 0 | 0 | 0 |
| Monroe Montgomery | 5 0 | 94 0 | 268 0 | 3 0 | 14 0 | 2 0 |
| Nassau | 0 | 9 | 59 | 1 | 9 | 5 |
| Niagara | 0 | 3 | 22 | 0 | 4 | 1 |
| Oneida | 0 | 1 | 6 | 0 | 0 | 0 |
| Onondaga | 1 | 11 | 88 | 0 | 16 | 1 |
| Ontario Orange | 0 | 0 0 | 0 4 | 0 0 | 0 2 | 0 0 |
| Orleans | 0 | 0 | 0 | 0 | 0 | Ö |
| Oswego | 0 | 0 | 0 | 0 | 1 | 0 |
| Otsego Putnam | 0 0 | 0 0 | 0 0 | 0 0 | 0 0 | 0 0 |
| Rensselaer | 0 | 0 | 3 | 0 | 0 | 0 |
| Rockland | 0 | 0 | 3 | 0 | 1 | 0 |
| St.Lawrence | 0 0 | 0 0 | 4 1 | 0 0 | 2 0 | 0 0 |
| Saratoga Schenectady | 0 | 1 | 3 | 0 | 1 | 0 |
| Schoharie | 0 | 0 | 0 | 0 | 0 | 0 |
| Schuyler | 0 | 0 | Ö | 0 | Ő | 0 |
| Seneca | 0 | 0 | 0 | 0 | 0 | 0 |
| Steuben Suffolk | 2 5 | 0 9 | 2 94 | 0 0 | 0 17 | 0 5 |
| Sullivan | 0 | 3 | 2 | 1 | 0 | 0 |
| Tioga | 0 | 0 | 0 | 0 | 0 | 0 |
| Tompkins | 0 | 0 | 0 | 0 | 0 | 0 |
| Ulster Warren | 0 0 | 0 0 | 0 0 | 0 0 | 0 0 | 0 0 |
| Washington | Ő | Ö | 0 | 0 | 0 | 0 |
| Wayne | 0 | 0 | 0 | 0 | 0 | 0 |
| Westchester Wyoming | 1 0 | 4 0 | 32 0 | 0 0 | 5 0 | 1 0 |
| Yates | 0 | 0 | 0 | 0 | 0 | 0 |
| | | | | | | |

NEW YORK STATE OFFICE OF TEMPORARY AND DISABILITY ASSISTANCE

Total Temporary Assistance Administrative Hearings - Agency Correct When Made July 2002 - June 2003

| | | - | We We | ork Activities Rela | ted | |
|-------------------------|-------------|------------------|---------|---------------------|--------------------------|------------|
| | | Sanction Related | | | | emptions |
| | | | | Work | Disability Screening/ | Other |
| | | Drug/ | Work | Supportive | Work | Work |
| Local District | Eligibility | Alcohol | General | Services | Exemptions | Exemptions |
| New York State | 7 | 182 | 1,231 | 0 | 133 | 22 |
| New York City | 5 | 152 | 1,043 | 0 | 113 | 20 |
| Rest of State | 2 | 30 | 188 | 0 | 20 | 2 |
| Albany | 0 | 0 | 4 | 0 | 0 | 0 |
| Allegany | 0 | 0 | 0 | 0 | 0 | 0 |
| Broome Cattaraugus | 0 0 | 2 0 | 4 2 | 0 0 | 0 0 | 0 |
| Cayuga | Ö | Ö | 0 | Ö | 0 | 0 |
| Chautauqua | 0 | 0 | 2 | 0 | 0 | 0 |
| Chemung Chenango | 0 0 | 0 0 | 5 5 | 0 | 1 0 | 0 0 |
| Clinton | Ő | Ő | 0 | Ő | Ö | 0 |
| Columbia | 0 | 0 | 2 | 0 | 0 | 0 |
| Cortland Delaware | 0 0 | 0 0 | 0 0 | 0 | 0 0 | 0 0 |
| Dutchess | 0 | 0 | 0 | 0 | 0 | 0 |
| Erie | 1 | 0 | 15 | 0 | 3 | 0 |
| Essex | 0 | 0 | 0 | 0 | 0 | 0 |
| Franklin Fulton | 0 0 | 0 0 | 2 0 | 0 | 0 0 | 0 0 |
| Genesee | Ő | Ő | 0 | Ő | 0 | 0 |
| Greene | 0 | 0 | 0 | 0 | 0 | 0 |
| Hamilton Herkimer | 0 0 | 0 0 | 0 1 | 0 | 0 0 | 0 0 |
| Jefferson | Ő | Ő | 2 | ő | Ő | 0 |
| Lewis | 0 | 0 | 0 | 0 | 0 | 0 |
| Livingston Madison | 0 0 | 0 0 | 0 0 | 0 | 0 0 | 0 0 |
| Monroe | 0 | 19 | 34 | Ő | 3 | 0 |
| Montgomery Nassau | 0 0 | 0 2 | 0 10 | 0 | 0 4 | 0 1 |
| | - | | | | | |
| Niagara Oneida | 0 0 | 3 0 | 1 0 | 0 | 2 0 | 0 |
| Onondaga | 0 | 0 | 23 | 0 | 1 | 0 |
| Ontario | 0 | 0 | 2 | 0 | 0 | 0 |
| Orange Orleans | 0 0 | 1 0 | 1 2 | 0 | 0 0 | 0 0 |
| Oswego | 0 | 0 | 0 | 0 | 0 | 0 |
| Otsego Putnam | 0 0 | 0 0 | 0 0 | 0 0 | 0 0 | 0 0 |
| Rensselaer | 0 | 0 | 1 | 0 | 0 | 0 |
| Rockland | 0 | 1 | 0 | 0 | 0 | 0 |
| St.Lawrence Saratoga | 0 0 | 0 0 | 3 2 | 0 0 | 0 0 | 0 0 |
| Schenectady | 0 | 0 | 2 | 0 | 0 | 0 |
| Schoharie | 0 | 0 | 0 | 0 | 0 | 0 |
| Schuyler | 0 | 0 | 0 | 0 | 0 | 0 |
| Seneca Steuben | 0 0 | 0 0 | 0 1 | 0 0 | 0 0 | 0 0 |
| Suffolk | 1 | 1 | 31 | 0 | 1 | 1 |
| Sullivan | 0 | 0 | 0 | 0 | 0 | 0 |
| Tioga Tompkins | 0 0 | 0 0 | 1 2 | 0 0 | 0 0 | 0 0 |
| Ulster | 0 | 0 | 1 | 0 | 0 | 0 |
| Warren | 0 | 0 | 0 | 0 | 0 | 0 |
| Washington Wayne | 0 0 | 0 0 | 0 2 | 0 0 | 0 0 | 0 0 |
| Westchester | 0 | 1 | 22 | 0 | 3 | 0 |
| Wyoming | 0 | 0 | 3 | 0 | 2 | 0 |
| Yates | 0 | 0 | 0 | 0 | 0 | 0 |

NEW YORK STATE OFFICE OF TEMPORARY AND DISABILITY ASSISTANCE

Total Temporary Assistance Administrative Hearings - Other Disposition July 2002 - June 2003

| | | | Wo | ork Activities Rela | | |
|-------------------------|-------------|------------------|---------|------------------------|--------------------|---------------|
| | | Sanction Related | | | | emptions |
| | | | | | Disability | 0.1 |
| | | Drug/ | Work | Work | Screening/ Work | Other Work |
| Local District | Eligibility | Alcohol | General | Supportive Services | Exemptions | Exemptions |
| New York State | 33 | 84 | 2,033 | 162 | 670 | 559 |
| | | 61 | 1,881 | | | |
| New York City | 27 | _ | · | 159 | 613 | 545 |
| Rest of State | 6 | 23 | 152 | 3 | 57 | 14 |
| Albany | 0 | 1 | 7 | 0 | 1 | 0 |
| Allegany Broome | 0 0 | 0 0 | 0 4 | 0 | 0 | 0 |
| Cattaraugus | ő | Ö | 0 | ő | ő | ő |
| Cayuga | 0 | 0 | 0 | 0 | 0 | 0 |
| Chautauqua | 0 | 0 0 | 0 2 | 0 | 0 | 0 0 |
| Chemung Chenango | 0 | 0 | 1 | 0 | 0 | 1 |
| Clinton | 0 | 0 | 0 | 0 | 0 | 0 |
| Columbia | 0 | 0 | 2 | 0 | 0 | 0 |
| Cortland Delaware | 0 | 0 0 | 0 0 | 0 | 0 | 0 0 |
| Dutchess | ő | Ö | 0 | ő | ő | ő |
| Erie | 2 | 1 | 21 | 0 | 6 | 1 |
| Essex | 0 | 0 | 0 | 0 | 0 | 0 |
| Franklin | 0 | 0 | 0 | 0 | 0 | 0 |
| Fulton Genesee | 0 0 | 0 0 | 0 1 | 0 | 1 0 | 0 |
| Greene | 0 | 0 | 0 | 0 | 0 | 0 |
| Hamilton | 0 | 0 | 0 | 0 | 0 | 0 |
| Herkimer | 0 | 0 | 0 | 0 | 0 | 0 |
| Jefferson Lewis | 0 0 | 1 0 | 0 0 | 0 | 0 | 0 |
| Livingston | ő | Ő | 0 | Ő | Ő | ő |
| Madison | 0 | 0 | 0 | 0 | 0 | 0 |
| Monroe Montgomery | 3 0 | 14 0 | 47 0 | 2 0 | 7 0 | 2 0 |
| Nassau | 0 | 2 | 5 | 0 | 8 | 1 |
| Niagara | 0 | 0 | 3 | 0 | 2 | 1 |
| Oneida | Ö | ő | 1 | Ő | 0 | Ö |
| Onondaga | 0 | 0 | 16 | 0 | 14 | 2 |
| Ontario Orange | 0 | 0 1 | 2 2 | 0 1 | 1 0 | 0 0 |
| Orleans | 0 | 0 | 2 | 0 | 0 | 0 |
| Oswego | 0 | 0 | 0 | 0 | 0 | 0 |
| Otsego | 0 | 0 | 0 | 0 | 0 | 0 |
| Putnam Rensselaer | 0 | 0 0 | 0 0 | 0 | 0 | 0 |
| Rockland | 0 | Ö | 0 | 0 | 0 | 0 |
| St.Lawrence | 0 | 0 | 3 | 0 | 0 | 0 |
| Saratoga Schenectady | 0 | 0 0 | 0 0 | 0 | 0 | 0 0 |
| • | | _ | - | | | |
| Schoharie Schuyler | 0 0 | 0 | 0 0 | 0 | 0 | 0 |
| Seneca | ő | ő | ő | Ő | Ő | ő |
| Steuben | 0 | 0 | 1 | 0 | 0 | 0 |
| Suffolk Sullivan | 0 | 0 0 | 25 0 | 0 | 11 0 | 4 0 |
| Tioga | 0 | 0 | 0 | 0 | 0 | 0 |
| Tompkins | 0 | 0 | 0 | 0 | 0 | 0 |
| Ulster | 0 | 1 | 0 | 0 | 0 | 0 |
| Warren Washington | 0 0 | 0 0 | 0 0 | 0 | 0 1 | 0 0 |
| Wayne | 0 | 0 | 0 | 0 | 0 | 0 |
| Westchester | 1 | 2 | 7 | 0 | 4 | 2 |
| Wyoming Yates | 0 | 0 0 | 0 0 | 0 0 | 1 0 | 0 0 |
| rates | U | U | U | U | U | U |

NEW YORK STATE OFFICE OF TEMPORARY AND DISABILITY ASSISTANCE

Family Assistance Program
Administrative Hearings - Hearings Requested
July 2002 - June 2003

| | Work Activities Related | | | | | |
|-------------------------|---------------------------|---------|-----------|--------------------|----------------------------------|---------------|
| | Sanction Related Work Exe | | | | | emptions |
| | | Drug/ | Work | Work Supportive | Disability Screening/ Work | Other Work |
| Local District | Eligibility | Alcohol | General | Services | Exemptions | Exemptions |
| New York State | 821 | 1,767 | 35,103 | 1,895 | 1,547 | 2,243 |
| New York City | 730 | 949 | 31,887 | 1,854 | 1,341 | 2,177 |
| Rest of State | 91 | 818 | 3,216 | 41 | 206 | 66 |
| Albany Allegany | 0 | 17 2 | 72 4 | 1 0 | 6 0 | 6 0 |
| Broome | 0 | 35 | 36 | 0 | 3 | 0 |
| Cattaraugus | 0 | 2 1 | 11 | 0 | 0 | 0 |
| Cayuga Chautauqua | 0 2 | 16 | 9 8 | 0 | 3 1 | 0 0 |
| Chemung | 0 | 4 | 85 | 0 | 3 | 1 |
| Chenango Clinton | 0 | 3 2 | 9 5 | 0 | 1 0 | 1 0 |
| Columbia | 0 | 1 | 11 | 0 | 0 | 0 |
| Cortland Delaware | 0 | 0 0 | 10 0 | 0 | 1 0 | 0 0 |
| Dutchess | 0 | 2 | 24 | 0 | 0 | 2 |
| Erie | 17 | 75 | 490 | 7 | 29 | 7 |
| Essex Franklin | 0 | 1 0 | 2 6 | 0 | 0 | 0 0 |
| Fulton | 0 | 1 | 5 | 0 | 0 | 0 |
| Genesee Greene | 0 | 1 0 | 3 1 | 0 | 0 1 | 0 0 |
| Hamilton | 0 | 0 | 0 | 0 | Ö | 0 |
| Herkimer Jefferson | 0 | 0 10 | 5 33 | 0 | 0 | 0 1 |
| Lewis | 0 | 0 | 1 | 0 | 0 | 0 |
| Livingston Madison | 0 | 0 2 | 18 0 | 0 | 0 | 2 1 |
| Monroe | 22 | 459 | 799 | 21 | 21 | 10 |
| Montgomery Nassau | 0 | 0 15 | 3 155 | 0 3 | 0 27 | 0 6 |
| Niagara | 3 | 31 | 105 | 1 | 14 | 5 |
| Oneida | 5 | 8 | 35 | 0 | 1 | 0 |
| Onondaga Ontario | 3 0 | 10 1 | 409 10 | 2 0 | 22 1 | 7 1 |
| Orange | 2 | 6 | 34 | 1 | 9 | 0 |
| Orleans Oswego | 0 2 | 0 8 | 21 29 | 0 | 1 4 | 0 0 |
| Otsego | 0 | 0 | 1 | 0 | 0 | 0 |
| Putnam Rensselaer | 0 2 | 1 1 | 2 32 | 0 | 0 1 | 0 |
| Rensselaei Rockland | 0 | 1 | 32 8 | 0 | 2 | 0 1 |
| St.Lawrence | 1 | 4 | 41 | 0 | 3 | 1 |
| Saratoga Schenectady | 0 | 0 10 | 2 16 | 0 1 | 1 2 | 0 0 |
| Schoharie | 0 | 0 | 0 | 0 | 0 | 0 |
| Schuyler | 0 | 0 | 6 | 0 | 0 | 0 |
| Seneca Steuben | 0 4 | 0 3 | 2 38 | 0 | 0 1 | 0 0 |
| Suffolk | 16 | 22 | 413 | 1 | 25 | 6 |
| Sullivan Tioga | 1 0 | 0 0 | 14 9 | 1 0 | 0 | 0 0 |
| Tompkins | 1 | 12 | 11 | 0 | 1 | 1 |
| Ulster Warren | 0 | 8 0 | 7 0 | 0 | 1 0 | 1 0 |
| Washington | 1 | 1 | 9 | 0 | 4 | 1 |
| Wayne Westchester | 1 8 | 2 40 | 3 148 | 0 2 | 0 15 | 1 4 |
| Wyoming | 0 | 0 | 4 | 0 | 2 | 0 |
| Yates | 0 | 0 | 2 | 0 | 0 | 0 |

NEW YORK STATE OFFICE OF TEMPORARY AND DISABILITY ASSISTANCE

Family Assistance Program Administrative Hearings - Hearings Held July 2002 - June 2003

| | Work Activities Related | | | | | |
|-------------------------|------------------------------|---------|----------|--------------------|----------------------------------|---------------|
| | Sanction Related Work Exempt | | | | | emptions |
| | | Drug/ | Work | Work Supportive | Disability Screening/ Work | Other Work |
| Local District | Eligibility | Alcohol | General | Services | Exemptions | Exemptions |
| New York State | 385 | 921 | 18,463 | 1,148 | 885 | 1,132 |
| New York City | 349 | 528 | 16,951 | 1,129 | 786 | 1,101 |
| Rest of State | 36 | 393 | 1,512 | 19 | 99 | 31 |
| Albany Allegany | 0 | 12 1 | 28 0 | 0 | 4 0 | 1 0 |
| Broome | Ő | 21 | 19 | 0 | 1 | Ö |
| Cattaraugus Cayuga | 0 0 | 0 0 | 6 2 | 0 | 0 | 0 0 |
| Cayuga Chautauqua | 1 | 5 | 0 | 0 | 0 | 0 |
| Chemung | 0 | 3 | 21 | 0 | 1 | 1 |
| Chenango Clinton | 0 | 1 0 | 6 0 | 0 | 1 0 | 1 0 |
| Columbia | 0 | 0 | 6 | 0 | 0 | 0 |
| Cortland Delaware | 0 | 0 0 | 4 0 | 0 | 0 | 0 0 |
| Dutchess | 0 | 0 | 7 | 0 | 0 | 0 |
| Erie | 4 | 24 | 222 | 3 | 15 | 4 |
| Essex Franklin | 0 | 1 0 | 0 4 | 0 | 0 | 0 0 |
| Fulton | 0 | 0 | 1 | 0 | 0 | 0 |
| Genesee Greene | 0 0 | 0 0 | 3 0 | 0 | 0 | 0 0 |
| Hamilton | 0 | 0 | 0 | 0 | ő | Ö |
| Herkimer Jefferson | 0 0 | 0 7 | 2 18 | 0 | 0 | 0 0 |
| Lewis | ő | Ó | 0 | ő | ő | Ö |
| Livingston Madison | 0 0 | 0 0 | 3 0 | 0 | 0 | 0 0 |
| Monroe | 11 | 242 | 428 | 10 | 13 | 5 |
| Montgomery Nassau | 0 1 | 0 6 | 1 93 | 0 | 0 16 | 0 6 |
| Niagara | 1 | 11 | 48 | 0 | 3 | 1 |
| Oneida | 3 | 3 | 20 | 0 | 0 | 0 |
| Onondaga Ontario | 2 0 | 7 1 | 184 8 | 1 0 | 12 1 | 4 0 |
| Orange | 0 | 0 | 6 | 0 | 3 | 0 |
| Orleans Oswego | 0 0 | 0 1 | 11 2 | 0 | 1 0 | 0 0 |
| Otsego | 0 | 0 | 0 | 0 | 0 | 0 |
| Putnam Rensselaer | 0 | 0 1 | 0 11 | 0 | 0 1 | 0 0 |
| Rockland | 0 | 1 | 5 | 0 | 0 | 0 |
| St.Lawrence Saratoga | 0 | 1 0 | 16 0 | 0 0 | 3 0 | 1 0 |
| Schenectady | 0 | 3 | 7 | 0 | 2 | 0 |
| Schoharie | 0 | 0 | 0 | 0 | 0 | 0 |
| Schuyler Seneca | 0 0 | 0 0 | 6 2 | 0 0 | 0 0 | 0 0 |
| Steuben | 2 | 1 | 7 | 0 | 0 | 0 |
| Suffolk | 7 | 11 | 207 | 0 | 14 | 4 |
| Sullivan Tioga | 0 0 | 0 0 | 10 5 | 1 0 | 0 | 0 0 |
| Tompkins | 1 | 1 | 2 | 0 | 0 | 0 |
| Ulster Warren | 0 0 | 2 0 | 1 0 | 0 | 0 | 0 0 |
| Washington | 0 | 1 | 1 | 0 | 1 | 0 |
| Wayne Westchester | 0 3 | 1 24 | 0 76 | 0 1 | 0 4 | 0 3 |
| Wyoming | 0 | 0 | 3 | 0 | 3 | 0 |
| Yates | 0 | 0 | 0 | 0 | 0 | 0 |

NEW YORK STATE OFFICE OF TEMPORARY AND DISABILITY ASSISTANCE

Family Assistance Program Administrative Hearings - Issues Affirmed July 2002 - June 2003

| | 1 | July 2 | 2002 - Julie 200 We | ork Activities Rela | ted | |
|-------------------------|-------------|------------------|------------------------|---------------------|----------------------------------|---------------|
| | | Sanction Related | | | Work Ex | emptions |
| | | Drug/ | Work | Work Supportive | Disability Screening/ Work | Other Work |
| Local District | Eligibility | Alcohol | General | Services | Exemptions | Exemptions |
| New York State | 18 | 323 | 2,381 | 39 | 239 | 192 |
| New York City | 8 | 87 | 1,625 | 32 | 208 | 181 |
| Rest of State | 10 | 236 | 756 | 7 | 31 | 11 |
| Albany | 0 | 10 | 15 | 0 | 1 | 0 |
| Allegany Broome | 0 | 0 14 | 0 17 | 0 | 0 | 0 1 |
| Cattaraugus | 0 | 0 | 4 | 0 | 0 | 0 |
| Cayuga Chautauqua | 0 | 0 4 | 2 0 | 0 | 0 | 0 0 |
| Chemung | 0 | 1 | 13 | 0 | 0 | 0 |
| Chenango Clinton | 0 | 1 0 | 5 0 | 0 | 1 0 | 0 0 |
| Columbia | 0 | 0 | 2 | 0 | 0 | 0 |
| Cortland Delaware | 0 0 | 0 0 | 4 0 | 0 | 0 | 0 0 |
| Dutchess | 0 | 0 | 8 | 0 | 0 | 0 |
| Erie | 2 | 12 | 82 | 0 | 2 | 0 |
| Essex Franklin | 0 0 | 1 0 | 0 2 | 0 | 0 | 0 0 |
| Fulton | 0 | 0 | 1 | 0 | 0 | 0 |
| Genesee Greene | 0 | 0 0 | 3 0 | 0 | 1 0 | 0 0 |
| Hamilton | 0 | 0 | 0 | ő | ő | Ö |
| Herkimer Jefferson | 0 | 2 3 | 0 16 | 0 | 0 | 0 0 |
| Lewis | 0 | 0 | 0 | 0 | 0 | 0 |
| Livingston Madison | 0 0 | 0 0 | 1 0 | 0 | 0 | 0 0 |
| Monroe | 2 | 137 | 180 | 5 | ő | 2 |
| Montgomery Nassau | 0 | 0 3 | 1 48 | 0 1 | 0 8 | 0 3 |
| Niagara | 0 | 7 | 20 | 0 | 0 | 0 |
| Oneida | 2 | 3 | 13 | 0 | 0 | 0 |
| Onondaga Ontario | 1 0 | 4 1 | 112 7 | 1 0 | 4 0 | 2 0 |
| Orange | 0 | 0 | 4 | 0 | 3 | 0 |
| Orleans Oswego | 0 0 | 0 1 | 4 2 | 0 | 0 | 0 0 |
| Otsego | 0 | 0 | 0 | 0 | 0 | 0 |
| Putnam Rensselaer | 0 0 | 0 1 | 0 6 | 0 | 0 | 0 0 |
| Rockland | 0 | Ö | 4 | 0 | 0 | ő |
| St.Lawrence Saratoga | 0 0 | 1 0 | 11 0 | 0 | 3 0 | 1 0 |
| Schenectady | 0 | 4 | 4 | 0 | 1 | 0 |
| Schoharie | 0 | 0 | 0 | 0 | 0 | 0 |
| Schuyler Seneca | 0 | 0 0 | 4 1 | 0 | 0 0 | 0 0 |
| Steuben | 0 | 1 | 2 | 0 | 0 | 0 |
| Suffolk Sullivan | 0 0 | 7 0 | 92 8 | 0 | 4 0 | 0 0 |
| Tioga | 0 | 0 | 2 | 0 | 0 | 0 |
| Tompkins | 1 | 1 1 | 3 | 0 | 0 | 0 |
| Ulster Warren | 0 0 | 0 | 1 0 | 0 | 0 | 0 0 |
| Washington | 0 | 2 | 1 | 0 | 0 | 0 |
| Wayne Westchester | 0 1 | 1 13 | 0 48 | 0 0 | 0 1 | 0 2 |
| Wyoming | 0 | 0 | 3 | 0 | 2 | 0 |
| Yates | 0 | 0 | 0 | 0 | 0 | 0 |

NEW YORK STATE OFFICE OF TEMPORARY AND DISABILITY ASSISTANCE

Family Assistance Program
Administrative Hearings - Issues Reversed
July 2002 - June 2003

| | Work Activities Related | | | | | |
|-------------------------|---------------------------------|---------|---------|--------------------|----------------------------------|---------------|
| | Sanction Related Work Exemption | | | | | emptions |
| | | Drug/ | Work | Work Supportive | Disability Screening/ Work | Other Work |
| Local District | Eligibility | Alcohol | General | Services | Exemptions | Exemptions |
| New York State | 182 | 272 | 5,475 | 933 | 333 | 419 |
| New York City | 178 | 248 | 5,291 | 930 | 324 | 417 |
| Rest of State | 4 | 24 | 184 | 3 | 9 | 2 |
| Albany Allegany | 0 0 | 0 0 | 1 0 | 0 | 1 0 | 1 0 |
| Broome | 0 | 1 | 2 | 0 | 0 | 0 |
| Cattaraugus | 0 | 0 | 1 | 0 | 0 | 0 |
| Cayuga Chautauqua | 0 0 | 0 0 | 0 0 | 0 | 0 | 0 |
| Chemung | 0 | 0 | 4 | 0 | 0 | 0 |
| Chenango Clinton | 0 0 | 0 0 | 0 0 | 0 | 0 | 0 |
| Columbia | 0 | 0 | 0 | 0 | 0 | 0 |
| Cortland Delaware | 0 | 0 0 | 0 0 | 0 | 0 | 0 |
| Dutchess | 0 | 0 | 1 | 0 | 0 | 0 |
| Erie | 0 | 2 | 37 | 1 | 4 | 1 |
| Essex Franklin | 0 | 0 0 | 0 0 | 0 | 0 | 0 |
| Fulton | 0 | 0 | 0 | 0 | 0 | 0 |
| Genesee Greene | 0 0 | 0 0 | 0 0 | 0 | 0 | 0 |
| Hamilton | ő | 0 | Ő | 0 | ő | ő |
| Herkimer Jefferson | 0 | 0 1 | 1 2 | 0 | 0 | 0 |
| Lewis | ő | Ö | 0 | ő | ő | Ö |
| Livingston Madison | 0 0 | 0 | 0 | 0 | 0 | 0 |
| Monroe | 1 | 14 | 44 | 1 | 1 | Ö |
| Montgomery Nassau | 0 | 0 1 | 0 9 | 0 | 0 | 0 |
| Niagara | 1 | 3 | 6 | 0 | 1 | 0 |
| Oneida | 1 | 0 | 2 | 0 | 0 | 0 |
| Onondaga Ontario | 0 0 | 0 0 | 10 1 | 0 | 0 | 0 |
| Orange | 0 | 0 | 2 | 0 | 0 | 0 |
| Orleans Oswego | 0 0 | 0 0 | 2 0 | 0 | 0 | 0 |
| Otsego | 0 | 0 | 0 | 0 | 0 | 0 |
| Putnam Rensselaer | 0 | 0 0 | 0 4 | 0 | 0 1 | 0 |
| Rockland | 0 | 0 | 0 | 0 | 0 | 0 |
| St.Lawrence Saratoga | 0 | 0 0 | 0 0 | 0 | 0 | 0 |
| Schenectady | 0 | 0 | 3 | 0 | 0 | 0 |
| Schoharie | 0 | 0 | 0 | 0 | 0 | 0 |
| Schuyler Seneca | 0 0 | 0 0 | 2 0 | 0 | 0 0 | 0 0 |
| Steuben | 0 | 0 | 0 | 0 | 0 | 0 |
| Suffolk | 1 | 1 | 42 | 0 | 1 | 0 |
| Sullivan Tioga | 0 0 | 0 0 | 1 0 | 0 | 0 | 0 |
| Tompkins | 0 | 0 | 0 | 0 | 0 | 0 |
| Ulster Warren | 0 0 | 0 0 | 0 0 | 0 | 0 | 0 |
| Washington | 0 | 0 | 1 | 0 | 0 | 0 |
| Wayne Westchester | 0 0 | 0 1 | 0 6 | 0 1 | 0 0 | 0 |
| Wyoming | 0 | 0 | 0 | 0 | 0 | 0 |
| Yates | 0 | 0 | 0 | 0 | 0 | 0 |

NEW YORK STATE OFFICE OF TEMPORARY AND DISABILITY ASSISTANCE

Family Assistance Program Administrative Hearings - Issues Withdrawn July 2002 - June 2003

| | 1 | July 2 | 2002 - Julie 200 We | ork Activities Rela | ted | |
|-------------------------|-------------|------------------|------------------------|---------------------|----------------------------------|---------------|
| | | Sanction Related | | | Work Ex | emptions |
| | | Drug/ | Work | Work Supportive | Disability Screening/ Work | Other Work |
| Local District | Eligibility | Alcohol | General | Services | Exemptions | Exemptions |
| New York State | 141 | 242 | 8,717 | 69 | 63 | 56 |
| New York City | 126 | 153 | 8,310 | 63 | 31 | 46 |
| Rest of State | 15 | 89 | 407 | 6 | 32 | 10 |
| Albany | 0 | 3 1 | 7 | 0 | 1 | 0 |
| Allegany Broome | 0 | 1 | 0 2 | 0 | 0 0 | 0 0 |
| Cattaraugus | 0 | 0 | 0 | 0 | 0 | 0 |
| Cayuga Chautauqua | 0 | 0 1 | 0 0 | 0 | 0 | 0 0 |
| Chemung | 0 | 0 | 1 | 0 | 0 | 1 |
| Chenango Clinton | 0 | 0 0 | 0 0 | 0 | 0 0 | 0 0 |
| Columbia | 0 | 0 | 0 | 0 | 0 | 0 |
| Cortland Delaware | 0 0 | 0 0 | 0 0 | 0 | 0 | 0 0 |
| Dutchess | 0 | 0 | 0 | 0 | 0 | 0 |
| Erie | 0 | 9 | 78 | 2 | 3 | 2 |
| Essex Franklin | 0 0 | 0 0 | 0 0 | 0 | 0 | 0 0 |
| Fulton | 0 | 0 | 0 | 0 | 0 | 0 |
| Genesee Greene | 0 | 0 0 | 0 0 | 0 | 0 0 | 0 0 |
| Hamilton | 0 | 0 | 0 | 0 | 0 | 0 |
| Herkimer Jefferson | 0 | 0 1 | 0 0 | 0 | 0 0 | 0 0 |
| Lewis | 0 | 0 | 0 | 0 | 0 | 0 |
| Livingston Madison | 0 | 0 0 | 0 0 | 0 | 0 | 0 0 |
| Monroe | 5 | 63 | 154 | 2 | 8 | 1 |
| Montgomery Nassau | 0 | 0 2 | 0 32 | 0 1 | 0 3 | 0 2 |
| Niagara | 0 | 0 | 18 | 0 | 1 | 0 |
| Oneida | 0 | 0 | 4 | 0 | 0 | 0 |
| Onondaga Ontario | 1 0 | 3 0 | 44 0 | 0 | 6 0 | 1 0 |
| Orange | 0 | 0 | 0 | 0 | 0 | 0 |
| Orleans Oswego | 0 0 | 0 0 | 0 0 | 0 | 0 0 | 0 0 |
| Otsego | 0 | 0 | 0 | 0 | 0 | 0 |
| Putnam Rensselaer | 0 0 | 0 0 | 0 0 | 0 | 0 | 0 0 |
| Rockland | 0 | 0 | 1 | 0 | 0 | 0 |
| St.Lawrence Saratoga | 0 0 | 0 0 | 3 0 | 0 | 1 0 | 0 0 |
| Schenectady | Ö | Ö | Ö | 0 | 1 | Ö |
| Schoharie | 0 | 0 | 0 | 0 | 0 | 0 |
| Schuyler Seneca | 0 | 0 0 | 0 0 | 0 | 0 0 | 0 0 |
| Steuben | 2 | 0 | 2 | 0 | 0 | 0 |
| Suffolk Sullivan | 5 0 | 2 0 | 47 2 | 0 1 | 5 0 | 2 0 |
| Tioga | 0 | 0 | 0 | 0 | 0 | 0 |
| Tompkins Ulster | 0 0 | 0 0 | 0 0 | 0 | 0 0 | 0 0 |
| Warren | 0 | 0 | 0 | 0 | 0 | 0 |
| Washington Wayne | 0 0 | 0 0 | 0 0 | 0 | 0 0 | 0 0 |
| Westchester | 1 | 3 | 12 | 0 | 3 | 1 |
| Wyoming Yates | 0 0 | 0 0 | 0 0 | 0 0 | 0 0 | 0 0 |
| 1 0103 | U | U | U | <u> </u> | ı | U |

NEW YORK STATE OFFICE OF TEMPORARY AND DISABILITY ASSISTANCE

Family Assistance Program
Administrative Hearings - Agency Correct When Made
July 2002 - June 2003

| | | July . | 2002 - Julie 200 W | ork Activities Rela | ted | |
|------------------------|-------------|------------------|-----------------------|------------------------|--------------------|--------------------|
| | | Sanction Related | | | Work Ex | emptions |
| | | | | 1 | Disability | |
| | | D / | 10/ · · · · | Work | Screening/ | Other |
| Local District | Eligibility | Drug/ Alcohol | Work General | Supportive Services | Work Exemptions | Work Exemptions |
| New York State | 7 | 182 | 1,231 | 0 | 133 | 22 |
| | 5 | 152 | 1,043 | 0 | 113 | 20 |
| New York City | | | | | | |
| Rest of State | 2 | 30 | 188 | 0 | 20 | 2 |
| Albany Allegany | 0 | 0 0 | 4 0 | 0 | 0 | 0 0 |
| Broome | 0 | 2 | 4 | | | 0 |
| Cattaraugus | 0 | 0 | 2 | 0 | 0 | 0 |
| Cayuga | 0 | 0 0 | 0 2 | 0 | 0 | 0 |
| Chautauqua Chemung | 0 | 0 | 5 | 0 | 1 | 0 |
| Chenango | 0 | 0 | 5 | 0 | 0 | Ö |
| Clinton | 0 | 0 | 0 | 0 | 0 | 0 |
| Columbia Cortland | 0 | 0 0 | 2 0 | 0 | 0 | 0 |
| Delaware | Ő | Ő | 0 | Ö | Ö | ő |
| Dutchess | 0 | 0 | 0 | 0 | 0 | 0 |
| Erie | 1 | 0 | 15 | 0 | 3 | 0 |
| Essex | 0 | 0 | 0 | 0 | 0 | 0 |
| Franklin Fulton | 0 | 0 0 | 2 0 | 0 | 0 | 0 |
| Genesee | 0 | 0 | 0 | 0 | 0 | 0 |
| Greene | 0 | 0 | 0 | 0 | 0 | 0 |
| Hamilton Herkimer | 0 | 0 0 | 0 1 | 0 | 0 | 0 |
| Jefferson | Ö | Ő | 2 | Ö | Ö | Ö |
| Lewis | 0 | 0 | 0 | 0 | 0 | 0 |
| Livingston Madison | 0 | 0 0 | 0 0 | 0 | 0 | 0 0 |
| Monroe | o o | 19 | 34 | 0 | 3 | o o |
| Montgomery | 0 | 0 | 0 | 0 | 0 | 0 |
| Nassau | 0 | 2 | 10 | 0 | 4 | 1 |
| Niagara Oneida | 0 | 3 0 | 1 0 | 0 | 2 0 | 0 |
| Oneida Onondaga | 0 | 0 | 23 | 0 | 1 | 0 |
| Ontario | 0 | 0 | 2 | 0 | 0 | 0 |
| Orange Orleans | 0 | 1 0 | 1 2 | 0 | 0 | 0 |
| Oswego | 0 | 0 | 0 | 0 | 0 | 0 |
| Otsego | 0 | 0 | 0 | 0 | 0 | 0 |
| Putnam | 0 | 0 | 0 | 0 | 0 | 0 |
| Rensselaer Rockland | 0 | 0 1 | 1 0 | 0 | 0 | 0 |
| St.Lawrence | 0 | 0 | 3 | 0 | 0 | 0 |
| Saratoga | 0 | 0 | 2 | 0 | 0 | 0 |
| Schenectady | 0 | 0 | 2 | 0 | 0 | 0 |
| Schoharie | 0 | 0 | 0 0 | 0 | 0 | 0 |
| Schuyler Seneca | 0 | 0 | 0 | | | 0 |
| Steuben | 0 | 0 | 1 | 0 | 0 | 0 |
| Suffolk | 1 | 1 | 31 | 0 | 1 | 1 |
| Sullivan Tioga | 0 | 0 0 | 0 1 | 0 | 0 | 0 0 |
| Tompkins | 0 | 0 | 2 | 0 | 0 | 0 |
| Ulster | 0 | 0 | 1 | 0 | 0 | 0 |
| Warren Washington | 0 | 0 0 | 0 0 | 0 | 0 | 0 0 |
| Wayne | 0 | 0 | 2 | o o | 0 | 0 |
| Westchester | 0 | 1 | 22 | 0 | 3 | 0 |
| Wyoming Yates | 0 | 0 0 | 3 0 | 0 | 2 0 | 0 0 |
| 1 4103 | U | U | U | | | · · · · |

NEW YORK STATE OFFICE OF TEMPORARY AND DISABILITY ASSISTANCE

Family Assistance Program
Administrative Hearings - Other Disposition
July 2002 - June 2003

| | Work Activities Related | | | | | |
|-------------------------------|----------------------------------|---------|---------|--------------------|----------------------------------|---------------|
| | Sanction Related Work Exemptions | | | | | emptions |
| | | Drug/ | Work | Work Supportive | Disability Screening/ Work | Other Work |
| Local District New York State | Eligibility | Alcohol | General | Services | Exemptions | Exemptions |
| | 28 | 31 | 1,179 | 137 | 216 | 441 |
| New York City | 24 | 14 | 1,078 | 135 | 195 | 432 |
| Rest of State | 4 | 17 | 101 | 2 | 21 | 9 |
| Albany Allegany | 0 0 | 0 0 | 1 0 | 0 | 1 0 | 0 0 |
| Broome | 0 | 0 | 0 | 0 | 0 | 0 |
| Cattaraugus Cayuga | 0 0 | 0 0 | 0 0 | 0 | 0 | 0 0 |
| Chautauqua | 0 | 0 | 0 | 0 | 0 | 0 |
| Chemung | 0 | 0 | 2 | 0 | 0 | 0 |
| Chenango Clinton | 0 0 | 0 0 | 0 0 | 0 | 0 | 1 0 |
| Columbia | 0 | 0 | 2 | 0 | 0 | 0 |
| Cortland Delaware | 0 | 0 0 | 0 0 | 0 | 0 | 0 0 |
| Dutchess | 0 | 0 | 0 | 0 | 0 | 0 |
| Erie | 0 | 0 | 18 | 0 | 4 | 1 |
| Essex Franklin | 0 | 0 0 | 0 0 | 0 | 0 | 0 0 |
| Fulton | 0 | 0 | 0 | 0 | 0 | 0 |
| Genesee Greene | 0 0 | 0 0 | 1 0 | 0 | 0 | 0 0 |
| Hamilton | Ő | Ő | Ő | ő | ő | Ö |
| Herkimer Jefferson | 0 0 | 0 1 | 0 0 | 0 0 | 0 0 | 0 0 |
| Lewis | 0 | 0 | 0 | 0 | 0 | 0 |
| Livingston Madison | 0 0 | 0 0 | 0 0 | 0 | 0 | 0 0 |
| Monroe | 3 | 13 | 36 | 0 2 | 1 | 2 |
| Montgomery Nassau | 0 0 | 0 0 | 0 2 | 0 0 | 0 4 | 0 1 |
| Niagara | 0 | 0 | | | 1 | |
| Oneida | 0 | 0 | 2 1 | 0 | 0 | 1 0 |
| Onondaga | 0 | 0 | 10 | 0 | 3 | 1 |
| Ontario Orange | 0 0 | 0 0 | 2 0 | 0 | 1 0 | 0 0 |
| Orleans | 0 | 0 | 2 | 0 | 0 | 0 |
| Oswego Otsego | 0 | 0 | 0 0 | 0 | 0 | 0 0 |
| Putnam | 0 | 0 | 0 | 0 | 0 | 0 |
| Rensselaer Rockland | 0 0 | 0 0 | 0 0 | 0 | 0 | 0 0 |
| St.Lawrence | ő | Ő | 3 | ő | ő | Ö |
| Saratoga Schenectady | 0 | 0 0 | 0 0 | 0 | 0 | 0 0 |
| Schoharie | 0 | 0 | 0 | 0 | 0 | 0 |
| Schuyler | 0 | 0 | 0 | 0 | 0 | 0 |
| Seneca | 0 | 0 | 0 | 0 | 0 | 0 |
| Steuben Suffolk | 0 0 | 0 0 | 0 19 | 0 | 0 5 | 0 2 |
| Sullivan | 0 | 0 | 0 | 0 | 0 | 0 |
| Tioga Tompkins | 0 0 | 0 0 | 0 0 | 0 0 | 0 0 | 0 0 |
| Ulster | 0 | 1 | 0 | 0 | 0 | 0 |
| Warren Washington | 0 0 | 0 0 | 0 0 | 0 | 0 1 | 0 0 |
| Wayne | 0 | 0 | 0 | 0 | 0 | 0 |
| Westchester Wyoming | 1 0 | 2 0 | 0 0 | 0 | 0 | 0 0 |
| Yates | ő | ő | ő | ő | ő | Ő |

NEW YORK STATE OFFICE OF TEMPORARY AND DISABILITY ASSISTANCE

Safety Net Assistance Program Administrative Hearings - Hearings Requested July 2002 - June 2003

| | | July A | 2002 - June 200 | | 4 o d | |
|--|---|---|--|---|--|--|
| | | Sanction Related | VV | ork Activities Rela | | emptions |
| Local District | Eligibility | Drug/ Alcohol | Work General | Work Supportive Services | Disability Screening/ Work Exemptions | Other Work Exemptions |
| New York State | 62 | 5,411 | 23,112 | 194 | 3,757 | 739 |
| New York City | 53 | 4,850 | 20,056 | 183 | 3,379 | 678 |
| Rest of State | 9 | 561 | 3,056 | 11 | 378 | 61 |
| Albany Allegany Broome Cattaraugus Cayuga | 0 0 0 0 | 43 1 10 1 0 | 142 9 91 13 2 | 2 0 0 0 0 | 15 2 3 0 | 4 0 0 0 0 |
| Chautauqua Chemung Chenango Clinton Columbia Cortland Delaware Dutchess Erie | 0 0 0 0 0 0 0 0 | 11 1 2 2 3 2 1 6 46 | 41 67 21 1 17 2 5 39 235 | 0 0 0 0 0 0 0 0 | 4 0 1 1 2 0 1 3 28 | 0 0 0 0 0 0 1 0 3 |
| Essex Franklin Fulton Genesee Greene Hamilton Herkimer Jefferson Lewis Livingston Madison Monroe Montgomery Nassau | 0 0 0 0 0 0 1 0 0 0 0 | 0 1 0 1 0 0 1 8 2 1 1 210 5 36 | 5 38 4 9 0 1 1 23 2 8 2 573 5 196 | 0 0 0 0 0 0 0 0 0 0 3 | 0 1 2 3 1 1 2 0 0 0 0 28 0 | 0 0 0 0 0 0 0 0 1 0 5 0 |
| Niagara Oneida Onondaga Ontario Orange Orleans Oswego Otsego Putnam Rensselaer Rockland St.Lawrence Saratoga Schenectady | 0 0 2 0 0 0 0 0 0 0 | 12 6 33 2 5 3 0 1 4 2 3 0 9 | 77 59 330 20 59 11 13 0 5 30 19 82 4 33 | 0 0 1 0 1 0 0 0 0 0 0 | 13 3 34 3 11 2 3 2 0 0 6 12 1 6 | 5 0 3 0 2 0 0 0 0 0 2 1 0 4 |
| Schoharie Schuyler Seneca Steuben Suffolk Sullivan Tioga Tompkins Ulster Warren Washington Wayne Westchester Wyoming Yates | 0 0 0 0 1 0 0 0 0 0 1 1 0 | 0 1 1 38 3 0 1 0 1 5 0 31 1 | 1 7 2 37 372 8 10 15 5 2 5 26 270 2 | 0 0 0 0 0 0 0 0 0 | 0 0 0 7 69 0 1 3 0 2 2 30 8 | 0 0 0 10 0 0 0 0 0 0 0 |

NEW YORK STATE OFFICE OF TEMPORARY AND DISABILITY ASSISTANCE

Safety Net Assistance Program Administrative Hearings - Hearings Held July 2002 - June 2003

| | Work Activities Related | | | | | |
|-------------------------|-------------------------|------------------|-----------|------------|--------------------------|------------|
| | | Sanction Related | | | Work Ex | emptions |
| | | | | Work | Disability Screening/ | Other |
| | | Drug/ | Work | Supportive | Work | Work |
| Local District | Eligibility | Alcohol | General | Services | Exemptions | Exemptions |
| New York State | 23 | 2,941 | 12,376 | 117 | 2,176 | 360 |
| New York City | 20 | 2,669 | 10,902 | 111 | 1,994 | 328 |
| Rest of State | 3 | 272 | 1,474 | 6 | 182 | 32 |
| Albany | 0 | 19 | 80 | 1 | 10 | 2 |
| Allegany Broome | 0 0 | 0 3 | 2 39 | 0 | 1 1 | 0 0 |
| Cattaraugus | 0 | 1 | 6 | 0 | 0 | 0 |
| Cayuga Chautauqua | 0 0 | 0 4 | 0 11 | 0 | 0 | 0 0 |
| Chemung | 0 | 0 | 23 | 0 | 0 | 0 |
| Chenango | 0 | 1 | 10 | 0 | 0 | 0 |
| Clinton Columbia | 0 0 | 0 1 | 0 5 | 0 | 1 0 | 0 0 |
| Cortland | ő | 0 | 0 | ő | ő | Ö |
| Delaware | 0 | 0 | 3 | 0 | 1 | 0 |
| Dutchess Erie | 0 2 | 2 17 | 11 120 | 0 | 1 12 | 0 3 |
| Essex | 0 | 0 | 2 | 0 | 0 | 0 |
| Franklin | 0 | 0 | 22 | 0 | 2 | 0 |
| Fulton Genesee | 0 0 | 0 0 | 0 2 | 0 | 1 0 | 0 0 |
| Greene | ő | ő | 0 | ő | 1 | Ö |
| Hamilton | 0 | 0 | 0 | 0 | 0 | 0 |
| Herkimer Jefferson | 0 0 | 0 3 | 0 15 | 0 | 1 0 | 0 0 |
| Lewis | 0 | 0 | 2 | 0 | 0 | 0 |
| Livingston Madison | 0 0 | 1 | 6 0 | 0 | 0 | 0 0 |
| Monroe | 0 | 122 | 288 | 2 | 15 | 2 |
| Montgomery Nassau | 0 0 | 1 23 | 1 106 | 0 2 | 0 32 | 0 9 |
| Nassau Niagara | 0 | 23 8 | 23 | 0 | 8 | 2 |
| Oneida | 0 | 2 | 26 26 | 0 | 1 | 0 |
| Onondaga | 1 | 12 | 208 | 0 | 26 | 3 |
| Ontario Orange | 0 | 2 3 | 8 21 | 0 1 | 3 2 | 0 1 |
| Orleans | ő | Ő | 2 | Ö | 0 | Ö |
| Oswego | 0 | 1 | 2 | 0 | 2 | 0 |
| Otsego Putnam | 0 0 | 0 0 | 0 0 | 0 | 0 | 0 0 |
| Rensselaer | 0 | 1 | 15 | 0 | 0 | 0 |
| Rockland St.Lawrence | 0 0 | 0 0 | 7 33 | 0 | 2 3 | 0 0 |
| Saratoga | 0 | 0 | 5 5 | 0 | 0 | 0 |
| Schenectady | 0 | 5 | 16 | 0 | 3 | 1 |
| Schoharie | 0 | 0 | 0 | 0 | 0 | 0 |
| Schuyler Seneca | 0 0 | 1 0 | 0 0 | 0 | 0 | 0 0 |
| Steuben | 0 | 0 | 6 | 0 | 1 | 0 |
| Suffolk | 0 | 19 | 179 | 0 | 31 | 6 |
| Sullivan Tioga | 0 0 | 2 0 | 1 2 | 0 | 0 | 0 0 |
| Tompkins | 0 | 0 | 6 | 0 | 0 | 0 |
| Ulster Warren | 0 0 | 0 0 | 2 2 | 0 0 | 1 0 | 0 0 |
| Washington | 0 | 2 | 0 | 0 | 1 | 0 |
| Wayne | 0 | 0 | 11 | 0 | 1 | 0 |
| Westchester Wyoming | 0 0 | 14 1 | 142 3 | 0 | 14 4 | 3 0 |
| Yates | 0 | 0 | 0 | Ö | 0 | 0 |

NEW YORK STATE OFFICE OF TEMPORARY AND DISABILITY ASSISTANCE

Safety Net Assistance Program Administrative Hearings - Decisions Affirmed July 2002 - June 2003

| | | July 2 | 2002 - June 200 | 3 ork Activities Relat | end . | |
|--|--|--|---|---|--|---|
| | | Sanction Related | | ork Activities Relat | | emptions |
| Local District | Eligibility | Drug/ Alcohol | Work General | Work Supportive Services | Disability Screening/ Work Exemptions | Other Work Exemptions |
| New York State | 1 | 596 | 1,910 | 8 | 599 | 85 |
| New York City | 0 | 442 | 1,068 | 6 | 525 | 73 |
| Rest of State | 1 | 154 | 842 | 2 | 74 | 12 |
| Albany Allegany Broome Cattaraugus Cayuga Chautauqua Chemung Chenango Clinton Columbia Cortland Delaware Dutchess Erie Essex Franklin Fulton Genesee Greene Hamilton | | 13 0 3 1 0 4 0 1 0 0 0 0 0 0 0 0 0 0 0 0 0 | 48 0 26 5 0 4 14 6 2 8 0 5 8 5 8 2 15 0 1 0 1 0 0 0 1 0 0 0 0 0 1 0 0 0 0 | 0 0 0 0 0 0 0 0 0 0 0 | 7 0 1 0 0 0 0 0 1 1 1 0 1 2 3 0 0 0 0 0 | 0 0 0 0 0 0 0 0 0 0 0 0 0 0 0 |
| Herkimer Jefferson Lewis Livingston Madison Monroe Montgomery Nassau | 0 0 0 0 0 0 | 0 2 0 1 1 69 2 8 | 0 6 2 0 0 119 1 57 | 0 0 0 0 1 0 | 2 0 0 0 1 0 | 0 0 0 0 0 1 0 4 |
| Niagara Oneida Onondaga Ontario Orange Orleans Oswego Otsego Putnam Rensselaer Rockland St.Lawrence Saratoga Schenectady | 0 0 1 0 0 0 0 0 0 0 | 3 1 4 1 0 1 1 0 0 1 0 0 4 | 7 26 154 4 15 0 4 0 0 8 5 32 0 8 | 0 0 0 0 0 0 0 0 0 | 3 1 5 2 0 0 1 0 0 1 2 0 3 | 1 0 2 0 1 0 0 0 0 0 0 |
| Schoharie Schuyler Seneca Steuben Suffolk Sullivan Tioga Tompkins Ulster Warren Washington Wayne Westchester Wyoming Yates | 0 0 0 0 0 0 0 0 | 0 1 0 0 8 1 0 0 0 0 2 0 12 1 0 | 0 0 1 91 3 0 3 1 2 1 5 85 0 | 0 0 0 0 0 0 0 0 0 | 0 0 1 12 0 0 0 1 0 1 1 4 0 | 0 0 0 0 0 0 0 0 0 0 |

NEW YORK STATE OFFICE OF TEMPORARY AND DISABILITY ASSISTANCE

Safety Net Assistance Program Administrative Hearings - Decisions Reversed July 2002 - June 2003

| | Work Activities Related | | | | | |
|-------------------------|----------------------------------|---------|---------|------------|--------------------------|------------|
| | Sanction Related Work Exemptions | | | | | emptions |
| | | | | Work | Disability Screening/ | Other |
| | | Drug/ | Work | Supportive | Work | Work |
| Local District | Eligibility | Alcohol | General | Services | Exemptions | Exemptions |
| New York State | 16 | 1,181 | 3,948 | 68 | 890 | 118 |
| New York City | 16 | 1,155 | 3,782 | 67 | 874 | 115 |
| Rest of State | 0 | 26 | 166 | 1 | 16 | 3 |
| Albany Allegany | 0 | 0 0 | 4 2 | 0 | 1 | 0 |
| Broome | 0 | 0 | 1 | 0 | Ö | 0 |
| Cattaraugus | 0 | 0 | 0 | 0 | 0 | 0 |
| Cayuga Chautauqua | 0 0 | 0 1 | 0 3 | 0 | 0 | 0 |
| Chemung | 0 | 0 | 2 | 0 | 0 | 0 |
| Chenango Clinton | 0 0 | 0 0 | 0 0 | 0 | 0 | 0 |
| Columbia | 0 | 1 | 0 | 0 | 0 | 0 |
| Cortland Delaware | 0 | 0 0 | 0 0 | 0 | 0 | 0 |
| Dutchess | 0 | 0 | 5 | 0 | 0 | 0 |
| Erie | 0 | 3 | 29 | 0 | 3 | 1 |
| Essex Franklin | 0 0 | 0 0 | 0 0 | 0 | 0 | 0 |
| Fulton | 0 | 0 | Ő | 0 | 0 | ő |
| Genesee Greene | 0 | 0 0 | 1 0 | 0 | 0 | 0 |
| Hamilton | 0 | 0 | 0 | 0 | 0 | 0 |
| Herkimer Jefferson | 0 0 | 0 1 | 0 2 | 0 0 | 0 0 | 0 0 |
| Lewis | 0 | 0 | 0 | 0 | 0 | 0 |
| Livingston Madison | 0 0 | 0 0 | 2 0 | 0 | 0 | 0 |
| Monroe | 0 | 12 | 31 | 0 | 3 | 0 |
| Montgomery Nassau | 0 0 | 0 3 | 1 12 | 0 1 | 0 3 | 0 1 |
| Niagara | 0 | 1 | 5 | 0 | 1 | 0 |
| Oneida | 0 | 0 | 0 | 0 | 0 | 0 |
| Onondaga Ontario | 0 0 | 1 0 | 5 0 | 0 0 | 2 0 | 1 0 |
| Orange | 0 | 1 | 0 | 0 | 0 | 0 |
| Orleans | 0 | 0 | 0 | 0 | 0 | 0 |
| Oswego Otsego | 0 | 0 | 0 | 0 | 0 | 0 |
| Putnam | 0 | 0 | 0 | 0 | 0 | 0 |
| Rensselaer Rockland | 0 0 | 0 0 | 4 0 | 0 | 0 | 0 |
| St.Lawrence | 0 | 0 | 0 | 0 | 0 | 0 |
| Saratoga Schenectady | 0 0 | 0 0 | 2 3 | 0 | 0 | 0 |
| Schoharie | 0 | 0 | 0 | 0 | 0 | 0 |
| Schuyler | 0 | 0 | 0 | 0 | 0 | 0 |
| Seneca Steuben | 0 | 0 0 | 0 2 | 0 | 0 | 0 |
| Suffolk | 0 | 1 | 26 | 0 | 0 | 0 |
| Sullivan Tioga | 0 0 | 0 0 | 0 2 | 0 | 0 | 0 |
| Tompkins | 0 | 0 | 1 | 0 | 0 | 0 |
| Ulster Warren | 0 0 | 0 0 | 0 0 | 0 | 0 0 | 0 0 |
| Washington | 0 | 0 | 0 | 0 | 0 | 0 |
| Wayne Westchester | 0 0 | 0 1 | 2 17 | 0 0 | 0 1 | 0 0 |
| Wyoming | 0 | 0 | 2 | 0 | 1 | 0 |
| Yates | 0 | 0 | 0 | 0 | 0 | 0 |

NEW YORK STATE OFFICE OF TEMPORARY AND DISABILITY ASSISTANCE

Safety Net Assistance Program Administrative Hearings - Requests Withdrawn July 2002 - June 2003

| | Work Activities Related | | | | | |
|-------------------------------|-------------------------|------------------|------------------|--------------------|----------------------------------|---------------|
| | | Sanction Related | | | Work Ex | emptions |
| | FI 11 11 | Drug/ | Work | Work Supportive | Disability Screening/ Work | Other Work |
| Local District New York State | Eligibility 2 | Alcohol 972 | General 4,902 | Services 11 | Exemptions 115 | Exemptions 32 |
| | | _ | | | | |
| New York City | 2 | 897 | 4,566 | 9 | 66 | 21 |
| Rest of State | 0 | 75 | 336 | 2 | 49 | 11 |
| Albany Allegany | 0 0 | 6 0 | 18 0 | 1 0 | 2 0 | 2 0 |
| Broome | 0 | 0 | 0 | 0 | 0 | 0 |
| Cattaraugus Cayuga | 0 0 | 0 0 | 0 0 | 0 | 0 | 0 0 |
| Chautauqua | 0 | 0 | 0 | 0 | 0 | 0 |
| Chemung | 0 | 0 | 7 | 0 | 0 | 0 |
| Chenango Clinton | 0 0 | 0 0 | 0 0 | 0 | 0 0 | 0 0 |
| Columbia | 0 | 0 | 0 | 0 | 0 | 0 |
| Cortland Delaware | 0 | 0 0 | 0 0 | 0 | 0 | 0 0 |
| Dutchess | 0 | 0 | 0 | 0 | 0 | 0 |
| Erie | 0 | 7 | 30 | 0 | 2 | 1 |
| Essex Franklin | 0 | 0 0 | 0 0 | 0 | 0 0 | 0 0 |
| Fulton | 0 | 0 | 0 | 0 | 0 | 0 |
| Genesee Greene | 0 0 | 0 0 | 0 0 | 0 | 0 1 | 0 0 |
| Hamilton | Ő | 0 | 0 | ő | Ö | Ö |
| Herkimer Jefferson | 0 0 | 0 0 | 0 7 | 0 0 | 0 0 | 0 0 |
| Lewis | 0 | 0 | 0 | 0 | 0 | 0 |
| Livingston Madison | 0 | 0 0 | 2 0 | 0 | 0 | 0 |
| Monroe | 0 0 | 31 | 114 | 0 1 | 0 6 | 0 1 |
| Montgomery | 0 | 0 | 0 | 0 | 0 | 0 |
| Nassau | 0 | 7 | 27 | 0 | 6 | 3 |
| Niagara Oneida | 0 | 3 1 | 4 2 | 0 | 3 0 | 1 0 |
| Onondaga | 0 | 8 | 44 | 0 | 10 | 0 |
| Ontario Orange | 0 0 | 0 0 | 0 4 | 0 | 0 2 | 0 0 |
| Orleans | 0 | 0 | 0 | 0 | 0 | 0 |
| Oswego Otsego | 0 | 0 | 0 0 | 0 | 1 0 | 0 0 |
| Putnam | 0 | 0 | 0 | 0 | 0 | 0 |
| Rensselaer Rockland | 0 0 | 0 0 | 3 2 | 0 | 0 1 | 0 0 |
| St.Lawrence | 0 | 0 | 1 | 0 | 1 | Ö |
| Saratoga Schenectady | 0 0 | 0 1 | 1 3 | 0 | 0 0 | 0 0 |
| Schoharie | 0 | 0 | 0 | 0 | 0 | 0 |
| Schuyler | 0 | 0 | 0 | 0 | 0 | 0 |
| Seneca | 0 | 0 | 0 | 0 | 0 | 0 |
| Steuben Suffolk | 0 0 | 0 7 | 0 47 | 0 | 0 12 | 0 3 |
| Sullivan | 0 | 3 | 0 | 0 | 0 | 0 |
| Tioga Tompkins | 0 0 | 0 0 | 0 0 | 0 0 | 0 0 | 0 0 |
| Ulster | 0 | 0 | 0 | 0 | 0 | 0 |
| Warren Washington | 0 0 | 0 0 | 0 0 | 0 | 0 0 | 0 0 |
| Wayne | 0 | 0 | 0 | 0 | 0 | 0 |
| Westchester Wyoming | 0 0 | 1 0 | 20 0 | 0 0 | 2 0 | 0 0 |
| Yates | 0 | 0 | 0 | 0 | 0 | 0 |

NEW YORK STATE OFFICE OF TEMPORARY AND DISABILITY ASSISTANCE

Safety Net Assistance Program
Administrative Hearings - Agency Correct When Made
July 2002 - June 2003

| | Work Activities Related | | | | | | | | | |
|-------------------------|-------------------------|------------------|---------|------------|--------------------------|------------|--|--|--|--|
| | | Sanction Related | | | | emptions | | | | |
| | | | | Work | Disability Screening/ | Other | | | | |
| | | Drug/ | Work | Supportive | Work | Work | | | | |
| Local District | Eligibility | Alcohol | General | Services | Exemptions | Exemptions | | | | |
| New York State | 0 | 142 | 620 | 0 | 100 | 5 | | | | |
| New York City | 0 | 129 | 529 | 0 | 86 | 3 | | | | |
| Rest of State | 0 | 13 | 91 | 0 | 14 | 2 | | | | |
| Albany | 0 | 0 | 4 | 0 | 0 | 0 | | | | |
| Allegany Broome | 0 | 0 0 | 0 4 | 0 | 0 | 0 0 | | | | |
| Cattaraugus | ő | Ö | 1 | ő | ő | ő | | | | |
| Cayuga | 0 | 0 | 0 | 0 | 0 | 0 | | | | |
| Chautauqua | 0 | 0 0 | 2 4 | 0 | 0 | 0 | | | | |
| Chemung Chenango | 0 | 0 | 3 | 0 | 0 | 0 0 | | | | |
| Clinton | 0 | 0 | 0 | 0 | 0 | 0 | | | | |
| Columbia | 0 | 0 | 0 | 0 | 0 | 0 | | | | |
| Cortland Delaware | 0 | 0 0 | 0 0 | 0 | 0 | 0 0 | | | | |
| Dutchess | Ö | 0 | 0 | ő | Ö | 0 | | | | |
| Erie | 0 | 0 | 4 | 0 | 1 | 0 | | | | |
| Essex | 0 | 0 | 0 | 0 | 0 | 0 | | | | |
| Franklin Fulton | 0 | 0 0 | 0 0 | 0 | 0 | 0 0 | | | | |
| Genesee | Ő | ő | 0 | ő | Ő | ő | | | | |
| Greene | 0 | 0 | 0 | 0 | 0 | 0 | | | | |
| Hamilton Herkimer | 0 | 0 0 | 0 0 | 0 | 0 | 0 0 | | | | |
| Jefferson | 0 | 0 | 0 | 0 | 0 | 0 | | | | |
| Lewis | 0 | 0 | 0 | 0 | 0 | 0 | | | | |
| Livingston Madison | 0 | 0 0 | 0 | 0 | 0 | 0 0 | | | | |
| Monroe | 0 | 8 | 10 | 0 | 1 | 0 | | | | |
| Montgomery | 0 | 0 | 0 | 0 | 0 | 0 | | | | |
| Nassau | 0 | 2 | 6 | 0 | 3 | 1 | | | | |
| Niagara Oneida | 0 | 1 0 | 1 0 | 0 | 2 0 | 0 0 | | | | |
| Onondaga | ő | ő | 11 | ő | 1 | Ő | | | | |
| Ontario | 0 | 0 | 2 | 0 | 0 | 0 | | | | |
| Orange Orleans | 0 | 1 0 | 0 0 | 0 | 0 | 0 0 | | | | |
| Oswego | 0 | 0 | 0 | 0 | 0 | 0 | | | | |
| Otsego | 0 | 0 | 0 | 0 | 0 | 0 | | | | |
| Putnam Rensselaer | 0 | 0 0 | 0 0 | 0 | 0 | 0 0 | | | | |
| Rockland | 0 | 0 | 0 | 0 | 0 | 0 | | | | |
| St.Lawrence | 0 | 0 | 2 | 0 | 0 | 0 | | | | |
| Saratoga Schenectady | 0 | 0 0 | 2 0 | 0 | 0 | 0 0 | | | | |
| Schoharie | 0 | 0 | 0 | 0 | 0 | 0 | | | | |
| Schuyler | 0 | 0 | 0 | 0 | 0 | 0 | | | | |
| Seneca | 0 | 0 | 2 | 0 | 0 | 0 | | | | |
| Steuben Suffolk | 0 0 | 0 1 | 0 13 | 0 | 0 1 | 0 1 | | | | |
| Sullivan | Ö | 0 | 0 | Ö | 0 | 0 | | | | |
| Tioga | 0 | 0 | 0 | 0 | 0 | 0 | | | | |
| Tompkins Ulster | 0 | 0 0 | 2 1 | 0 | 0 | 0 0 | | | | |
| Warren | 0 | 0 | 0 | 0 | 0 | 0 | | | | |
| Washington | 0 | 0 | 0 | 0 | 0 | 0 | | | | |
| Wayne | 0 | 0 | 2 12 | 0 | 0 | 0 | | | | |
| Westchester Wyoming | 0 | 0 0 | 12 3 | 0 | 3 2 | 0 0 | | | | |
| Yates | 0 | 0 | 0 | 0 | 0 | 0 | | | | |

NEW YORK STATE OFFICE OF TEMPORARY AND DISABILITY ASSISTANCE

Safety Net Assistance Program Administrative Hearings - Other Dispositions July 2002 - June 2003

| Work Activities Related | | | | | | | | | | |
|-------------------------|-------------|------------------|---------|--------------------|--------------------|---------------|--|--|--|--|
| - | | Sanction Related | | | Work Ex | emptions | | | | |
| | | | | NA/ I | Disability | 0.11 | | | | |
| | | Drug/ | Work | Work Supportive | Screening/ Work | Other Work | | | | |
| Local District | Eligibility | Alcohol | General | Services | Exemptions | Exemptions | | | | |
| New York State | 5 | 53 | 854 | 25 | 454 | 118 | | | | |
| New York City | 3 | 47 | 803 | 24 | 418 | 113 | | | | |
| Rest of State | 2 | 6 | 51 | 1 | 36 | 5 | | | | |
| Albany | 0 | 1 | 6 | 0 | 0 | 0 | | | | |
| Allegany | 0 | 0 | 0 | 0 | 0 | 0 | | | | |
| Broome Cattaraugus | 0 | 0 | 4 0 | 0 | 0 | 0 0 | | | | |
| Callaraugus Cayuga | 0 | 0 | 0 | 0 | 0 | 0 | | | | |
| Chautauqua | Ö | 0 | 0 | 0 | 0 | 0 | | | | |
| Chemung | 0 | 0 | 0 | 0 | 0 | 0 | | | | |
| Chenango Clinton | 0 | 0 | 1 0 | 0 | 0 | 0 0 | | | | |
| Columbia | 0 | 0 | 0 | 0 | 0 | 0 | | | | |
| Cortland | 0 | 0 | 0 | 0 | 0 | 0 | | | | |
| Delaware Dutchess | 0 | 0 0 | 0 0 | 0 | 0 | 0 0 | | | | |
| Erie | 2 | 1 | 3 | 0 | 2 | 0 | | | | |
| Essex | 0 | 0 | 0 | 0 | 0 | 0 | | | | |
| Franklin | 0 | 0 | 0 | 0 | 0 | 0 | | | | |
| Fulton | 0 | 0 | 0 | 0 | 1 | 0 | | | | |
| Genesee Greene | 0 | 0 0 | 0 0 | 0 | 0 | 0 0 | | | | |
| Hamilton | 0 | 0 | 0 | 0 | 0 | 0 | | | | |
| Herkimer | 0 | 0 | 0 | 0 | 0 | 0 | | | | |
| Jefferson Lewis | 0 | 0 0 | 0 0 | 0 | 0 | 0 0 | | | | |
| Livingston | Ö | Ő | 0 | Ő | Ő | Ő | | | | |
| Madison | 0 | 0 | 0 | 0 | 0 | 0 | | | | |
| Monroe Montgomery | 0 | 1 0 | 11 0 | 0 | 6 0 | 0 0 | | | | |
| Nassau | 0 | 2 | 3 | 0 | 4 | 0 | | | | |
| Niagara | 0 | 0 | 1 | 0 | 1 | 0 | | | | |
| Oneida | 0 | 0 | 0 | 0 | 0 | 0 | | | | |
| Onondaga Ontario | 0 | 0 0 | 6 0 | 0 | 11 | 1 | | | | |
| Orange | 0 | 1 | 2 | 0 1 | 0 | 0 0 | | | | |
| Orleans | 0 | 0 | 0 | 0 | 0 | 0 | | | | |
| Oswego | 0 | 0 | 0 | 0 | 0 | 0 | | | | |
| Otsego Putnam | 0 | 0 0 | 0 0 | 0 | 0 0 | 0 0 | | | | |
| Rensselaer | 0 | 0 | 0 | 0 | 0 | 0 | | | | |
| Rockland | 0 | 0 | 0 | 0 | 0 | 0 | | | | |
| St.Lawrence Saratoga | 0 | 0 0 | 0 0 | 0 | 0 | 0 0 | | | | |
| Schenectady | ő | Ő | Ő | ő | ő | Ö | | | | |
| Schoharie | 0 | 0 | 0 | 0 | 0 | 0 | | | | |
| Schuyler | 0 | 0 | 0 | 0 | 0 | 0 | | | | |
| Seneca Steuben | 0 | 0 0 | 0 1 | 0 | 0 | 0 0 | | | | |
| Suffolk | 0 | 0 | 6 | 0 | 6 | 2 | | | | |
| Sullivan | 0 | 0 | 0 | 0 | 0 | 0 | | | | |
| Tioga | 0 | 0 | 0 | 0 | 0 | 0 | | | | |
| Tompkins Ulster | 0 | 0 0 | 0 0 | 0 | 0 | 0 0 | | | | |
| Warren | 0 | 0 | 0 | 0 | 0 | 0 | | | | |
| Washington | 0 | 0 | 0 | 0 | 0 | 0 | | | | |
| Wayne Westchester | 0 | 0 0 | 0 7 | 0 | 0 4 | 0 2 | | | | |
| Wyoming | 0 | 0 | 0 | 0 | 1 | 0 | | | | |
| Yates | 0 | 0 | 0 | 0 | 0 | 0 | | | | |

NEW YORK STATE OFFICE OF TEMPORARY AND DISABILITY ASSISTANCE

Administrative Disqualification Hearings Eligibility Hearings July 2002 - June 2003

| | | | odly 2002 oc | 2000 | | | |
|-------------------------|-----------------------|---------------|--------------------|---------------------|--------------------|-------------------|-------------------|
| | Handan. | | 1 | 1 | | Agency | Others |
| Local District | Hearings Requested | Hearings Held | Issues Affirmed | Issues Withdrawn | Issues Reversed | Correct When Made | Other Disposition |
| New York State | 1,383 | 1,185 | 1,010 | 58 | 151 | 0 | 2 |
| New York City | 478 | 349 | 255 | 21 | 94 | 0 | 2 |
| Rest of State | 905 | 836 | 755 | 37 | 57 | 0 | 0 |
| Albany | 3 | 5 | 5 | 0 | 0 | 0 | 0 |
| Allegany | 0 | 0 | 0 | 0 | 0 | 0 | 0 |
| Broome Cattaraugus | 0 | 0 0 | 0 0 | 0 | 0 0 | 0 0 | 0 0 |
| Cayuga | 45 | 22 | 23 | 0 | 3 | 0 | 0 |
| Chautauqua | 0 | 0 | 0 | 0 | 0 | 0 | 0 |
| Chemung Chenango | 0 | 0 0 | 0 0 | 0 | 0 0 | 0 0 | 0 0 |
| Clinton | 0 | 0 | 0 | 0 | 0 | 0 | 0 |
| Columbia | 0 | 1 | 1 | 0 | 0 | 0 | 0 |
| Cortland Delaware | 0 | 0 0 | 0 0 | 0 | 0 0 | 0 0 | 0 0 |
| Dutchess | 64 | 64 | 91 | 2 | 5 | 0 | 0 |
| Erie | 306 | 245 | 207 | 8 | 14 | 0 | 0 |
| Essex Franklin | 0 29 | 0 25 | 0 21 | 0 3 | 0 1 | 0 0 | 0 0 |
| Fulton | 0 | 0 | 0 | 0 | 0 | 0 | 0 |
| Genesee | 2 | 2 | 1 | 0 | 1 | 0 | 0 |
| Greene Hamilton | 0 | 10 0 | 8 0 | 0 | 2 0 | 0 0 | 0 0 |
| Herkimer | 0 | 0 | 0 | 0 | 0 | 0 | 0 |
| Jefferson | 28 | 10 | 6 | 0 | 0 | 0 | 0 |
| Lewis Livingston | 0 | 0 1 | 0 0 | 0 | 0 1 | 0 0 | 0 0 |
| Madison | 0 | 0 | 0 | 0 | 0 | 0 | 0 |
| Monroe | 109 | 122 | 110 | 6 | 7 | 0 | 0 |
| Montgomery Nassau | 0 28 | 0 42 | 0 37 | 0 | 0 9 | 0 | 0 0 |
| Niagara | 0 | 0 | 0 | 0 | 0 | 0 | 0 |
| Oneida | Ö | Ö | ő | Ő | 0 | ő | Ő |
| Onondaga | 0 | 0 | 0 | 0 | 0 | 0 | 0 |
| Ontario Orange | 4 47 | 2 38 | 2 41 | 0 | 0 2 | 0 | 0 0 |
| Orleans | 0 | 0 | 0 | Ő | 0 | Ö | Ő |
| Oswego | 0 | 0 | 0 | 0 | 0 | 0 | 0 |
| Otsego Putnam | 0 | 0 0 | 0 0 | 0 0 | 0 0 | 0 0 | 0 0 |
| Rensselaer | Ö | 0 | Ő | Ő | Ő | Ö | Ő |
| Rockland | 12 | 10 | 6 | 4 | 0 | 0 | 0 |
| St.Lawrence Saratoga | 0 14 | 0 16 | 0 8 | 0 | 0 0 | 0 0 | 0 0 |
| Schenectady | 0 | 0 | 0 | 0 | 0 | 0 | ő |
| Schoharie | 0 | 0 | 0 | 0 | 0 | 0 | 0 |
| Schuyler Seneca | 0 | 0 0 | 0 0 | 0 | 0 0 | 0 0 | 0 0 |
| Steuben | ő | Ö | Ö | Ö | 0 | Ő | Ö |
| Suffolk | 64 | 79 | 67 | 11 | 0 | 0 | 0 |
| Sullivan Tioga | 0 | 0 0 | 0 0 | 0 | 0 0 | 0 0 | 0 0 |
| Tompkins | 0 | 0 | 0 | 0 | 0 | 0 | 0 |
| Ulster | 8 | 9 | 9 | 0 | 0 | 0 | 0 |
| Washington | 0 | 0 0 | 0 | 0 | 0 0 | 0 | 0 0 |
| Washington Wayne | 0 | 0 | 0 | 0 | 0 | 0 | 0 |
| Westchester | 141 | 133 | 112 | 3 | 12 | 0 | 0 |
| Wyoming | 0 | 0 | 0 | 0 | 0 | 0 | 0 |
| Yates | 0 | 0 | 0 | 0 | 0 | 0 | 0 |

NEW YORK STATE OFFICE OF TEMPORARY AND DISABILITY ASSISTANCE

Percent of Former Recipients from "Family" (TANF and SNA Time Limit) Cases Receiving Medicaid in the 4th Month after Exit

| | April to | October to |
|-----------------------|--------------|---------------|
| Local District | June 2003 | December 2002 |
| New York State | 59 % | 65 % |
| New York City | 51 % | 61 % |
| Rest of State | 69 % | 69 % |
| Albany | 66 % | 67 % |
| Allegany | 57 % | 69 % |
| Broome | 70 % | 73 % |
| Cattaraugus | 83 % | 73 % |
| Cayuga | 77 % | 74 % |
| Chautauqua Chemung | 80 % | 76 % 65 % |
| Chenango | 62 % 68 % | 69 % |
| Clinton | 82 % | 78 % |
| Columbia | 76 % | 72 % |
| Cortland | 65 % | 62 % |
| Delaware | 58 % | 58 % |
| Dutchess | 72 % | 64 % |
| Erie | 66 % | 68 % |
| Essex | 68 % | 72 % |
| Franklin | 80 % | 75 % |
| Fulton | 89 % | 86 % |
| Genesee | 75 % | 64 % |
| Greene | 72 % | 73 % |
| Hamilton | 67 % | 50 % |
| Herkimer Jefferson | 79 % | 87 % |
| Lewis | 82 % 78 % | 70 % 80 % |
| Livingston | 62 % | 74 % |
| Madison | 65 % | 57 % |
| Monroe | 68 % | 70 % |
| Montgomery | 87 % | 82 % |
| Nassau | 68 % | 63 % |
| Niagara | 79 % | 74 % |
| Oneida | 74 % | 83 % |
| Onondaga | 69 % | 68 % |
| Ontario | 61 % | 74 % |
| Orange | 72 % | 68 % |
| Orleans | 77 % | 73 % |
| Oswego Otsego | 78 % | 77 % |
| Putnam | 83 % 87 % | 88 % 43 % |
| Rensselaer | 74 % | 74 % |
| Rockland | 77 % | 71 % |
| St.Lawrence | 81 % | 71 % |
| Saratoga | 87 % | 66 % |
| Schenectady | 75 % | 70 % |
| Schoharie | 73 % | 78 % |
| Schuyler | 74 % | 74 % |
| Seneca | 60 % | 85 % |
| Steuben | 67 % | 72 % |
| Suffolk | 54 % | 54 % |
| Sullivan | 65 % | 66 % |
| Tioga Tompkins | 64 % | 60 % |
| Tompkins Ulster | 77 % 64 % | 75 % 68 % |
| Warren | 65 % | 55 % |
| Washington | 84 % | 82 % |
| Wayne | 74 % | 76 % |
| Westchester | 68 % | 67 % |
| Wyoming | 70 % | 77 % |
| Yates | 73 % | 86 % |

2003 STATISTICAL REPORT ON THE OPERATIONS OF NYS TEMPORARY ASSISTANCE PROGRAMS NEW YORK STATE OFFICE OF TEMPORARY AND DISABILITY ASSISTANCE

G. Data related to Case Closings.

Data available to meet the remaining requirements of this section were reported in Sections a, b, and f.

2003 STATISTICAL REPORT ON THE OPERATIONS OF NYS TEMPORARY ASSISTANCE PROGRAMS NEW YORK STATE DEPARTMENT OF HEALTH

H. Data related to Substance Abuse Treatment Programs.

The Department of Health reports that there is no data available for the programs covered in this section for the July 2002 to June 2003 period.

NEW YORK STATE DEPARTMENT OF HEALTH

Accomplishments of Family Planning and CBAPP Programs Funded by TANF Funds for the Period July 2002 to June 2003

TANF funds have been utilized to significantly expand the Department of Health's Comprehensive Family Planning and Reproductive Health Program and the Community Based Adolescent Pregnancy Prevention Program (CBAPP). The Family Planning Program provides comprehensive family planning and reproductive health services including medical services, health education and outreach to low income, uninsured women. The Community Based Adolescent Pregnancy Prevention Program provides peer and parent education, youth development and outreach to high-risk adolescents.

Funding was provided to 59 family planning agencies that provide services in over 218 service sites. These providers expanded outreach and education activities in community settings, including schools, to educate children and adults regarding reproductive health and to provide programs to prevent adolescent pregnancy. TANF funding has provided an opportunity to focus the expansion of the program on state and federal priorities including:

Provision of community education, public information, and, counseling to prevent adolescent pregnancy and increase access to clinic services for teens who are already sexually active;

Increase outreach to women not likely to seek services, including traditionally under-served minorities and homeless and substance abusing women; and

Improved access in under-served areas to women and adolescents at risk for unintended pregnancy.

Health educators work in schools, in conjunction with community-based organizations, and other youth serving organizations to provide education on issues such as contraception, abstinence, HIV/AIDS and sexually transmitted diseases. They participate in health fairs, organize community youth forums and parent-teen retreats, and outreach to high-risk populations. Each family planning agency has at least one full-time health educator on staff. Many of the larger agencies employ several educators. These educators provided more than 8,900 education and training sessions for adolescents and adults, and reached an audience of 154,805 individuals in the past year.

| Audience | Sessions | Participants | % of Total Sessions | % of Total Participants |
|----------------|----------|--------------|------------------------|----------------------------|
| Youth (1-12) | 469 | 6,911 | 5% | 4% |
| Teens | 3,849 | 59,027 | 43% | 38% |
| Parents/Adults | 3,185 | 60,376 | 36% | 39% |
| Professionals | 860 | 12,567 | 10% | 8% |
| Families | 515 | 15,924 | 6% | 10% |
| Total | 8,878 | 154,805 | 100% | 99% |

Each year, providers expanded their programs and were able to expend all additional TANF funds. Concurrent with the availability of TANF funds, the Family Planning Program saw a 16% increase in total clients and a 14.5% increase in teen clients served. The attached chart shows on a county specific basis the 202,759 individuals served in the reporting period. This includes the increase in the number of family planning clients and outreach and education activities supported by TANF funding. The income level of the vast majority of these clients would indicate that they are eligible for TANF, and the remainder is needy. The Department is projecting that more than 17,876 pregnancies and 11,876 births have been averted due to the increase in the number of clients accessing family planning services in 2002.

CBAPP programs work with peers, schools, parents, community health and human service organizations, local governments, businesses and the media to reduce adolescent pregnancy in targeted high-risk communities. Twenty-three CBAPP contractors provide services in over 50 high-risk areas in the state. Major program strategies include:

Providing community information and education to sensitize the public about the local need to address the prevention of unintended pregnancy among adolescents;

Promote abstinence and delay the onset of sexual activity among all adolescents;

Expand educational, recreational and vocational opportunities for teens to provide alternatives to sexual activity and develop skills that can lead to higher earning power and reduce the need for public assistance; and.

Provide access to comprehensive reproductive health care services to sexually active teens to prevent pregnancies, sexually transmitted diseases and HIV infection.

There are a number of family planning agencies that also receive CBAPP funding. As a result of the co-location of programs, CBAPP clients often benefit from family planning health education and medical services.

NYS DEPARTMENT OF HEALTH

New York State Family Planning Program Unduplicated Clients Served July 2002 - June 2003

| Local District | Total |
|------------------------|-----------------|
| New York State | 202,759 |
| New York City | 56,824 |
| Rest of State | 145,935 |
| Albany | 3,472 |
| Allegany | 928 |
| Broome | 2,761 |
| Cattaraugus | 1,147 |
| Cayuga Chautauqua | 1,524 1,900 |
| Chemung | 1,095 |
| Chenango | 818 |
| Clinton | 1,932 |
| Columbia Cortland | 741 1,669 |
| Delaware | 869 |
| Dutchess | 4,812 |
| Erie | 7,075 |
| Essex | 668 |
| Franklin Fulton | 754 951 |
| Genesee | 679 |
| Greene | 744 |
| Hamilton | 1,114 |
| Herkimer Jefferson | 1,014 3,924 |
| Lewis | 405 |
| Livingston | 894 |
| Madison | 888 |
| Monroe | 5,987 |
| Montgomery | 1,019 |
| Nassau Niagara | 10,768 2,681 |
| Oneida | 3,628 |
| Onondaga | 6,280 |
| Ontario | 1,015 |
| Orange Orleans | 7,973 335 |
| Oswego | 2,628 |
| Otsego | 1,395 |
| Putnam | 637 |
| Rensselaer Rockland | 1,386 3,388 |
| St. Lawrence | 1,450 |
| Saratoga | 2,468 |
| Schenectady | 1,967 |
| Schoharie | 641 |
| Schuyler Seneca | 227 503 |
| Steuben | 1,353 |
| Suffolk | 18,420 |
| Sullivan | 1,276 864 |
| Tioga Tompkins | 3,226 |
| Ulster | 3,932 |
| Warren | 941 |
| Washington Wayne | 877 604 |
| Westchester | 13,347 |
| Wyoming | 742 |
| Yates | 1,201 |

| | Annual Averages | Approximate Standard | | mate 95% nce Limits |
|---|--------------------|-------------------------|--------|------------------------|
| | (10/01 - 9/02) | Error | Lower | Upper |
| J. Data related to disabled and work-limited recipients | | | | |
| No. of current recipients of public assistance found to be disabled \11 | 20,800 | ± 1,100 | 18,600 | 23,000 |

(Also see General Comments in the work activities table Section 149.2.c.)

\11 Average monthly number of disabled individuals who are exempt from participating in work activities. Under Section 332-b of the Social Services Law disabled individuals who are determined to be unable to engage in work activities are exempt in New York from participating in work activities. Despite this exemption, the TANF family is included in the calculation of the participation rate.

* **Note:** The **standard error**, or standard deviation, of a sample estimate indicates how close the sample estimate comes to the corresponding unknown measurement for the entire population. The standard error of a sample estimate gives us the precision, that is, the range in which the true population value most likely falls. The true population value is expected to lie between these limits. The confidence levels give us the likelihood or probability that it will fall within that range, that is, the assurance that the true value would fall in this range. A 95% confidence level tells us that if we pick 100 similar samples from the population, the sample estimate would fall within approximately plus or minus 2 standard errors of the true value in 95 of those samples. (These are referred to as the upper and lower confidence limits.)

For example, the annual average of the number of TANF recipients found to be exempt due to a disability is 20,800 with an approximate standard error of 1,100. The approximate lower confidence limit is 20,800 -(2)(1,100) = 18,600, and the corresponding upper confidence limit is 20,800+(2)(1,100) = 23,000. While it is not likely that the true population value is exactly 20,800 (the value based on the sample), we are 95% confident that the true population value is between 18,600 and 23,000.

The standard errors of the number of participants possessing a given characteristic, e.g. engaged in a certain type of work activity, were obtained by calculating the standard error of the proportion of those individuals in the sample. The proportions were then applied to total population of the TANF cases. Therefore, the result is a measure of the number of participants with a given characteristic in the entire population.

The results obtained were based on monthly stratified samples and the stratification process varied, thus the results are approximate. Stratification is a statistical process in which the total population is divided into mutually exclusive subpopulations, prior to sampling. This process was required by the federal government in order to better gauge the characteristics of the subpopulations.

| | Annual Averages | Approximate Standard | | mate 95% nce Limits |
|--|--------------------|-------------------------|-------|------------------------|
| | (12/01 - 9/02) | Error | Lower | Upper |
| J. Data related to disabled and work-limited recipients | | | | |
| 4. No. of current recipients of public assistance found to be disabled \11 | 4,100 | ± 300 | 3,500 | 4,700 |

(Also see General Comments in the work activities table Section 149.2.c.)

\11 Average monthly number of disabled individuals who are exempt from participating in work activities. Under Section 332-b of the Social Services Law disabled individuals who are determined to be unable to engage in work activities are exempt in New York from participating in work activities. Despite this exemption, the SSP-MOE family is included in the calculation of the participation rate.

* **Note:** The **standard error**, or standard deviation, of a sample estimate indicates how close the sample estimate comes to the corresponding unknown measurement for the entire population. The standard error of a sample estimate gives us the precision, that is, the range in which the true population value most likely falls. The true population value is expected to lie between these limits. The confidence levels give us the likelihood or probability that it will fall within that range, that is, the assurance that the true value would fall in this range. A 95% confidence level tells us that if we pick 100 similar samples from the population, the sample estimate would fall within approximately plus or minus 2 standard errors of the true value in 95 of those samples. (These are referred to as the upper and lower confidence limits.)

For example, the annual average of the number of SSP-MOE recipients found to be exempt due to a disability is 4,100 with an approximate standard error of 300. The approximate lower confidence limit is 4,100 -(2)(300) = 3,500, and the corresponding upper confidence limit is 4,100 +(2)(300) = 4,700. While it is not likely that the true population value is exactly 4,100 (the value based on the sample), we are 95% confident that the true population value is between 3,500 and 4,700.

The standard errors of the number of participants possessing a given characteristic, e.g. engaged in a certain type of work activity, were obtained by calculating the standard error of the proportion of those individuals in the sample. The proportions were then applied to total population of the SSP-MOE cases. Therefore, the result is a measure of the number of participants with a given characteristic in the entire population.

The results obtained were based on monthly stratified samples and the stratification process varied, thus the results are approximate. Stratification is a statistical process in which the total population is divided into mutually exclusive subpopulations, prior to sampling. This process was required by the federal government in order to better gauge the characteristics of the subpopulations.

2003 STATISTICAL REPORT ON THE OPERATIONS OF NYS TEMPORARY ASSISTANCE PROGRAMS NEW YORK STATE OFFICE OF TEMPORARY AND DISABILITY ASSISTANCE

Food Assistance Program July 2002 to June 2003

| | New York State | | | New York City | | | | Rest of State | | | | |
|--------|----------------|---------|----|----------------------|------------|---------|----|---------------------|------------|---------|----|--------------------|
| | Households | Persons | | /alue of Benefits | Households | Persons | | alue of Senefits | Households | Persons | | alue of enefits |
| Jul-02 | 502 | 544 | \$ | 66,388 | 465 | 504 | \$ | 62,028 | 37 | 40 | \$ | 4,360 |
| Aug-02 | 492 | 533 | \$ | 64,620 | 454 | 493 | \$ | 60,320 | 38 | 40 | \$ | 4,300 |
| Sep-02 | 484 | 526 | \$ | 63,323 | 448 | 488 | \$ | 59,487 | 36 | 38 | \$ | 3,836 |
| Oct-02 | 240 | 251 | \$ | 30,888 | 205 | 214 | \$ | 27,014 | 35 | 37 | \$ | 3,874 |
| Nov-02 | 234 | 244 | \$ | 30,399 | 201 | 209 | \$ | 26,668 | 33 | 35 | \$ | 3,731 |
| Dec-02 | 216 | 221 | \$ | 27,692 | 189 | 193 | \$ | 24,813 | 27 | 28 | \$ | 2,879 |
| Jan-03 | 210 | 224 | \$ | 28,495 | 186 | 199 | \$ | 25,935 | 24 | 25 | \$ | 2,560 |
| Feb-03 | 241 | 255 | \$ | 33,074 | 219 | 232 | \$ | 30,690 | 22 | 23 | \$ | 2,384 |
| Mar-03 | 251 | 266 | \$ | 33,532 | 229 | 243 | \$ | 31,059 | 22 | 23 | \$ | 2,473 |
| Apr-03 | 46 | 48 | \$ | 5,698 | 34 | 35 | \$ | 4,325 | 12 | 13 | \$ | 1,373 |
| May-03 | 29 | 30 | \$ | 3,773 | 24 | 25 | \$ | 3,082 | 5 | 5 | \$ | 691 |
| Jun-03 | 26 | 27 | \$ | 3,415 | 24 | 25 | \$ | 3,082 | 2 | 2 | \$ | 333 |

Food Assistance Program July 2002 and June 2003

| | July 2002 | | | | | June 2003 | | |
|----------------|------------|----------|----|----------|------------|-----------|----------|---------|
| | 11 | D | | /alue of | 11 | D | Value of | |
| | Households | Persons | Ŀ | Benefits | Households | Persons | | enefits |
| New York State | 502 | 544 | \$ | 66,388 | 26 | 27 | \$ | 3,415 |
| New York City | 465 | 504 | \$ | 62,028 | 24 | 25 | \$ | 3,082 |
| Rest of State | 37 | 40 | \$ | 4,360 | 2 | 2 | \$ | 333 |
| Albany | 1 | 1 | \$ | 113 | 0 | 0 | \$ | 0 |
| Jefferson | 2 | 2 | \$ | 270 | 0 | 0 | \$ | 0 |
| Monroe | 2 | 3 | \$ | 55 | 0 | 0 | \$ | 0 |
| Nassau | 2 | 2 | \$ | 248 | 1 | 1 | \$ | 139 |
| Oneida | 4 | 4 | \$ | 408 | 0 | 0 | \$ | 0 |
| Orange | 4 | 5 | \$ | 543 | 1 | 1 | \$ | 194 |
| Rockland | 11 | 11 | \$ | 1,302 | 0 | 0 | \$ | 0 |
| Tompkins | 1 | 1 | \$ | 127 | 0 | 0 | \$ | 0 |
| Westchester | 10 | 11 | \$ | 1,294 | 0 | 0 | \$ | 0 |

NEW YORK STATE OFFICE OF TEMPORARY AND DISABILITY ASSISTANCE

Food Assistance Program
Administrative Hearings - Hearings Requested
July 2002 - June 2003

| | 1 | July 2 | 2002 - Julie 200 We | ork Activities Rela | ted | |
|-------------------------|-------------|------------------|------------------------|---------------------|----------------------------------|---------------|
| | | Sanction Related | | | Work Ex | emptions |
| | | Drug/ | Work | Work Supportive | Disability Screening/ Work | Other Work |
| Local District | Eligibility | Alcohol | General | Services | Exemptions | Exemptions |
| New York State | 21 | 0 | 326 | 0 | 2 | 4 |
| New York City | 6 | 0 | 107 | 0 | 0 | 4 |
| Rest of State | 15 | 0 | 219 | 0 | 2 | 0 |
| Albany Allegany | 0 0 | 0 0 | 6 1 | 0 | 0 0 | 0 0 |
| Broome | 1 | 0 | 6 | 0 | 0 | 0 |
| Cattaraugus | 0 | 0 | 0 | 0 | 0 | 0 |
| Cayuga Chautauqua | 0 0 | 0 0 | 4 2 | 0 | 0 | 0 0 |
| Chemung | 0 | 0 | 7 | 0 | 0 | 0 |
| Chenango Clinton | 0 | 0 | 1 0 | 0 | 0 0 | 0 0 |
| Columbia | 0 | 0 | 0 | 0 | 0 | 0 |
| Cortland Delaware | 0 0 | 0 0 | 1 | 0 | 0 | 0 0 |
| Dutchess | 1 | 0 | 1 | 0 | 0 | 0 |
| Erie | 2 | 0 | 13 | 0 | 0 | 0 |
| Essex Franklin | 0 0 | 0 0 | 0 5 | 0 | 0 | 0 0 |
| Fulton | 0 | 0 | 5 | 0 | 0 | 0 |
| Genesee Greene | 0 | 0 0 | 2 2 | 0 | 0 0 | 0 0 |
| Hamilton | 0 | Ő | 0 | ő | ő | Ö |
| Herkimer Jefferson | 0 0 | 0 0 | 0 2 | 0 0 | 0 0 | 0 0 |
| Lewis | 0 | 0 | 1 | 0 | 0 | 0 |
| Livingston Madison | 0 0 | 0 0 | 1 0 | 0 | 0 0 | 0 0 |
| Monroe | 3 | 0 | 27 | 0 | 0 | 0 |
| Montgomery Nassau | 0 0 | 0 0 | 2 2 | 0 0 | 0 0 | 0 0 |
| Niagara | 0 | 0 | 4 | 0 | 0 | 0 |
| Oneida | 0 | 0 | 14 | 0 | 0 | 0 |
| Onondaga | 2 | 0 | 31 | 0 | 0 | 0 |
| Ontario Orange | 0 0 | 0 0 | 2 7 | 0 | 0 0 | 0 0 |
| Orleans | 0 | 0 | 2 | 0 | 0 | 0 |
| Oswego Otsego | 0 0 | 0 0 | 4 0 | 0 | 0 | 0 0 |
| Putnam | 3 | 0 | 0 | 0 | 0 | 0 |
| Rensselaer Rockland | 0 | 0 0 | 2 2 | 0 | 0 0 | 0 0 |
| St.Lawrence | 0 | 0 | 4 | 0 | 0 | 0 |
| Saratoga Schenectady | 0 | 0 | 2 12 | 0 | 0 0 | 0 0 |
| Schoharie | 0 | 0 | 0 | 0 | 0 | 0 |
| Schuyler | 0 | 0 | 0 | 0 | 0 | 0 |
| Seneca Steuben | 0 | 0 0 | 0 4 | 0 | 0 0 | 0 0 |
| Suffolk | 1 | 0 | 23 | 0 | 0 | 0 |
| Sullivan Tioga | 0 0 | 0 0 | 1 2 | 0 0 | 0 0 | 0 0 |
| Tompkins | 0 | 0 | 2 | 0 | 0 | 0 |
| Ulster Warren | 0 0 | 0 0 | 1 1 | 0 0 | 0 0 | 0 0 |
| Washington | 0 | 0 | 1 | 0 | 1 | 0 |
| Wayne | 0 | 0 | 0 | 0 | 0 | 0 |
| Westchester Wyoming | 2 0 | 0 0 | 5 1 | 0 | 0 1 | 0 0 |
| Yates | 0 | 0 | 0 | 0 | 0 | 0 |

NEW YORK STATE OFFICE OF TEMPORARY AND DISABILITY ASSISTANCE

Food Assistance Program Administrative Hearings - Hearings Held July 2002 - June 2003

| | Work Activities Related | | | | | | | |
|-------------------------|-------------------------|------------------|---------|--------------------|--------------------|---------------|--|--|
| | | Sanction Related | | Work Exemptions | | | | |
| | | | | 10/- 1 | Disability | Other | | |
| | | Drug/ | Work | Work Supportive | Screening/ Work | Other Work | | |
| Local District | Eligibility | Alcohol | General | Supportive | Exemptions | Exemptions | | |
| New York State | 2 Eligibility | 0 | 129 | 0 | 2 | 0 | | |
| | | | | | | | | |
| New York City | 3 | 0 | 46 | 0 | 0 | 0 | | |
| Rest of State | 6 | 0 | 83 | 0 | 2 | 0 | | |
| Albany | 0 | 0 | 5 | 0 | 0 | 0 | | |
| Allegany Broome | 0 1 | 0 0 | 0 1 | 0 0 | 0 0 | 0 0 | | |
| Cattaraugus | Ö | Ö | Ö | Ö | Ö | ő | | |
| Cayuga | 0 | 0 | 0 | 0 | 0 | 0 | | |
| Chautauqua Chemung | 0 0 | 0 0 | 1 1 | 0 0 | 0 0 | 0 0 | | |
| Chenango | 0 | 0 | 0 | 0 | 0 | 0 | | |
| Clinton | 0 | 0 | 0 | 0 | 0 | 0 | | |
| Columbia | 0 | 0 | 0 | 0 | 0 | 0 | | |
| Cortland Delaware | 0 0 | 0 0 | 1 0 | 0 0 | 0 0 | 0 0 | | |
| Dutchess | 1 | Ö | 1 | ő | Ő | ő | | |
| Erie | 0 | 0 | 3 | 0 | 0 | 0 | | |
| Essex | 0 | 0 | 0 | 0 | 0 | 0 | | |
| Franklin | 0 | 0 | 3 | 0 | 0 | 0 | | |
| Fulton Genesee | 0 0 | 0 0 | 1 0 | 0 0 | 0 0 | 0 0 | | |
| Greene | 0 | 0 | 1 | 0 | 0 | 0 | | |
| Hamilton | 0 | 0 | 0 | 0 | 0 | 0 | | |
| Herkimer | 0 | 0 | 0 | 0 | 0 | 0 | | |
| Jefferson Lewis | 0 0 | 0 0 | 1 0 | 0 0 | 0 0 | 0 0 | | |
| Livingston | 0 | 0 | 0 | 0 | Ö | 0 | | |
| Madison | 0 | 0 | 0 | 0 | 0 | 0 | | |
| Monroe Montgomery | 0 0 | 0 0 | 16 1 | 0 0 | 0 0 | 0 0 | | |
| Nassau | 0 | 0 | 2 | 0 | 0 | 0 | | |
| Niagara | 0 | 0 | 3 | 0 | 0 | 0 | | |
| Oneida | 0 | 0 | 3 | 0 | 0 | 0 | | |
| Onondaga | 1 | 0 | 18 | 0 | 0 | 0 | | |
| Ontario Orange | 0 0 | 0 0 | 0 1 | 0 0 | 0 0 | 0 0 | | |
| Orleans | Ő | Ö | 2 | ő | ő | ő | | |
| Oswego | 0 | 0 | 1 | 0 | 0 | 0 | | |
| Otsego Putnam | 0 2 | 0 0 | 0 0 | 0 0 | 0 0 | 0 0 | | |
| Rensselaer | 0 | 0 | 0 | 0 | 0 | 0 | | |
| Rockland | 0 | 0 | 0 | 0 | 0 | 0 | | |
| St.Lawrence | 0 | 0 | 2 | 0 | 0 | 0 | | |
| Saratoga Schenectady | 0 0 | 0 0 | 0 6 | 0 0 | 0 0 | 0 0 | | |
| Schoharie | 0 | 0 | | | | | | |
| Schuyler | 0 | 0 | 0 0 | 0 0 | 0 0 | 0 0 | | |
| Seneca | 0 | 0 | 0 | 0 | 0 | 0 | | |
| Steuben | 0 | 0 | 0 | 0 | 0 | 0 | | |
| Suffolk Sullivan | 1 0 | 0 0 | 7 0 | 0 0 | 0 0 | 0 0 | | |
| Tioga | 0 | 0 | 0 | 0 | 0 | 0 | | |
| Tompkins | 0 | 0 | 0 | 0 | 0 | 0 | | |
| Ulster | 0 | 0 | 1 | 0 | 0 | 0 | | |
| Warren Washington | 0 0 | 0 0 | 0 0 | 0 0 | 0 1 | 0 0 | | |
| Wayne | 0 | 0 | 0 | 0 | 0 | 0 | | |
| Westchester | 0 | 0 | 1 | 0 | 0 | 0 | | |
| Wyoming Yates | 0 0 | 0 0 | 0 0 | 0 0 | 1 0 | 0 0 | | |
| า สเซิร์ | U | U | U | U | U | U | | |

NEW YORK STATE OFFICE OF TEMPORARY AND DISABILITY ASSISTANCE

Food Assistance Program Administrative Hearings - Issues Affirmed July 2002 - June 2003

| Work Activities Related | | | | | | | | |
|-------------------------|-------------|------------------|---------|--------------------|--------------------|---------------|--|--|
| - | | Sanction Related | | | Work Exemptions | | | |
| | | | | | Disability | 0.1 | | |
| | | Drug/ | Work | Work Supportive | Screening/ Work | Other Work | | |
| Local District | Eligibility | Alcohol | General | Services | Exemptions | Exemptions | | |
| New York State | 2 | 0 | 37 | 0 | 1 | 0 | | |
| New York City | 0 | 0 | 4 | 0 | 0 | 0 | | |
| • | | - | | | | | | |
| Rest of State | 2 | 0 | 33 | 0 | 1 | 0 | | |
| Albany Allegany | 0 | 0 0 | 3 0 | 0 | 0 | 0 | | |
| Broome | 0 | 0 | 0 | 0 | 0 | 0 | | |
| Cattaraugus | 0 | 0 | 0 | 0 | 0 | 0 | | |
| Cayuga Chautauqua | 0 | 0 0 | 0 0 | 0 | 0 | 0 0 | | |
| Chemung | 0 | 0 | 1 | 0 | 0 | 0 | | |
| Chenango | 0 | 0 | 0 | 0 | 0 | 0 | | |
| Clinton Columbia | 0 | 0 | 0 | 0 | 0 | 0 | | |
| Cortland | 0 | 0 0 | 0 0 | 0 | 0 | 0 0 | | |
| Delaware | Ö | 0 | 0 | 0 | 0 | 0 | | |
| Dutchess | 0 | 0 | 0 | 0 | 0 | 0 | | |
| Erie | 0 | 0 | 0 | 0 | 0 | 0 | | |
| Essex Franklin | 0 | 0 0 | 0 0 | 0 | 0 | 0 | | |
| Fulton | 0 | 0 | 1 | 0 | 0 | 0 | | |
| Genesee | 0 | 0 | 0 | 0 | 0 | 0 | | |
| Greene Hamilton | 0 | 0 0 | 1 0 | 0 | 0 | 0 0 | | |
| Herkimer | 0 | 0 | 0 | 0 | 0 | 0 | | |
| Jefferson | 0 | 0 | 0 | 0 | 0 | 0 | | |
| Lewis | 0 | 0 | 0 | 0 | 0 | 0 | | |
| Livingston Madison | 0 | 0 0 | 0 0 | 0 | 0 | 0 0 | | |
| Monroe | Ö | 0 | 1 | 0 | 0 | 0 | | |
| Montgomery Nassau | 0 | 0 0 | 1 | 0 | 0 | 0 | | |
| | | - | 1 | 0 | 0 | 0 | | |
| Niagara Oneida | 0 1 | 0 0 | 0 2 | 0 | 0 | 0 0 | | |
| Onondaga | 1 | 0 | 13 | 0 | 0 | 0 | | |
| Ontario | 0 | 0 | 0 | 0 | 0 | 0 | | |
| Orange Orleans | 0 | 0 0 | 0 1 | 0 | 0 | 0 0 | | |
| Oswego | Ö | Ö | 1 | Ő | Ő | Ö | | |
| Otsego | 0 | 0 | 0 | 0 | 0 | 0 | | |
| Putnam Rensselaer | 0 | 0 0 | 0 1 | 0 | 0 | 0 0 | | |
| Rockland | ő | Ö | 0 | ő | ő | 0 | | |
| St.Lawrence | 0 | 0 | 1 | 0 | 0 | 0 | | |
| Saratoga Schenectady | 0 | 0 0 | 0 1 | 0 | 0 | 0 0 | | |
| Schoharie | 0 | 0 | 0 | 0 | 0 | 0 | | |
| Schuyler | 0 | 0 | 0 | 0 | 0 | 0 | | |
| Seneca | 0 | 0 | 0 | 0 | 0 | 0 | | |
| Steuben Suffolk | 0 | 0 0 | 0 2 | 0 | 0 | 0 0 | | |
| Sullivan | 0 | 0 | 0 | 0 | 0 | 0 | | |
| Tioga | 0 | 0 | 0 | 0 | 0 | 0 | | |
| Tompkins | 0 | 0 | 0 | 0 | 0 | 0 | | |
| Ulster Warren | 0 | 0 0 | 1 0 | 0 | 0 | 0 0 | | |
| Washington | 0 | 0 | 0 | 0 | 0 | 0 | | |
| Wayne | 0 | 0 | 0 | 0 | 0 | 0 0 | | |
| Westchester Wyoming | 0 0 | 0 0 | 1 0 | 0 | 0 1 | 0 | | |
| Yates | 0 | Ö | 0 | Ő | 0 | Ö | | |

NEW YORK STATE OFFICE OF TEMPORARY AND DISABILITY ASSISTANCE

Food Assistance Program Administrative Hearings - Issues Reversed July 2002 - June 2003

| | Work Activities Related | | | | | | | |
|-------------------------|-------------------------|------------------|---------|------------|--------------------------|------------|--|--|
| | | Sanction Related | | | | emptions | | |
| | | | | Work | Disability Screening/ | Other | | |
| | | Drug/ | Work | Supportive | Work | Work | | |
| Local District | Eligibility | Alcohol | General | Services | Exemptions | Exemptions | | |
| New York State | 0 | 0 | 42 | 0 | 0 | 0 | | |
| New York City | 0 | 0 | 30 | 0 | 0 | 0 | | |
| Rest of State | 0 | 0 | 12 | 0 | 0 | 0 | | |
| Albany | 0 | 0 | 2 | 0 | 0 | 0 | | |
| Allegany | 0 | 0 | 0 | 0 | 0 | 0 | | |
| Broome | 0 | 0 | 0 | 0 | 0 | 0 | | |
| Cattaraugus Cayuga | 0 | 0 0 | 0 0 | 0 | 0 | 0 0 | | |
| Chautauqua | Ö | Ö | ő | ő | ő | ő | | |
| Chemung | 0 | 0 | 0 | 0 | 0 | 0 | | |
| Chenango | 0 | 0 | 0 | 0 | 0 | 0 | | |
| Clinton Columbia | 0 | 0 0 | 0 0 | 0 | 0 | 0 0 | | |
| Cortland | Ö | 0 | Ö | Ö | Ö | 0 | | |
| Delaware | 0 | 0 | 0 | 0 | 0 | 0 | | |
| Dutchess Erie | 0 0 | 0 0 | 1 1 | 0 | 0 | 0 | | |
| | | _ | | | | | | |
| Essex Franklin | 0 | 0 0 | 0 1 | 0 | 0 | 0 | | |
| Fulton | ő | Ö | 0 | ő | ő | ő | | |
| Genesee | 0 | 0 | 0 | 0 | 0 | 0 | | |
| Greene | 0 | 0 | 0 | 0 | 0 | 0 | | |
| Hamilton Herkimer | 0 0 | 0 0 | 0 0 | 0 | 0 | 0 0 | | |
| Jefferson | Ö | 0 | 1 | Ö | Ö | 0 | | |
| Lewis | 0 | 0 | 0 | 0 | 0 | 0 | | |
| Livingston Madison | 0 0 | 0 0 | 0 0 | 0 | 0 | 0 0 | | |
| Monroe | 0 | 0 | 1 | 0 | 0 | 0 | | |
| Montgomery | 0 | 0 | 0 | 0 | 0 | 0 | | |
| Nassau | 0 | 0 | 0 | 0 | 0 | 0 | | |
| Niagara | 0 | 0 | 1 | 0 | 0 | 0 | | |
| Oneida Onondaga | 0 | 0 0 | 0 0 | 0 | 0 | 0 | | |
| Ontario | Ö | Ö | 1 | ő | Ö | ő | | |
| Orange | 0 | 0 | 1 | 0 | 0 | 0 | | |
| Orleans | 0 0 | 0 0 | 1 0 | 0 | 0 | 0 | | |
| Oswego Otsego | 0 | 0 | 0 | 0 | 0 | 0 | | |
| Putnam | 0 | 0 | 0 | 0 | 0 | 0 | | |
| Rensselaer | 0 | 0 | 0 | 0 | 0 | 0 | | |
| Rockland St.Lawrence | 0 | 0 0 | 0 0 | 0 | 0 | 0 0 | | |
| Saratoga | Ö | 0 | 0 | Ö | Ö | Ö | | |
| Schenectady | 0 | 0 | 1 | 0 | 0 | 0 | | |
| Schoharie | 0 | 0 | 0 | 0 | 0 | 0 | | |
| Schuyler | 0 | 0 | 0 | 0 | 0 | 0 | | |
| Seneca Steuben | 0 | 0 0 | 0 0 | 0 | 0 | 0 0 | | |
| Suffolk | ő | ő | Ö | ő | Ö | ő | | |
| Sullivan | 0 | 0 | 0 | 0 | 0 | 0 | | |
| Tioga Tompkins | 0 0 | 0 0 | 0 0 | 0 | 0 0 | 0 0 | | |
| Ulster | 0 | 0 | 0 | 0 | 0 | 0 | | |
| Warren | 0 | 0 | 0 | 0 | 0 | 0 | | |
| Washington | 0 | 0 | 0 | 0 | 0 | 0 | | |
| Wayne Westchester | 0 0 | 0 0 | 0 0 | 0 | 0 0 | 0 0 | | |
| Wyoming | 0 | 0 | 0 | 0 | 0 | 0 | | |
| Yates | 0 | 0 | 0 | 0 | 0 | 0 | | |

NEW YORK STATE OFFICE OF TEMPORARY AND DISABILITY ASSISTANCE

Food Assistance Program Administrative Hearings - Issues Withdrawn July 2002 - June 2003

| July 2002 - June 2003 Work Activities Related | | | | | | | | |
|--|---------------|------------------|-----------------|------------------------|--------------------|--------------------|--|--|
| | | Sanction Related | | Work Exemption | | | | |
| | | | | | Disability | | | |
| | | 5 , | 10. | Work | Screening/ | Other | | |
| Local District | Eligibility | Drug/ Alcohol | Work General | Supportive Services | Work Exemptions | Work Exemptions | | |
| New York State | Eligibility 1 | 0 | 34 | 3ervices 0 | 0 | 0 | | |
| | | _ | _ | | | • | | |
| New York City | 0 | 0 | 8 | 0 | 0 | 0 | | |
| Rest of State | 1 | 0 | 26 | 0 | 0 | 0 | | |
| Albany Allegany | 0 | 0 0 | 0 0 | 0 0 | 0 0 | 0 0 | | |
| Broome | 0 | 0 | 0 | 0 | 0 | 0 | | |
| Cattaraugus | 0 | 0 | 0 | 0 | 0 | 0 | | |
| Cayuga Chautauqua | 0 | 0 0 | 0 1 | 0 0 | 0 0 | 0 0 | | |
| Chemung | 0 | 0 | 1 | 0 | 0 | 0 | | |
| Chenango | 0 | 0 | 0 | 0 | 0 | 0 | | |
| Clinton | 0 | 0 | 0 | 0 | 0 | 0 | | |
| Columbia Cortland | 0 | 0 0 | 0 0 | 0 0 | 0 0 | 0 0 | | |
| Delaware | 0 | 0 | 0 | 0 | 0 | 0 | | |
| Dutchess | 0 | 0 | 0 | 0 | 0 | 0 | | |
| Erie - | 0 | 0 | 2 | 0 | 0 | 0 | | |
| Essex Franklin | 0 | 0 0 | 0 0 | 0 0 | 0 0 | 0 0 | | |
| Fulton | 0 | 0 | 0 | 0 | 0 | 0 | | |
| Genesee | 0 | 0 | 0 | 0 | 0 | 0 | | |
| Greene Hamilton | 0 | 0 0 | 0 0 | 0 | 0 0 | 0 0 | | |
| Herkimer | 0 | 0 | 0 | 0 0 | 0 | 0 | | |
| Jefferson | 0 | 0 | 0 | 0 | 0 | 0 | | |
| Lewis | 0 | 0 | 0 | 0 | 0 | 0 | | |
| Livingston Madison | 0 | 0 0 | 0 0 | 0 0 | 0 0 | 0 0 | | |
| Monroe | Ö | 0 | 13 | Ő | 0 | 0 | | |
| Montgomery | 0 | 0 | 0 | 0 | 0 | 0 | | |
| Nassau | 0 | 0 | 1 | 0 | 0 | 0 | | |
| Niagara Oneida | 0 | 0 0 | 1 0 | 0 0 | 0 0 | 0 0 | | |
| Onondaga | 0 | 0 | 3 | 0 | 0 | 0 | | |
| Ontario | 0 | 0 | 0 | 0 | 0 | 0 | | |
| Orange Orleans | 0 | 0 0 | 0 1 | 0 0 | 0 0 | 0 0 | | |
| Oswego | l ő | 0 | 0 | ő | 0 | 0 | | |
| Otsego | 0 | 0 | 0 | 0 | 0 | 0 | | |
| Putnam Rensselaer | 0 0 | 0 0 | 0 0 | 0 0 | 0 0 | 0 0 | | |
| Rockland | 0 | 0 | 0 | 0 | 0 | 0 | | |
| St.Lawrence | 0 | 0 | 0 | 0 | 0 | 0 | | |
| Saratoga Schenectady | 0 | 0 0 | 0 2 | 0 0 | 0 0 | 0 0 | | |
| | | _ | | | | | | |
| Schoharie Schuyler | 0 | 0 0 | 0 0 | 0 0 | 0 0 | 0 0 | | |
| Seneca | ő | ő | ő | ő | Ő | Ö | | |
| Steuben | 0 | 0 | 0 | 0 | 0 | 0 | | |
| Suffolk Sullivan | 1 0 | 0 0 | 1 0 | 0 0 | 0 0 | 0 0 | | |
| Tioga | 0 | 0 | 0 | 0 | 0 | 0 | | |
| Tompkins | 0 | 0 | 0 | 0 | 0 | 0 | | |
| Ulster Warren | 0 0 | 0 0 | 0 0 | 0 0 | 0 0 | 0 0 | | |
| Washington | 0 | 0 | 0 | 0 | 0 | 0 | | |
| Wayne | 0 | 0 | 0 | 0 | 0 | 0 | | |
| Westchester Wyoming | 0 0 | 0 0 | 0 0 | 0 0 | 0 0 | 0 0 | | |
| Yates | 0 | 0 | 0 | 0 | 0 | 0 | | |

NEW YORK STATE OFFICE OF TEMPORARY AND DISABILITY ASSISTANCE

Food Assistance Program Administrative Hearings - Correct When Made July 2002 - June 2003

| | Work Activities Related | | | | | | | |
|-----------------------|-------------------------|------------------|---------|------------|--------------------------|------------|--|--|
| | | Sanction Related | | | | emptions | | |
| | | | | Work | Disability Screening/ | Other | | |
| | | Drug/ | Work | Supportive | Work | Work | | |
| Local District | Eligibility | Alcohol | General | Services | Exemptions | Exemptions | | |
| New York State | 0 | 0 | 6 | 0 | 0 | . 0 | | |
| New York City | 0 | 0 | 0 | 0 | 0 | 0 | | |
| Rest of State | 0 | 0 | 6 | 0 | 0 | 0 | | |
| Albany | 0 | 0 | 0 | 0 | 0 | 0 | | |
| Allegany | 0 | 0 | 0 | 0 | 0 | 0 | | |
| Broome | 0 | 0 | 0 | 0 | 0 | 0 | | |
| Cattaraugus | 0 | 0 | 0 | 0 | 0 | 0 | | |
| Cayuga Chautauqua | 0 0 | 0 0 | 0 0 | 0 | 0 0 | 0 0 | | |
| Chemung | 0 | 0 | 0 | ő | 0 | Ö | | |
| Chenango | 0 | 0 | 0 | 0 | 0 | 0 | | |
| Clinton | 0 | 0 | 0 | 0 | 0 | 0 | | |
| Columbia Cortland | 0 0 | 0 0 | 0 1 | 0 | 0 0 | 0 | | |
| Delaware | 0 | 0 | 0 | 0 | 0 | 0 | | |
| Dutchess | 0 | Ö | Ő | Ö | 0 | Ö | | |
| Erie | 0 | 0 | 0 | 0 | 0 | 0 | | |
| Essex | 0 | 0 | 0 | 0 | 0 | 0 | | |
| Franklin | 0 | 0 | 0 | 0 | 0 | 0 | | |
| Fulton Genesee | 0 0 | 0 0 | 0 0 | 0 | 0 0 | 0 | | |
| Greene | Ő | Ő | ő | ő | Ő | ő | | |
| Hamilton | 0 | 0 | 0 | 0 | 0 | 0 | | |
| Herkimer | 0 | 0 | 0 | 0 | 0 | 0 | | |
| Jefferson Lewis | 0 0 | 0 0 | 0 0 | 0 | 0 0 | 0 | | |
| Livingston | 0 | 0 | 0 | 0 | 0 | 0 | | |
| Madison | 0 | 0 | 0 | 0 | 0 | 0 | | |
| Monroe | 0 | 0 | 0 | 0 | 0 | 0 | | |
| Montgomery Nassau | 0 | 0 0 | 0 0 | 0 | 0 | 0 0 | | |
| Niagara | 0 | 0 | 0 | 0 | 0 | 0 | | |
| Oneida | 0 | 0 | 0 | 0 | 0 | 0 | | |
| Onondaga | 0 | 0 | 1 | 0 | 0 | 0 | | |
| Ontario Orange | 0 0 | 0 0 | 0 0 | 0 0 | 0 0 | 0 | | |
| Orleans | 0 | 0 | 0 | 0 | 0 | 0 | | |
| Oswego | 0 | 0 | 0 | 0 | 0 | 0 | | |
| Otsego | 0 | 0 | 0 | 0 | 0 | 0 | | |
| Putnam Rensselaer | 0 0 | 0 0 | 0 0 | 0 0 | 0 0 | 0 | | |
| Rockland | 0 | 0 | 0 | 0 | 0 | 0 | | |
| St.Lawrence | 0 | 0 | 0 | 0 | 0 | 0 | | |
| Saratoga | 0 | 0 | 0 | 0 | 0 | 0 | | |
| Schenectady | 0 | 0 | 1 | | 0 | 0 | | |
| Schoharie Schuyler | 0 0 | 0 0 | 0 0 | 0 0 | 0 0 | 0 | | |
| Seneca | 0 | 0 | 0 | 0 | 0 | l ő | | |
| Steuben | 0 | 0 | 0 | 0 | 0 | 0 | | |
| Suffolk | 0 | 0 | 3 | 0 | 0 | 0 | | |
| Sullivan Tioga | 0 0 | 0 0 | 0 0 | 0 0 | 0 0 | 0 | | |
| Tompkins | 0 | 0 | 0 | 0 | 0 | 0 | | |
| Ulster | 0 | 0 | 0 | Ö | 0 | 0 | | |
| Warren | 0 | 0 | 0 | 0 | 0 | 0 | | |
| Washington | 0 0 | 0 0 | 0 0 | 0 0 | 0 0 | 0 0 | | |
| Wayne Westchester | 0 | 0 | 0 | 0 | 0 | 0 | | |
| Wyoming | 0 | 0 | 0 | 0 | 0 | 0 | | |
| Yates | 0 | 0 | 0 | 0 | 0 | 0 | | |

NEW YORK STATE OFFICE OF TEMPORARY AND DISABILITY ASSISTANCE

Food Assistance Program Administrative Hearings - Other July 2002 - June 2003

| | Work Activities Related | | | | | | | | |
|------------------------|-------------------------|------------------|---------|--------------------|--------------------|---------------|--|--|--|
| - | | Sanction Related | | | Work Ex | emptions | | | |
| | | | | | Disability | 0.1 | | | |
| | | Drug/ | Work | Work Supportive | Screening/ Work | Other Work | | | |
| Local District | Eligibility | Alcohol | General | Supportive | Exemptions | Exemptions | | | |
| New York State | 3 | 0 | 9 | 0 | 1 | 0 | | | |
| | | 0 | | | | • | | | |
| New York City | 0 | - | 4 | 0 | 0 | 0 | | | |
| Rest of State | 3 | 0 | 5 | 0 | 1 | 0 | | | |
| Albany | 0 | 0 | 0 | 0 | 0 | 0 | | | |
| Allegany Broome | 0 | 0 0 | 0 0 | 0 | 0 | 0 0 | | | |
| Cattaraugus | Ö | Ö | 0 | 0 | 0 | 0 | | | |
| Cayuga | 0 | 0 | 0 | 0 | 0 | 0 | | | |
| Chautauqua Chemung | 0 0 | 0 0 | 0 0 | 0 | 0 | 0 0 | | | |
| Chenango | Ö | 0 | 0 | Ö | ő | 0 | | | |
| Clinton | 0 | 0 | 0 | 0 | 0 | 0 | | | |
| Columbia Cortland | 0 | 0 0 | 0 0 | 0 | 0 | 0 0 | | | |
| Delaware | 0 | 0 | 0 | 0 | 0 | 0 | | | |
| Dutchess | 0 | 0 | 0 | 0 | 0 | 0 | | | |
| Erie | 0 | 0 | 0 | 0 | 0 | 0 | | | |
| Essex | 0 | 0 | 0 | 0 | 0 | 0 | | | |
| Franklin Fulton | 0 | 0 0 | 0 0 | 0 | 0 | 0 0 | | | |
| Genesee | Ö | 0 | 0 | Ö | ő | 0 | | | |
| Greene | 0 | 0 | 0 | 0 | 0 | 0 | | | |
| Hamilton Herkimer | 0 | 0 0 | 0 0 | 0 | 0 | 0 0 | | | |
| Jefferson | 0 | 0 | 0 | 0 | 0 | 0 | | | |
| Lewis | 0 | 0 | 0 | 0 | 0 | 0 | | | |
| Livingston Madison | 0 | 0 0 | 0 0 | 0 | 0 | 0 0 | | | |
| Monroe | 0 | 0 | 1 | 0 | 0 | 0 | | | |
| Montgomery | Ö | 0 | 0 | Ö | 0 | 0 | | | |
| Nassau | 0 | 0 | 0 | 0 | 0 | 0 | | | |
| Niagara | 0 | 0 | 1 | 0 | 0 | 0 | | | |
| Oneida Onondaga | 0 0 | 0 0 | 0 1 | 0 | 0 | 0 0 | | | |
| Ontario | 0 | 0 | 0 | 0 | 0 | 0 | | | |
| Orange | 0 | 0 | 0 | 0 | 0 | 0 | | | |
| Orleans Oswego | 0 0 | 0 0 | 0 0 | 0 | 0 | 0 0 | | | |
| Otsego | 0 | 0 | 0 | 0 | 0 | 0 | | | |
| Putnam | 2 | 0 | 0 | 0 | 0 | 0 | | | |
| Rensselaer Rockland | 0 0 | 0 0 | 0 0 | 0 | 0 | 0 0 | | | |
| St.Lawrence | 0 | 0 | 0 | 0 | 0 | 0 | | | |
| Saratoga | 0 | 0 | 0 | 0 | 0 | 0 | | | |
| Schenectady | 0 | 0 | 1 | 0 | 0 | 0 | | | |
| Schoharie | 0 | 0 | 0 | 0 | 0 | 0 | | | |
| Schuyler Seneca | 0 | 0 0 | 0 0 | 0 | 0 0 | 0 0 | | | |
| Steuben | 0 | 0 | 0 | 0 | 0 | 0 | | | |
| Suffolk | 0 | 0 | 1 | 0 | 0 | 0 | | | |
| Sullivan | 0 0 | 0 0 | 0 0 | 0 | 0 | 0 0 | | | |
| Tioga Tompkins | 0 | 0 | 0 | 0 | 0 | 0 | | | |
| Ulster | 0 | 0 | 0 | 0 | 0 | 0 | | | |
| Washington | 0 0 | 0 0 | 0 0 | 0 | 0 1 | 0 0 | | | |
| Washington Wayne | 0 | 0 | 0 | 0 | 0 | 0 | | | |
| Westchester | 0 | 0 | 0 | 0 | 0 | 0 | | | |
| Wyoming Yates | 0 | 0 | 0 0 | 0 | 0 0 | 0 | | | |
| t ales | 0 | 0 | U | 0 | Į U | 0 | | | |

NEW YORK STATE OFFICE OF TEMPORARY AND DISABILITY ASSISTANCE

Domestic Violence - Summary July 2002 - June 2003

| July 2002 - June 2003 | | | | | | | | |
|-------------------------------------|---|--|-------------------------------|--|--|--|--|--|
| Local District | Number of Persons Indicating Current Danger | Persons for Whom assessments Were Credible | Total Persons with Waivers | Persons with New Waivers Granted During the Year | | | | |
| New York State | 9,028 | 5,112 | 5,707 | 4,372 | | | | |
| New York City | 5,344 | 2,923 | 3,676 | 2,882 | | | | |
| Rest of State | 3,684 | 2,189 | 2,031 | 1,490 | | | | |
| Albany | 261 | 148 | 90 | 71 | | | | |
| Allegany | 51 | 18 | 25 | 17 | | | | |
| Broome | 157 | 154 | 194 | 114 | | | | |
| Cattaraugus | 24 | 24 | 26 | 23 | | | | |
| Cayuga | 54 | 22 | 28 | 21 | | | | |
| Chautauqua | 86 | 64 | 50 | 38 | | | | |
| Chemung | 47 | 37 | 25 | 24 | | | | |
| Chenango | 16 | 12 | 12 | 10 | | | | |
| Clinton | 2 | 1 | 3 | 1 | | | | |
| Columbia Cortland Delaware Dutchess | 19 | 19 | 28 | 19 | | | | |
| | 27 | 23 | 35 | 23 | | | | |
| | 34 | 34 | 16 | 13 | | | | |
| | 32 | 30 | 58 | 37 | | | | |
| Erie | 407 | 295 | 284 | 221 | | | | |
| Essex | 16 | 8 | 2 | 2 | | | | |
| Franklin | 1 | 1 | 3 | 1 | | | | |
| Fulton | 34 | 0 | 0 | 0 | | | | |
| Genesee | 4 | 4 | 4 | 4 | | | | |
| Greene | 2 | 2 | 2 | 1 | | | | |
| Hamilton | 0 | 0 | 0 | 0 | | | | |
| Herkimer | 4 | 4 | 6 | 1 | | | | |
| Jefferson | 7 | 4 | 3 | 3 | | | | |
| Lewis | 14 | 7 | 7 | 6 | | | | |
| Livingston | 13 | 1 | 0 | 0 | | | | |
| Madison | 15 | 15 | 4 | 4 | | | | |
| Monroe | 515 | 273 | 131 | 78 | | | | |
| Montgomery | 27 | 18 | 6 | 1 | | | | |
| Nassau | 62 | 59 | 69 | 43 | | | | |
| Niagara | 120 | 46 | 8 | 6 | | | | |
| Oneida | 145 | 62 | 37 | 26 | | | | |
| Onondaga | 291 | 136 | 113 | 86 | | | | |
| Ontario | 60 | 26 | 33 | 23 | | | | |
| Orange | 163 | 92 | 86 | 62 | | | | |
| Orleans | 0 | 0 | 0 | 0 | | | | |
| Oswego | 92 | 41 | 47 | 37 | | | | |
| Otsego | 17 | 7 | 8 | 7 | | | | |
| Putnam | 1 | 0 | 0 | 0 | | | | |
| Rensselaer | 4 | 3 | 2 | 1 | | | | |
| Rockland | 37 | 21 | 31 | 21 | | | | |
| St.Lawrence | 0 | 0 | 0 | 0 | | | | |
| Saratoga | 26 | 1 | 1 | 1 | | | | |
| Schenectady | 174 | 96 | 106 | 100 | | | | |
| Schoharie | 14 | 14 | 1 | 0 | | | | |
| Schuyler | 4 | 4 | 0 | 0 | | | | |
| Seneca | 0 | 0 | 18 | 0 | | | | |
| Steuben | 45 | 13 | 293 | 14 | | | | |
| Suffolk | 328 | 223 | 1 | 221 | | | | |
| Sullivan | 0 | 0 | 32 | 0 | | | | |
| Tioga | 36 | 30 | 1 | 28 | | | | |
| Tompkins | 0 | 0 | 11 | 0 | | | | |
| Ulster | 11 | 5 | 3 | 8 | | | | |
| Warren | 9 | 5 | 24 | 1 | | | | |
| Washington | 23 | 13 | 7 | 13 | | | | |
| Wayne | 29 | 5 | 57 | 5 | | | | |
| Westchester | 123 | 68 | 0 | 54 | | | | |
| Wyoming | 0 | 0 | 0 | 0 | | | | |
| Yates | 1 | 1 | 0 | 0 | | | | |

NEW YORK STATE OFFICE OF TEMPORARY AND DISABILITY ASSISTANCE

Domestic Violence - Average Duration of Active Waivers July 2002 - June 2003

| | | ī | 1 | July 2002 | June 20 | 1 | 1 | | 1 | |
|-------------------|-------|------|------------|------------------|----------------|------------------|-----------|-----------|-----------------|-------|
| Local District | Total | IV-D | Employment | Drug/ Alcohol | Time Limits | Alien Deeming | Residency | Learnfare | Minor Parent | Other |
| New York State | 4 | 5 | 4 | 4 | 5 | 0 | 4 | 13 | 5 | 4 |
| New York City | 4 | 5 | 4 | 3 | 4 | 0 | 0 | 0 | 0 | 0 |
| | | | | | | | | | | |
| Rest of State | 4 | 6 | 4 | 4 | 6 | 0 | 4 | 13 | 5 | 4 |
| Albany | 5 | 5 | 5 | 5 | 0 | 0 | 0 | 0 | 0 | 4 |
| Allegany | 4 | 4 | 4 | 0 | 0 | 0 | 0 | 0 | 0 | 6 |
| Broome | 5 | 5 | 4 | 0 | 0 | 0 | 0 | 0 | 0 | 4 |
| Cattaraugus | 5 | 6 | 5 | 4 | 5 | 0 | 0 | 0 | 0 | 0 |
| Cayuga | 4 | 4 | 3 | 0 | 0 | Ö | Ö | 0 | 0 | 6 |
| Chautauqua | 4 | 5 | 4 | 4 | 0 | 0 | 0 | 0 | 0 | 6 |
| | | | | | | _ | | | | |
| Chemung | 3 | 3 | 3 | 0 | 0 | 0 | 0 | 0 | 0 | 4 |
| Chenango | 5 | 6 | 5 | 4 | 0 | 0 | 2 | 0 | 0 | 3 |
| Clinton | 4 | 0 | 4 | 4 | 0 | 0 | 0 | 0 | 0 | 5 |
| Columbia | 5 | 5 | 5 | 0 | 0 | 0 | 0 | 0 | 0 | 0 |
| Cortland | 5 | 5 | 5 | 0 | 0 | 0 | 0 | 0 | 6 | 0 |
| Delaware | 4 | 5 | 4 | 4 | 0 | 0 | 0 | 0 | 0 | 6 |
| Dutchess | 5 | 5 | 5 | 0 | 0 | ő | Ö | Ö | 0 | 0 |
| Datoricss | 3 | 9 | 9 | O | U | Ŭ | J | O | O | O |
| Erie | 3 | 4 | 3 | 0 | 0 | 0 | 0 | 24 | 0 | 4 |
| Essex | 3 | 2 | 4 | 0 | 0 | 0 | 0 | 0 | 0 | 3 |
| Franklin | 5 | 6 | 3 | 0 | 0 | Ö | Ö | 0 | 0 | 0 |
| Fulton | 0 | 0 | 0 | 0 | 0 | 0 | 0 | 0 | 0 | 5 |
| | | | | | | | | | | |
| Genesee | 3 | 3 | 4 | 0 | 4 | 0 | 0 | 0 | 0 | 0 |
| Greene | 4 | 4 | 4 | 0 | 0 | 0 | 0 | 0 | 0 | 0 |
| Hamilton | 0 | 0 | 0 | 0 | 0 | 0 | 0 | 0 | 0 | 0 |
| Herkimer | 4 | 4 | 4 | 0 | 0 | 0 | 0 | 0 | 0 | 0 |
| Jefferson | 4 | 4 | 4 | 0 | 0 | 0 | 0 | 0 | 0 | 0 |
| Lewis | 4 | 6 | 2 | 5 | 0 | 0 | 0 | 0 | 0 | 4 |
| Livingston | 0 | 0 | 0 | 0 | Ö | Ö | 0 | Ö | 0 | 4 |
| Madison | 3 | 4 | 0 | 3 | 0 | 0 | 0 | 0 | 0 | 0 |
| Monroe | 4 | | | 4 | _ | | | | | |
| | | 5 | 3 | | 0 | 0 | 0 | 0 | 0 | 0 |
| Montgomery | 8 | 6 | 9 | 0 | 0 | 0 | 0 | 0 | 0 | 4 |
| Nassau | 5 | 6 | 5 | 4 | 0 | 0 | 0 | 0 | 0 | 0 |
| | 4 | 2 | | | 0 | 0 | | 4 | | 6 |
| Niagara | | | 5 | 5 | | | 0 | | 0 | |
| Oneida | 4 | 4 | 4 | 6 | 6 | 0 | 4 | 0 | 0 | 4 |
| Onondaga | 4 | 4 | 4 | 3 | 3 | 0 | 0 | 0 | 0 | 4 |
| Ontario | 4 | 4 | 4 | 0 | 0 | 0 | 0 | 0 | 0 | 4 |
| Orange | 5 | 5 | 6 | 5 | 0 | 0 | 0 | 0 | 3 | 6 |
| Orleans | 0 | 0 | 0 | 0 | 0 | 0 | 0 | 0 | 0 | 0 |
| Oswego | 4 | 4 | 3 | 4 | 0 | 0 | 0 | 0 | 0 | 4 |
| Otsego | 2 | 3 | 0 | 0 | 0 | 0 | 0 | 0 | 0 | 3 |
| Putnam | 0 | 0 | 0 | 0 | 0 | 0 | 0 | 0 | 0 | 0 |
| Rensselaer | 5 | 5 | 0 | 0 | 0 | 0 | Ö | 0 | 0 | Ő |
| Rockland | 4 | 4 | 4 | 0 | 0 | 0 | 0 | 0 | 0 | 0 |
| | 0 | 0 | 0 | | 0 | 0 | | 0 | 0 | |
| St.Lawrence | - | _ | _ | 0 | - | _ | 0 | - | _ | 0 |
| Saratoga | 5 | 0 | 0 | 5 | 0 | 0 | 0 | 0 | 0 | 0 |
| Schenectady | 6 | 9 | 4 | 3 | 0 | 0 | 0 | 1 | 0 | 4 |
| Schoharie | 4 | 0 | 4 | 0 | 0 | 0 | 0 | 0 | 0 | 0 |
| | 0 | 0 | 0 | 0 | 0 | 0 | | 0 | 0 | |
| Schuyler | | | | | _ | _ | 0 | | | 0 |
| Seneca | 0 | 0 | 0 | 0 | 0 | 0 | 0 | 0 | 0 | 0 |
| Steuben | 3 | 3 | 4 | 0 | 0 | 0 | 0 | 0 | 0 | 1 |
| Suffolk | 4 | 4 | 4 | 4 | 6 | 0 | 4 | 0 | 0 | 3 |
| Sullivan | 4 | 4 | 0 | 0 | 0 | 0 | 0 | 0 | 0 | 0 |
| Tioga | 8 | 16 | 4 | 0 | 0 | 0 | 0 | 0 | 0 | 4 |
| Tompkins | 4 | 4 | 3 | 0 | 0 | 0 | 0 | 0 | 0 | 0 |
| Ulster | 5 | 5 | 5 | 7 | 7 | 0 | 0 | 0 | 0 | 0 |
| Warren | | | | | | _ | | | | |
| | 4 | 4 | 4 | 0 | 0 | 0 | 0 | 0 | 0 | 0 |
| Washington | 4 | 4 | 4 | 5 | 0 | 0 | 0 | 0 | 0 | 4 |
| Wayne | 4 | 4 | 4 | 0 | 0 | 0 | 0 | 0 | 0 | 0 |
| Westchester | 6 | 3 | 3 | 6 | 0 | 0 | 0 | 0 | 0 | 0 |
| Wyoming | 0 | 0 | 0 | 0 | 0 | 0 | 0 | 0 | 0 | 0 |
| Yates | 0 | 0 | 0 | 0 | 0 | 0 | 0 | 0 | 0 | 0 |
| | | | | | | | | - | - | |

NEW YORK STATE OFFICE OF TEMPORARY AND DISABILITY ASSISTANCE

Domestic Violence - Total Number of Active Waivers July 2002 - June 2003

| | | 1 | 1 | July 2002 | 2 - June 20 | 103 | • | | | |
|-------------------|----------|-------|------------|------------------|----------------|------------------|-----------|-----------|-----------------|-------|
| Local District | Total | IV-D | Employment | Drug/ Alcohol | Time Limits | Alien Deeming | Residency | Learnfare | Minor Parent | Other |
| New York State | 9,661 | 4,794 | 4,542 | 66 | 11 | 0 | 6 | 4 | 7 | 231 |
| New York City | | 3,491 | 3,048 | 16 | '¦ | 0 | | | 0 | 0 |
| • | 6,556 | | | | | | 0 | 0 | | |
| Rest of State | 3,105 | 1,303 | 1,494 | 50 | 10 | 0 | 6 | 4 | 7 | 231 |
| Albany | 119 | 66 | 33 | 2 | 0 | 0 | 0 | 0 | 5 | 13 |
| Allegany | 42 | 15 | 19 | 0 | 0 | 0 | 0 | 0 | 0 | 8 |
| Broome | 235 | 185 | 50 | 0 | 2 | 0 | 0 | 0 | 0 | 0 |
| Cattaraugus | 36 | 17 | 11 | 4 | 0 | 0 | 0 | 0 | 0 | 2 |
| Cayuga | 36 | 10 | 25 | 0 | 0 | 0 | 0 | 0 | 0 | 1 |
| Chautauqua | 71 | 27 | 34 | 6 | 0 | 0 | 0 | 0 | 0 | 4 |
| Chemung | 31 | 14 | 14 | 0 | 0 | 0 | 0 | 0 | 0 | 3 |
| Chenango | 14 | 2 | 6 | 2 | 0 | 0 | 1 | 0 | 0 | 3 |
| Clinton | 4 | 0 | 3 | 1 | 0 | 0 | 0 | 0 | 0 | 0 |
| Columbia | 42 | 14 | 28 | 0 | ő | 0 | ő | 0 | 0 | 0 |
| Cortland | 58 | 20 | 27 | 0 | o o | 0 | 0 | 0 | 1 | 10 |
| Delaware | 21 | 5 | 14 | 2 | 0 | 0 | 0 | 0 | 0 | 0 |
| Dutchess | 73 | 36 | 21 | 0 | 0 | 0 | 0 | 0 | 0 | 16 |
| Dutchess | 73 | 30 | 21 | U | 0 | 0 | 0 | U | U | 10 |
| Erie | 454 | 80 | 335 | 0 | 0 | 0 | 0 | 2 | 0 | 37 |
| Essex | 3 | 2 | 1 | 0 | ő | 0 | Ö | 0 | 0 | 0 |
| Franklin | 4 | 1 | 1 | 0 | 0 | Ö | 0 | 0 | 0 | 2 |
| Fulton | 0 | 0 | 0 | 0 | ő | Ö | 0 | Ö | 0 | 0 |
| Genesee | 4 | 2 | 1 | 0 | 1 | 0 | 0 | 0 | 0 | 0 |
| Greene | 2 | 1 | 1 | 0 | Ö | 0 | 0 | 0 | 0 | 0 |
| Hamilton | 0 | 0 | 0 | 0 | o o | 0 | 0 | 0 | 0 | 0 |
| Herkimer | 6 | 3 | 3 | 0 | 0 | 0 | 0 | 0 | 0 | 0 |
| Jefferson | 4 | 1 | 1 | 0 | 0 | 0 | 0 | 0 | 0 | 2 |
| | | | | 1 | _ | _ | | | | |
| Lewis | 9 | 2 | 4 | | 0 | 0 | 0 | 0 | 0 | 2 |
| Livingston | 0 | 0 | 0 | 0 | 0 | 0 | 0 | 0 | 0 | 0 |
| Madison | 6 | 1 | 0 | 5 | 0 | 0 | 0 | 0 | 0 | 0 |
| Monroe | 168 | 85 | 68 | 1 | 0 | 0 | 0 | 0 | 0 | 14 |
| Montgomery | 7 | 1 | 6 | 0 | 0 | 0 | 0 | 0 | 0 | 0 |
| Nassau | 87 | 41 | 44 | 1 | 0 | 0 | 0 | 0 | 0 | 1 |
| Niagara | 14 | 6 | 4 | 1 | 0 | Ö | Ö | 1 | 0 | 2 |
| Oneida | 46 | 14 | 29 | 1 | 1 | Ö | 1 | 0 | 0 | 0 |
| Onondaga | 175 | 52 | 101 | 6 | 3 | 0 | 0 | 0 | 0 | 13 |
| Ontario | 58 | 11 | 37 | 0 | 0 | 0 | ő | Ö | 0 | 10 |
| Orange | 136 | 74 | 50 | 4 | o 0 | 0 | 0 | 0 | 1 | 7 |
| Orleans | 0 | 0 | 0 | 0 | 0 | 0 | 0 | 0 | 0 | 0 |
| Oswego | 69 | 21 | 34 | 2 | 0 | 0 | 0 | 0 | 0 | 12 |
| Otsego | 8 | 5 | 0 | 0 | 0 | 0 | 0 | 0 | 0 | 3 |
| Putnam | 0 | 0 | 0 | 0 | 0 | 0 | 0 | 0 | 0 | 0 |
| Rensselaer | 2 | 2 | 0 | 0 | 0 | 0 | 0 | 0 | 0 | 0 |
| Rockland | 43 | 33 | 10 | 0 | 0 | 0 | 0 | 0 | 0 | 0 |
| St.Lawrence | 0 | 0 | 0 | 0 | 0 | 0 | 0 | 0 | 0 | 0 |
| | - | _ | _ | | _ | _ | | | | |
| Saratoga | 1 | 0 | 0 | 1 | 0 | 0 | 0 | 0 | 0 | 0 |
| Schenectady | 191 | 61 | 92 | 3 | 0 | 0 | 0 | 1 | 0 | 34 |
| Schoharie | 1 | 0 | 1 | 0 | 0 | 0 | 0 | 0 | 0 | 0 |
| Schuyler | 0 | 0 | 0 | 0 | 0 | 0 | 0 | 0 | 0 | 0 |
| Seneca | 0 | 0 | 0 | 0 | 0 | 0 | 0 | 0 | 0 | 0 |
| Steuben | 26 | 14 | 11 | 0 | Ö | Ö | Ö | 0 | 0 | 1 |
| Suffolk | 574 | 279 | 271 | 2 | 2 | Ö | 4 | Ö | 0 | 16 |
| Sullivan | 1 | 1 | 0 | 0 | 0 | 0 | 0 | 0 | 0 | 0 |
| Tioga | 63 | 20 | 30 | 0 | ő | 0 | 0 | 0 | 0 | 13 |
| Tompkins | 3 | 2 | 1 | 0 | 0 | 0 | 0 | 0 | 0 | 0 |
| Ulster | 20 | 7 | 11 | 1 | 1 | 0 | 0 | 0 | 0 | 0 |
| Warren | 3 | 1 | 2 | 0 | 0 | 0 | 0 | 0 | 0 | 0 |
| Washington | 33 | 7 | 22 | 2 | 0 | 0 | 0 | 0 | 0 | 2 |
| Wayne | 33 11 | 8 | 3 | 0 | 0 | 0 | 0 | 0 | 0 | 0 |
| | 91 | | | | 0 | 0 | | | | |
| Westchester | | 54 | 35 | 2 | _ | _ | 0 | 0 | 0 | 0 |
| Wyoming | 0 | 0 | 0 | 0 | 0 | 0 | 0 | 0 | 0 | 0 |
| Yates | 0 | 0 | 0 | 0 | 0 | 0 | 0 | 0 | 0 | 0 |

(section 149 of Part B of Chapter 436 of the Laws of 1997)

S 149.

- 1. The department of social services or its successor agencies and the department of labor shall collect data related to the operation of public assistance programs including, but not limited to, information that must be submitted to the department of health and human services pursuant to the personal responsibility and work opportunities reconciliation act of 1996 (P.L. 104-193) and any other provision of federal or state law or regulations governing programs administered under title iv-a of the social security act or the social services law. Social services districts shall assist each agency in accumulating such data in accordance with instructions from the appropriate agency.
- 2. Each agency shall make reasonable efforts to collect and maintain the data required pursuant to this subdivision. Data collection shall begin as soon as practicable, but in no case later than upon the completion of the redesign of the welfare management system and the completion of welfare to work caseload management system. The responsible agency shall collect the data related to applicants and recipients of public assistance programs established pursuant to the personal responsibility and work opportunities reconciliation act of 1996 (P.L. 104-193) and the social services law including, but not limited to, the following:
 - a. Data related to applicants seeking public assistance including but not limited to:
 - 1. Number of applicants accepted to participate in each program;
 - 2. Number of applicants who are denied public assistance and the reason for denial:
 - Number of applicants who were previous recipients of public assistance on or after December 2, 1997 including length of time previously on assistance; reason for initial termination; length of time between termination and reapplication; and reason for reapplication; and
 - 4. Number of applicants who have resided in the state for fewer than twelve months at the time of application.
 - b. Data related to recipients of public assistance including but not limited to:
 - Number of terminated recipients of public assistance and reason for termination; and
 - 2. Number of recipients that move between public assistance programs.
 - c. Data related to work activities subsidized or otherwise sponsored by the department of social services, its successor agencies, the department of labor, or social services districts including but not limited to:
 - 1. Number of recipients participating in work activities;
 - 2. Number of recipients receiving an exemption from participating in work activities;
 - 3. The duration of and reasons for such exemptions;
 - 4. Number of participants receiving subsidized child care and the number of exemptions granted due to lack of available child care;
 - 5. The type of work activities;
 - 6. Hours of work per week per recipient;
 - 7. Duration of enrollment in such work activity;

- 8. Reason for termination from work activity;
- Number of requests for administrative hearings related to work activity participation including the nature of such requests by general categories and the outcome of such hearings;
- 10. Number of participants receiving subsidized transportation services;
- 11. Participant retention in work activities by type of work activity;
- 12. Length of time before assignment to a work activity;
- 13. Number of recipients changing work activity assignments and reasons for such changes; and
- 14. Expenditures by social services districts in support of work activities.
- d. Data related to unsubsidized work activities including but not limited to:
 - 1. Number of recipients hired;
 - 2. Initial rate of pay by either annual salary or wage basis;
 - 3. Retention rates;
 - 4. Means of obtaining unsubsidized employment including, but not limited to, r referral by the social services district and direct contact with employer; and
 - 5. Number of participants receiving subsidized child care and/or transportation services.
- e. Data related to recipient training and education activities including but not limited to:
 - 1. Number of recipients in training or educational activities by type of activity;
 - 2. Number of recipients mandated to attend training or education activities that fulfill work participation requirements;
 - 3. Length and duration of training or education activity including the number of hours per week and duration;
 - 4. Number of recipients receiving subsidized child care and/or transportation services;
 - 5. Number of recipients transferred to work activities;
 - 6 To the extent available, the number of recipients who obtain work directly from training or education activities including starting salary and employee retention rates: and
 - 7. Expenditures by social services districts in support of training and education activities.
- f. Data related to recipient sanctions including but not limited to:
 - 1. Number of sanctions, by type of sanction;
 - 2. Number of sanctions with defined minimum period, by type of sanction;
 - 3. Average length of sanction until recipient compliance, by type of sanction;
 - 4. Amount of sanction, by type of sanction;
 - 5. Period of time starting on or after December 2, 1996 that the participant was in the program prior to the sanction;
 - 6. Number and outcome of administrative hearings related to sanctions, by type of sanction; and
 - 7. Number of sanctions against entire assistance unit.

- g. Data related to case closings including but not limited to:
 - 1. Number of case closings;
 - 2. Reason for case closing including, but not limited to, self-termination without reason:
 - 3. Length of time receiving assistance on or after December 2, 1996 before case closing:
 - 4. On an aggregate basis, the length of time recipients do not receive public assistance in New York state following case closing occurring on or after December 2, 1996; and
 - 5. Number of former public assistance recipients receiving subsidized child care and/or transitional medical assistance.
- h. Data related to substance abuse treatment programs including but not limited to:
 - 1. Number of recipients receiving substance abuse treatment services for which the cost of such services is paid for by the social services district using public assistance monies:
 - 2. Length of reimbursed recipient participation in treatment program; and
 - 3. Types of substance abuse treatment programs receiving reimbursement from social services districts.
- i. Data related to pregnancy prevention programs funded through federal monies received by the state pursuant to title iv-a of the social security act including but not limited to:
 - 1. Number of program participants;
 - 2. Duration of program participation; and
 - 3. Types of services provided.
- j. Data related to disabled and work limited recipients of public assistance pursuant to provisions of the welfare reform act of 1997 including, but not limited to:
 - 1. Number of persons applying for public assistance that are screened;
 - 2. Number of current recipients of public assistance screened;
 - 3. Number of persons applying for public assistance that are found to be disabled;
 - 4. Number of current recipients of public assistance found to be disabled;
 - 5. Number of persons applying for public assistance found to be work limited;
 - 6. Number of current recipients of public assistance found to be work limited;
 - 7. Duration of finding by category;
 - 8. Number of changes in work activity exemption status;
 - 9. Number and outcome of administrative hearings related to the disability screening and the determination of work activity exemptions; and
 - 10. Data relating to work and training and education activities pursuant to subsections c, d and e of this section.
- h. Data related to the food assistance program including but not limited to:

- 1. Number of applicants under eighteen years of age by chronological age;
- Number of applications denied by reason for denial;
- Number of recipients under eighteen years of age by chronological age and the average amount of food assistance benefits per recipient issued by the social services district;
- Number of recipients under eighteen years of age by case and by household and the average amount of food assistance benefits issued per case and per household by the social services district;
- 5. Number of recipients under eighteen years of age in a case and/or in a household where other individuals in the case and/or household are in receipt of federal food stamp benefits and the average amounts of federal and state food stamp benefits issued per case and/or per house hold by social services district;
- 6. Number of recipients under eighteen years of age in a case or household receiving other public assistance benefits and the average amounts of food assistance benefits issued per recipient and per public assistance case by the social services district;
- 7. Number of case closings for cases where the recipient is under eighteen years of age by reason for case closing including but not limited to case closing as a result of naturalization:
- 8. Number of applicants applying for food assistance benefits where the primary reason for potential eligibility is a disability as defined by provisions of this act establishing a food assistance program;
- 9. Number of applications denied by reason for denial;
- 10. Number of disabled recipients by chronological age and the average amount of food assistance benefits per recipient issued by the social services district;
- 10. Number of disabled recipients by case and by household and the average amount of food assistance benefits issued per case and per household by the social services district;
- 11. Number of disabled recipients in a case and/or in a household where other individuals in the case and/or household are in receipt of federal food stamp benefits and the average amounts of federal and state food stamp benefits issued per case and/or per household by social services district;
- 12. Number of disabled recipients in a case or household receiving other public assistance benefits and the average amount of food assistance benefits issued per recipient and per public assistance case by the social services district including, but not limited to, receipt of federal and/or state supplemental payment made pursuant to title xvi of the social security act;
- Number of case closings for cases where the recipient is disabled by reason for termination including but not limited to case closing as a result of naturalization;
- 14. Number of applicants applying for food assistance benefits where the primary reason for potential eligibility is that the applicant is elderly as defined by provisions of this act establishing a food assistance program;
- 15. Number of applications denied by reason for denial;
- 16. Number of elderly recipients by chronological age and the amount of food assistance benefits per recipient issued by the social services district;
- 17. Number of elderly recipients by case and by household and the average amount of food assistance benefits issued per case and per household by the social services district;

- 18. number of elderly recipients in a case and/or in a household where other individuals in the case and/or household are in receipt of federal food stamp benefits and the average amount of federal and state food stamp benefits issued per case and/or per household by the social services district;
- 19. Number of elderly recipients in a case or household receiving other public assistance benefits and the average amount of food assistance benefits issued per recipient and per public assistance case by the social services district including, but not limited to, receipt of federal and/or state supplemental payment made pursuant to title xvi of the social security act; and
- Number of case closings for cases where the recipient is elderly by reason for termination including but not limited to case closing as a result of naturalization; and
- 21. Number and outcome of administrative hearings related to the food assistance program by general category.
- h. Data related to the domestic violence screening process including but not limited to:
 - 1. Number of applicants and recipients screened;
 - 2. Number of positive findings;
 - 3. Number of waivers by category granted as a result of a positive finding; and
 - 4. Duration of such waiver.
- 3. To the extent possible, the data collection activities required by this act shall be designed to collect data in the least expensive and least time consuming manner possible. Scientifically acceptable statistical sampling methods may be used to collect and maintain data on an aggregate basis when authorized by the department of health and human services or when the commissioner of social services or commissioners of its successor agencies determines that collection of such data by any other means is not practicable or would result in significant additional costs. To the extent that statistical sampling is used to collect and maintain data, and unless otherwise required by the department of health and human services, the sample size shall be no larger than the sample size required by the United States department of agriculture for food stamp quality control purposes pursuant to the food stamp act of 1977 and subsequent amendments.
- 4. The commissioner of social services or commissioners of its successor agencies, and the commissioner of labor shall provide reports summarizing data collected pursuant to this act to the temporary president of the senate, the chairperson of the senate finance committee, the speaker of the assembly, and the chairperson of the assembly ways and means committee. The first such report shall be provided to the temporary president of the senate, the chairperson of the senate finance committee, the speaker of the assembly, and the chairperson of the assembly ways and means committee no later than December 2, 1998 and annually thereafter. The commissioner of social services or the commissioners of its successor agencies, in conjunction with the commissioner of health and the commissioner of labor, shall provide the temporary president of the senate, the chairperson of the senate finance committee, the speaker of the assembly, and the chairperson of the assembly ways and means committee with an annual report summarizing data collected pursuant to this act.

- 5. Each agency shall provide the temporary president of the senate, the chairperson of the senate finance committee, the speaker of the assembly, and the chairperson of the assembly ways and means committee with all reports filed with the department of health and human services pursuant to the data collection and reporting requirements of the personal responsibility and work opportunities reconciliation act of 1996 (P.L. 104-193).
- 6. The commissioner of social services or the commissioners of its successor agencies, in conjunction with the commissioner of labor, and the commissioner of health shall develop a plan to provide the legislature with the ability to have online access to the welfare management system and the welfare to work caseload management system upon completion of the redesign of the welfare management system and implementation of the welfare to work caseload management system for purposes of obtaining aggregate program data. Such plan shall provide for security measures necessary to ensure the confidentiality of data residing on the welfare management system and the welfare to work caseload management system in conformance with all applicable federal and state laws and regulations. The plan shall be submitted to the temporary president of the senate and the speaker of the assembly no later than February 15, 1998.