

2015 Statistical Report On the Operations of New York State Public Assistance Programs

Prepared By: New York State Office of Temporary and Disability Assistance Bureau of Data Management and Analysis This page intentionally left blank

2015 Statistical Report on the Operations of **New York State Public Assistance Programs**

Table of Contents

| Introduction | 1 |
|---|----|
| Recent Public Assistance Recipient Trends | 2 |
| Report Summary | 4 |
| Data Tables | |
| Section (a) Applications | 11 |

Section (a) Applications

- Applications Approved Total Public Assistance, Family Assistance and Safety Net Table 1: **Assistance Programs**
- Table 2: Application Denials and Reasons for Denial - Total Public Assistance
- Table 3: Application Denials and Reasons for Denial - Family Assistance Program
- Table 4: Application Denials and Reasons for Denial - Safety Net Assistance Program

Section (b) Case Closings and Transfers

- Table 5: Case Closings by Reason - Total Public Assistance
- Case Closings by Reason Family Assistance Program Table 6:
- Table 7: Case Closings by Reason - Safety Net Assistance Program
- Table 8: Cases Transferred between Public Assistance Programs

Section (c) Subsidized Work Activities

- Table 9: Monthly Average Number of Recipients Participating in Subsidized Work Activities by Type of Activity and Average Weekly Hours in all Activities - Temporary Assistance for **Needy Families**
- Table 10: Monthly Average Number of Recipients Participating in Subsidized Work Activities by Type of Activity and Average Weekly Hours in all Activities - Safety Net MOE
- Table 11: Monthly Average Number of Recipients Participating in Subsidized Work Activities by Type of Activity and Average Weekly Hours in all Activities - Safety Net Non-MOE
- Table 12: Monthly Average Number of Recipients Receiving an Exemption from Participating in Work Activities - Temporary Assistance for Needy Families
- Table 13: Monthly Average Number of Recipients Receiving an Exemption from Participating in Work Activities - Safety Net MOE
- Table 14: Monthly Average Number of Recipients Receiving an Exemption from Participating in Work Activities - Safety Net Non-MOE
- Table 15: Consecutive Number of Months in Work Limited Status Total Public Assistance
- Table 16: Consecutive Number of Months in Work Limited Status by Case Category
- Table 17: Average Number of Children Receiving Subsidized Child Care Funded under the NYS Child Care Block Grant
- Table 18: Expenditures in Support of Work Activities

Section (c) Footnotes

i

23

Section (d) Unsubsidized Work Activities

Table 19: Monthly Average Number of Recipients Participating in Unsubsidized Work Activities and Average Weekly Hours

Section (e) Training and Educational Activities

- Table 20: Monthly Average Number of Recipients Participating in Training and Education by Type of Activity and Average Weekly Hours in all Activities - Temporary Assistance for Needy Families
- Table 21: Monthly Average Number of Recipients Participating in Training and Education by Type of Activity and Average Weekly Hours in all Activities - Safety Net MOE
- Table 22:
 Monthly Average Number of Recipients Participating in Training and Education by

 Type of Activity and Average Weekly Hours in all Activities Safety Net Non-MOE

Section (e) Footnotes

Section (f) Sanctions

45

- Table 23: Monthly Average Number of Recipients in Sanction Status Total Public Assistance
- Table 24: Monthly Average Number of Recipients in Sanction Status Temporary Assistance for Needy Families
- Table 25:
 Monthly Average Number of Recipients in Sanction Status Safety Net MOE
- Table 26: Monthly Average Number of Recipients in Sanction Status Safety Net Non-MOE
- Table 27:
 Monthly Average Number of Sanctioned Recipients Complying and the Average Number of Days until Compliance Total Public Assistance
- Table 28:
 Monthly Average
 Number of
 Sanctioned
 Recipients
 Complying
 and
 the
 Average

 Number of Days until Compliance Temporary Assistance for Needy Families
 Sanctioned
 Sanctioned
- Table 29: Monthly Average Number of Sanctioned Recipients Complying and the Average Number of Days until Compliance - Safety Net MOE
- Table 30: Monthly Average Number of Sanctioned Recipients Complying and the Average Number of Days until Compliance - Safety Net Non-MOE
- Table 31: Administrative Hearings Hearings Requested Total Public Assistance
- Table 32:
 Administrative Hearings Hearings Held Total Public Assistance
- Table 33: Administrative Hearings Issues Affirmed Total Public Assistance
- Table 34: Administrative Hearings Issues Reversed Total Public Assistance
- Table 35: Administrative Hearings Issues Withdrawn Total Public Assistance
- Table 36: Administrative Hearings Agency Correct When Made Total Public Assistance
- Table 37:
 Administrative Hearings Agency Settled Total Public Assistance
- Table 38: Administrative Hearings Other Disposition Total Public Assistance
- Table 39:
 Administrative Hearings Hearings Requested Family Assistance Program
- Table 40:
 Administrative Hearings Hearings Held Family Assistance Program
- Table 41:
 Administrative Hearings Issues Affirmed Family Assistance Program
- Table 42:
 Administrative Hearings Issues Reversed Family Assistance Program
- Table 43:Administrative Hearings Issues Withdrawn Family Assistance ProgramTable 44:Administrative Hearings Agency Correct When Made Family Assistance Program
- Table 44. Administrative realings Agency Correct When Made Family Assistance Frogra
- Table 45: Administrative Hearings Agency Settled Family Assistance Program
- Table 46:
 Administrative Hearings Other Disposition Family Assistance Program
- Table 47: Administrative Hearings Hearings Requested Safety Net Assistance Program
- Table 48:
 Administrative Hearings Hearings Held Safety Net Assistance Program
- Table 49:
 Administrative Hearings Issues Affirmed Safety Net Assistance Program

 Table 50:
 Administrative Hearings Issues Affirmed Safety Net Assistance Program
- Table 50:Administrative Hearings Issues Reversed Safety Net Assistance ProgramTable 51:Administrative Hearings Issues Withdrawn Safety Net Assistance Program
- Table 52: Administrative Hearings Agency Correct When Made Safety Net Assistance Program
- Table 53:
 Administrative Hearings Agency Settled Safety Net Assistance Program

- Table 54: Administrative Hearings Other Disposition Safety Net Assistance Program
 Table 55: Administrative Disqualification Hearings Eligibility Hearings Requested and
 Dispositions
- Table 56: Administrative Disgualification Hearings Hearings Requested
- Table 57: Administrative Disgualification Hearings Hearings Held
- Table 58: Administrative Disgualification Hearings Issues Affirmed
- Table 59: Administrative Disgualification Hearings Issues Reversed
- Table 60: Administrative Disgualification Hearings Issues Withdrawn
- Table 61: Administrative Disqualification Hearings Agency Correct when Made
- Table 62: Administrative Disqualification Hearings Agency Settled
- Table 63: Administrative Disqualification Hearings Other Disposition

Section (g) Case Closings

Section (g) Referral Note

Section (h) Substance Abuse Programs

- Table 64:
 Monthly Average Number of Public Assistance Recipients in a Congregate Care Level

 II Drug/Alcohol Treatment Facility
- Table 65: Number of Recipients by Length of Initial Stay in a Congregate Care Level II Drug/Alcohol Treatment Facility - Total Public Assistance

Note: Section (i) referring to Pregnancy Prevention Programs is no longer applicable, as such programs are no longer funded through TANF.

Section (j) Disabled and Work Limited Recipients

Section (j) Referral Note

Note: Section (k) referring to the Food Assistance Program is no longer applicable.

Section (I) Domestic Violence

- Table 66: Domestic Violence Summary Totals Persons Indicating Current Danger, Persons for Whom Assessments were Credible, Persons with Waivers and Persons with New Waivers Granted during the Year
- Table 67: Domestic Violence Total Number of Active Waivers by Waiver Type
- Table 68: Domestic Violence Average Duration of Active Waivers by Waiver Type (in Months)

Appendix A: Welfare Reform Act of 1997 Reporting Provisions

87

89

93

This page intentionally left blank

2015 Statistical Report On the Operations of New York State Public Assistance Programs

Introduction

This report was prepared in fulfillment of the reporting requirements contained in the Welfare Reform Act of 1997, and was compiled by the Office of Temporary and Disability Assistance (OTDA) with data developed by OTDA and the Office of Children and Family Services (OCFS).¹ Although the law requires that this reporting should begin upon the yet-to-be-realized completion of the redesign of the Welfare Management System, we continue to report on as many of the requirements that our current data infrastructure allows.

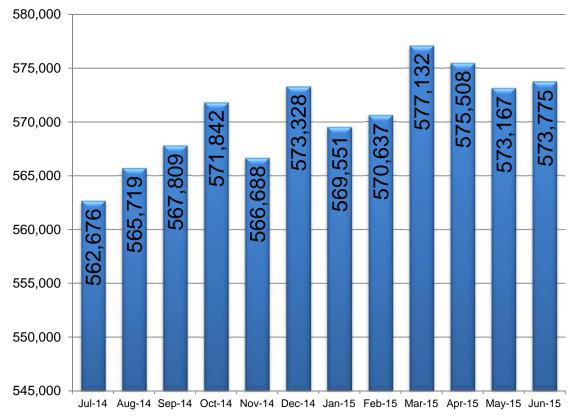
Except where otherwise noted, the time period covered in this report is July 2014 through June 2015 (referred to as the report year). This time period was selected to allow for the compilation of a year's worth of data prior to the end of calendar year issuance date of the report.

What follows is a brief summary of current trends in the Public Assistance caseload for the July 2014 to June 2015 time period and a high level summary of the data supplied in the main body of the report.

¹ The reporting provisions are codified in §149, Part B of Chapter 436 of the laws of 1997. The full text of §149 is reproduced at the end of the report.

Recent Public Assistance Recipient Trends

Figure 1 illustrates the trend in total Public Assistance (PA) recipients for the July 2014 to June 2015 period. During this time, the total recipient count increased by 11,099, from 562,676 to 573,775 or 2.0%. This increase was a reverse of the 2.3% decrease observed in the previous report year that ended the upward trend in PA that began in September 2008. The PA recipient count is 14.5% above the September 2008 level.



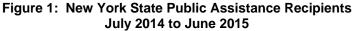


Figure 2 shows the recipient count change for the report period for "family" cases as a whole, and for each of this category's components: 1) recipients in the Temporary Assistance for Needy Families (TANF) program (which in turn consists of Family Assistance (FA) and a small number of federally funded Safety Net Assistance (SNA) families where an adult in the case is mandated to drug treatment), and 2) former TANF cases in the SNA program by virtue of exceeding the TANF 60 month time limit or cases that would be TANF except that they are barred from TANF receipt due to their alien status. These cases are referred to as SNA Maintenance of Effort (SNA MOE) cases because expenditures on these cases, while not TANF eligible, count toward a state's requirement to maintain a certain level of historical assistance expenditures on families in order to access their TANF block grant funds.²

There was a 4,996 or 1.2% increase in the number of recipients in the family case category, which moved from 407,430 recipients to 412,426. This net increase reflected an increase in the SNA MOE category being partially offset by a decrease in the TANF category.

² Note that the family recipient counts include persons in non-disabled two-parent cases, even though these cases were moved into the SNA Non-Maintenance of Effort (SNA Non-MOE) case category in October 2006 for the purposes of avoiding the risk of federal penalty for failure to meet extremely high work participation rates for this group. Such cases are distributed between the TANF and SNA MOE lines on Figure 2 based on the classification the case would have been in had they not been shifted.

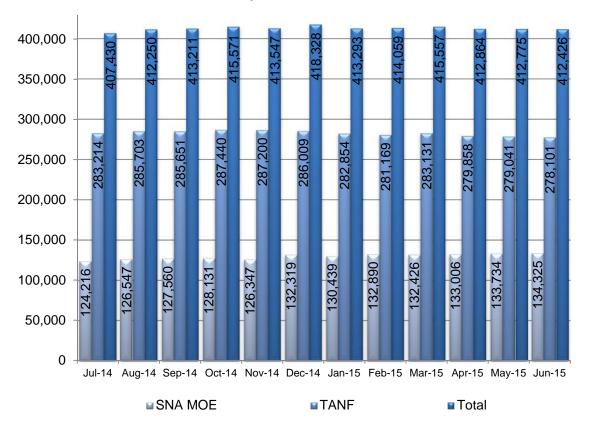


Figure 2: New York State Recipients in "Family" (TANF and SNA MOE) Cases July 2014 to June 2015

Figure 3 shows the report year trend for the recipient count for "traditional" SNA (Non-MOE) cases, usually referred to as "singles" cases since they consist primarily of one-person adult cases. In this case category, there was a 6,103 or 3.9% recipient increase, from 155,246 to 161,349. The general long-term upward trend in this caseload appears to have resumed after last year's modest decrease. Some of the increase in the latter part of the report year is likely due to seasonal factors.

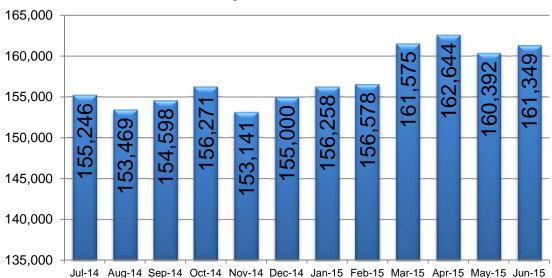


Figure 3: New York State Recipients in "Singles" (SNA Non-MOE) Cases July 2014 to June 2015

Report Summary

This summary, and the report as a whole, is organized by section headings that refer directly by letter to the subsections of the reporting requirements in statute. In some cases, reporting requirements for a particular section overlap with those in other sections. When this occurs, appropriate cross-references will be provided in the body of the report.

Section (a): Applications

Section (a) provides district level and statewide information on the number of case openings and denials, and the reasons for denials, for PA as a whole and for the FA and SNA categories. These numbers are summarized in Table 1.

| | Case Openings | Application Denials |
|-------------------------|---------------|---------------------|
| Total Public Assistance | 350,683 | 282,554 |
| Family Assistance | 104,222 | 92,318 |
| Safety Net Assistance | 246,461 | 190,236 |

Table 1: Applications Approved and DeniedJuly 2014 to June 2015

The main reasons for application denials were failure to comply with application requirements, either employment-related requirements (64,160 or 22.7%) or other requirements, such as failure to appear for interviews or failure to provide documentation (132,370 or 46.8%). Denials related to financial issues (income and resources) totaled 38,414, or 13.6% of denials. There were 5,352 (1.9%) denials due to residence issues. A large number of denials (42,258 or 15.0%) fell into a miscellaneous "other" category. Most of the denial codes in this category fail to identify a clear reason for the denial, since the code used requires the caseworker to manually write in a "close" reason. Other denials in this category include failure to locate the recipient, and cases where PA is denied but emergency assistance is provided.

It is important to note that for the 2014 report year (last year's report) we reexamined the categorizations of both denial and closing codes to ensure all codes were properly classified. This resulted in some reassignment of codes across categories. For instance, voluntary job quits were reclassified to the employment compliance category from the financial category. Thus, the counts and percentages for the denial and closings reason classifications are not directly comparable to those provided in reports previous to 2014.

Section (b): Case Closings and Transfers

Section (b) provides district level and statewide information on the number of case closings, and closing counts by reason for closing, for PA as a whole and for the FA and SNA categories. It also provides district level and statewide information on transfers between the FA and SNA case categories that occurred during the year.

Case closings totaled 306,953 for PA, 89,535 for FA and 217,418 for SNA. Overall, the most common reasons for PA case closings were failure to comply with program requirements not related to employment (134,747 or 43.9%) such as failure to recertify and financial issues (63,909 or 20.8%) such as increased earnings or other income. Failure to comply with employment requirements totaled 31,298 or 10.2%. As was the case for denials, a large number of closings fell into the "other" category, mostly situations where the reason for closing was not clearly defined in the closing code. The "other" category constituted 38,867 or 12.7% of closings. Client requests (15,102 or 4.9%) and residence issues (23,030 or 7.5%) rounded out the closing reasons.

Transfers from SNA to FA totaled 9,357 for the report year. Such transfers can occur for many reasons, including when an adult in an SNA case has a child, a time limited SNA case receives a time limit exemption, or an adult whose cash assistance count causes the case to be time limited leaves the household. Transfers in the opposite direction - from FA to SNA - totaled 17,783. While a portion of these cases move from FA to SNA due to TANF time limits (approximately 575 TANF cases per month reach the 60 month limit each month, and historically about two-thirds of these cases transfer to SNA), there are other reasons these transfers occur, such as a child "aging out" of TANF eligibility and creating an adult-only case.

Sections (c), (d) and (e): Subsidized Work Activities, Unsubsidized Work Activities and Training and Educational Activities

Section (c) provides data derived from both sample data and system data on the monthly average number of recipients participating in each subsidized or otherwise sponsored work activity exclusive of training and education activities, and the average number of hours engaged in subsidized activities per week. Also included are systems-derived data on the number of non-exempt and exempt adult recipients, with the non-exempts divided into those that are work limited and those that are not, and the exempts divided into three categories, disability/illness, substance abuse and other (with the other category consisting primarily of caretaker situations). For those in work limited status, the duration of that status is provided. The above data is provided for each of the TANF, SNA MOE and SNA Non-MOE case types. Finally, Section (c) includes district level data on the number of persons receiving child care through the New York State Child Care Block Grant by PA status of the person, and federal and state expenditures on work activities, including Supplemental Nutrition Assistance Program Employment and Training expenditures.

Section (d) contains data on the number of TANF, SNA MOE and SNA Non-MOE recipients participating in unsubsidized employment and the average number of hours engaged per week, and Section (e) contains data on the number of recipients in training and education activities, and the average number of hours engaged per week.

Data Sources for Work Activities

The data source for work activity counts and hours in the activities varies by case category and region. For the rest of state region (all districts excluding New York City) all information on activities and hours regardless of case category is derived from the Welfare Reporting and Tracking System (WRTS), which receives data from the Welfare to Work Caseload Management System (the rest of state system for administering work programs) and the Welfare Management System (WMS, the State's main eligibility system). For New York City and the State as a whole, TANF and SNA MOE information is derived from the quarterly disaggregated data reports submitted by New York State to the US Department of Health and Human Services for the purposes of reporting and calculating federal work participation rates. These reports contain detailed data on a representative sample of TANF and SNA MOE cases, and are the only source of New York City and thus statewide data on federal work activities. It is important to note that because New York City and statewide activities data are sample-based in the TANF and SNA MOE instances, while activities for non-New York City districts are from systems data, the New York City and rest of state figures in these case categories will not sum to the statewide total. For SNA Non-MOE cases, the New York City data is based on reports submitted by the New York City Human Resources Administration (HRA), and the statewide data is a sum of the WRTSderived data for the rest of state region and the reports submitted by HRA.

Summary of Section (c), (d) and (e) Data

Work Activities

An estimated³ monthly average of 6,685 TANF recipients, 3,443 SNA MOE recipients and 58,830 SNA Non-MOE recipients participated in subsidized or otherwise sponsored work activities

³ Work activity numbers are estimates both because the TANF and SNA MOE numbers are derived from sample and because a person may participate in more than one activity.

(including subsidized public and private sector employment, work experience, on the job training, job search/job readiness training, community service, child care provider for a community service participant, substance abuse and other treatment activities). The statewide average hours of participation per week in these work activities were 14 and 13 for the TANF and SNA MOE recipients, respectively. The rest of state SNA Non-MOE recipients averaged 16 hours per week in these work activities (New York City HRA does not report hours in work activities for SNA Non-MOE recipients, as they only report persons in activities if they meet or exceed the hours required). Also, an estimated monthly average of 21,552 TANF recipients, 14,070 SNA MOE and 5,908 SNA Non-MOE recipients participated in unsubsidized employment, with average weekly hours of 25, 27 and 19 (the latter rest of state only) for each case type respectively. An estimated monthly average of 3,249 TANF recipients, 1,659 SNA MOE and 4,381 SNA Non-MOE recipients participated in training or educational activities (including vocational education, job skills training, employment-related education and school attendance). The average number of hours per week participants spent in education and training activities was 17 and 16 hours for TANF and SNA MOE cases respectively, and 15 hours for rest of state SNA Non-MOE recipients.

Exemptions and the Work Limited

A monthly average of 25,427 TANF, 10,733 SNA MOE and 96,098 SNA Non-MOE adults were exempt from work activities (this is exclusive of the work limited persons discussed below). This represents 37.2%, 26.2% and 61.2% of the TANF, SNA MOE and SNA Non-MOE populations, respectively. For the TANF and SNA MOE caseloads, most exemptions fell within the illness/disability category and the "other" category, the latter of which consists primarily of persons exempt because they are a caretaker of a disabled family member, and the exemptions were about evenly split between these categories. Relatively few fell into the substance abuse category. For SNA Non-MOE, most (48,890 or 50.9% of the exempt) fell into the illness/disability category, and an additional 10,197 (10.6% of the exempts) fell into the substance abuse category. The remaining 37,011 (38.5%) fell into "other", which in the SNA Non-MOE category consists mostly of exemptions due to advanced age.

In order to assess the amount of time recipients remain in work limited (as opposed to exempt) status, we examined all adults coded as work limited at the end of the report period (June 2015) and looked backwards to see the consecutive number of months they had been in that status. Of the 18,604 adult recipients classified as work limited in that month (3,112 in TANF 3,821 in SNA MOE and 11,671 in SNA Non-MOE), 21.9% were classified work limited for 0 to 3 months, 23.3% for 4 to 6 months, 29.8% between 7 and 12 months, and the remaining 25.0% for 13 months or more.

Child Care

During the report period, a monthly average of 125,480 children received subsidized child care under the New York State Child Care Block Grant, 66,009 in PA and 59,471 in the low income category. These figures do not include child care subsidies that are distributed through several demonstration projects for students at CUNY and SUNY schools and migrant farm workers through the NYS Department of Agriculture and Markets.

Expenditures

Federal, state and local expenditures in support of work activities totaled \$390,847,281 for the October 2013 to September 2014 period (Federal Fiscal Year 2014), including \$160,383,922 in Supplemental Nutrition Assistance Program Employment and Training funds. The Federal Fiscal Year 2014 data is used, as opposed to the report period, to coincide with required expenditure reporting periods.

Section (f): Sanctions

Section (f) provides statewide and district level data on the monthly average number of recipients in sanction status, the type of sanction, the number of recipients that complied, and the average days to compliance in TANF, SNA MOE and SNA Non-MOE cases. The monthly average

number of sanctioned persons for the report year was 23,836, which represents about 8.8% of the 272,381 monthly average number of adult recipients for the period. Most (15,625 or 65.6%) of these sanctioned persons had an employment-related sanction. Each month, an average of 1,915 persons complied with requirements and ended their sanction. The average length of time to compliance for these persons was 156 days.

Section (f) also provides district level and statewide data on the number of sanction-related and work activity-related (the two overlap) fair hearings requested, the number of hearings held, and the outcomes of these hearings, for the full report year.⁴ These data are reported separately for total PA, FA and SNA cases. Readers of this section should note that the numbers reported are based on issues addressed, not hearings per se: more than one issue can be addressed at a hearing, and separate issues addressed at the same hearing can have different outcomes.

For the purposes of economy of presentation, Section (f) also contains fair hearings data on work-related issues, since these overlap with sanction-related hearings and follow a similar format. Also included in this section are data on the number and outcomes of administrative disqualification hearings, i.e., hearings initiated by districts.

Due to the large number of tables in the fair hearings section, they will not be summarized here. Readers should note, however, that outcome numbers will not sum exactly to hearing numbers since some issues initiated during the report year may still have been pending at the end of the report year, and issues from the previous year may have been resolved in the current year.

Section (g): Case Closings

All data available to meet the requirements of this section were presented in Sections (b) and (c), except for data on transitional Medicaid receipt. For this report we have discontinued presenting data on the percentage of persons from closed "family" cases (TANF or SNA MOE cases) that were Medicaid eligible in the months following case closing. This is because some follow-up data is no longer on WMS (our report source) due to changes to the Medicaid program brought on by the Affordable Care Act and the institution of New York's health care exchange.

Section (h): Substance Abuse Treatment Programs

Section (h) provides the monthly average number of PA persons residing in Congregate Care Level II drug and alcohol treatment facilities during the report period. This information is provided at the district level and by TANF, SNA MOE and SNA Non-MOE case type. For the report year, the monthly average number of persons receiving treatment in these facilities was 5,781, with most (5,621 or 97.2%) in the SNA Non-MOE program.

Section (h) also contains data on the duration of spells in these facilities, for persons entering in the period from July to December 2014. For the 5,798 entrants during this period, 12.1% had a spell of one month or less, 12.8% two months, 10.6% three months, 11.4% four months, 7.8% five months and 45.3% six months or more.

Section (i): Pregnancy Prevention Programs

TANF funding for pregnancy prevention programs was discontinued previous to the report year, so those programs are no longer included in this report. Data for non-TANF pregnancy prevention programs can be obtained from the Department of Health.

Section (j): Disabled and Work Limited Recipients

⁴ Fair hearings outcomes described in the report are issues affirmed (i.e., the agency's determination is deemed correct), issues reversed (i.e., where the agency's determination is incorrect), issues withdrawn, issues correct when made (i.e., where the agency was correct at the time the decision was made, but changes in circumstances require agency action in favor of the client), issues settled (i.e., where the issues are resolved through the Pre-Hearing Disposition process) and a catch-all "other" category.

All data available to meet the requirements of this section were reported in Section (c) above.

Section (k): Food Assistance Program

The Food Assistance Program is no longer an active program.

Section (I): Domestic Violence

Section (I) reports district level and statewide data for the report year on the number of persons indicating a current danger on their domestic violence screening form, the number of persons whose domestic violence assessments showed a credible threat, the number of persons with a waiver from program requirements as a result of domestic violence, and the number of persons with new waivers granted during the year. Also reported is the number of active waivers broken down by the program requirements that are waived (e.g., time limits, employment, child support, etc.), as well as the average duration of waivers by waiver type.

For the reporting period 13,547 persons checked that there was a current domestic violence danger to them on the screening form. During the same period, 6,924 persons underwent a full domestic violence assessment where a credible threat was confirmed, and 6,748 persons were granted waivers.⁵ For the report period 9,525 persons had domestic violence waivers, including persons whose waivers were granted previous to the report year. These persons had a total of 16,094 active waivers during the report year. The number of waivers exceeds the number of persons with waivers because waivers are specific to the requirement for which the waiver is granted, not a blanket exception from all program requirements. That is, a single domestic violence victim can have more than one waiver, say for instance if the person is exempted from both child support and work requirements. Note also that the number of active waivers for the year, like the number of persons with active waivers, includes those carried over from previous years.

Most domestic violence waivers were granted either from the requirement to cooperate in the establishment of child support (9,162), or from the requirement to participate in employment activities (6,036). Waivers active during the period averaged five months in duration.

⁵ Note that the percentage of domestic violence interviews that result in a credible threat cannot be determined by taking the ratio of interviews that result in a credible threat to the number of persons indicating a current danger. This is because some of the difference between the number indicating a threat and the number where a credible threat was found is due to the client electing not to proceed to the interview stage.

Data Tables

This page intentionally left blank

Section (a)

Applications

- Applications approved
- Application denials and reasons for denial

Table 1: Applications ApprovedTotal Public Assistance, Family Assistance and Safety Net Assistance ProgramsJuly 2014 - June 2015

| | July 2014 - June 2015 | | | | | | | | | | |
|-------------------------|-----------------------|----------------------|--------------------------|--|--|--|--|--|--|--|--|
| Local District | Total | Family Assistance | Safety Net Assistance | | | | | | | | |
| New York State | 350,683 | 104,222 | 246,461 | | | | | | | | |
| New York City | 241,795 | 65,960 | 175,835 | | | | | | | | |
| Rest of State | 108,888 | 38,262 | 70,626 | | | | | | | | |
| Albany | 3,161 | 1,305 | 1,856 | | | | | | | | |
| Allegany | 347 | 177 | 170 | | | | | | | | |
| Broome | 4,837 | 1,548 | 3,289 | | | | | | | | |
| Cattaraugus Cayuga | 688 605 | 234 244 | 454 361 | | | | | | | | |
| Chautauqua | 1,659 | 705 | 954 | | | | | | | | |
| Chemung | 550 | 233 | 317 | | | | | | | | |
| Chenango Clinton | 420 1,213 | 173 394 | 247 819 | | | | | | | | |
| Columbia | 678 | 236 | 442 | | | | | | | | |
| Cortland Delaware | 621 | 235 | 386 | | | | | | | | |
| Dutchess | 393 1,395 | 173 450 | 220 945 | | | | | | | | |
| Erie | 11,100 | 4,352 | 6,748 | | | | | | | | |
| Essex | 118 | 50 | 68 | | | | | | | | |
| Franklin Fulton | 661 | 201 | 460 | | | | | | | | |
| Genesee | 557 424 | 202 151 | 355 273 | | | | | | | | |
| Greene | 588 | 196 | 392 | | | | | | | | |
| Hamilton Herkimer | 24 622 | 13 218 | 11 404 | | | | | | | | |
| Jefferson | 1,578 | 435 | 1,143 | | | | | | | | |
| Lewis | 115 | 58 | 57 | | | | | | | | |
| Livingston Madison | 749 328 | 281 145 | 468 183 | | | | | | | | |
| Monroe | 9,472 | 3,468 | 6,004 | | | | | | | | |
| Montgomery | 570 | 299 | 271 | | | | | | | | |
| Nassau | 7,950 | 2,410 | 5,540 | | | | | | | | |
| Niagara Oneida | 2,989 2,761 | 906 1,136 | 2,083 1,625 | | | | | | | | |
| Onondaga | 6,731 | 2,627 | 4,104 | | | | | | | | |
| Ontario | 1,265 | 420 | 845 | | | | | | | | |
| Orange Orleans | 2,589 745 | 894 272 | 1,695 473 | | | | | | | | |
| Oswego | 2,090 | 786 | 1,304 | | | | | | | | |
| Otsego Putnam | 189 125 | 77 29 | 112 96 | | | | | | | | |
| Rensselaer | 1,623 | 1,041 | 582 | | | | | | | | |
| Rockland | 1,376 | 474 | 902 | | | | | | | | |
| St.Lawrence Saratoga | 1,384 299 | 566 124 | 818 175 | | | | | | | | |
| Schenectady | 2,296 | 955 | 1,341 | | | | | | | | |
| Schoharie | 145 | 64 | 81 | | | | | | | | |
| Schuyler | 237 | 87 | 150 | | | | | | | | |
| Seneca Steuben | 266 1,191 | 120 415 | 146 776 | | | | | | | | |
| Suffolk | 18,971 | 4,983 | 13,988 | | | | | | | | |
| Sullivan | 619 | 284 | 335 | | | | | | | | |
| Tioga Tompkins | 347 791 | 167 260 | 180 531 | | | | | | | | |
| Ulster | 2,070 | 751 | 1,319 | | | | | | | | |
| Warren | 435 | 144 | 291 | | | | | | | | |
| Washington Wayne | 296 455 | 137 178 | 159 277 | | | | | | | | |
| Westchester | 4,776 | 1,591 | 3,185 | | | | | | | | |
| Wyoming Vator | 159 245 | 85 | 74 142 | | | | | | | | |
| Yates | 245 | 103 | 142 | | | | | | | | |

| | | | Iblic Assistar | | | |
|-----------------------|----------------|---------------------|---------------------|--------------|----------------|--------------|
| | | | 14 - June 201 | | ce Issues | |
| Local District | Total | Financial Issues | Residence Issues | Employment | Other | Other |
| New York State | 282,554 | 38,414 | 5,352 | 64,160 | 132,370 | 42,258 |
| New York City | 149,456 | 17,361 | 334 | 50,972 | 57,697 | 23,092 |
| Rest of State | 133,098 | 21,053 | 5,018 | 13,188 | 74,673 | 19,166 |
| Albany | 4,930 | 241 | 313 | 683 | 2,661 | 1,032 |
| Allegany | 525 | 54 | 11 | 108 | 320 | 32 |
| Broome | 5,683 | 775 | 145 | 131 | 3,970 | 662 |
| Cattaraugus Cayuga | 661 771 | 43 32 | 19 43 | 61 439 | 414 249 | 124 |
| Chautauqua | 3,716 | 32 345 | 43 87 | 439 1,129 | 1,873 | 8 282 |
| Chemung | 3,013 | 322 | 161 | 220 | 1,463 | 847 |
| Chenango | 573 | 35 | 11 | 133 | 384 | 10 |
| Clinton | 920 | 11 | 16 | 65 | 591 | 237 |
| Columbia Cortland | 507 667 | 33 78 | 49 35 | 30 110 | 192 398 | 203 46 |
| Delaware | 422 | 50 | 21 | 95 | 201 | 55 |
| Dutchess | 5,356 | 779 | 203 | 505 | 2,093 | 1,776 |
| Erie | 9,014 | 513 | 173 | 1,543 | 6,042 | 743 |
| Essex | 296 | 33 | 11 | 70 | 150 | 32 |
| Franklin | 412 | 32 | 18 | 176 | 65 | 121 |
| Fulton | 946 | 98 | 39 | 402 | 232 | 175 |
| Genesee Greene | 340 186 | 23 29 | 14 16 | 96 39 | 203 90 | 4 12 |
| Hamilton | 12 | 29 6 | 0 | 2 | 90 4 | 0 |
| Herkimer | 935 | 126 | 38 | 209 | 362 | 200 |
| Jefferson | 2,016 | 380 | 47 | 52 | 984 | 553 |
| Lewis | 268 | 72 | 12 | 44 | 96 | 44 |
| Livingston | 675 | 59 | 63 | 56 | 399 | 98 |
| Madison | 318 | 39 | 26 | 99 | 142 | 12 |
| Monroe | 26,924 | 4,361 | 239 | 899 | 20,260 | 1,165 |
| Montgomery Nassau | 707 5,612 | 108 945 | 19 462 | 132 239 | 371 2,972 | 77 994 |
| | 4,913 | 545 717 | 105 | 173 | 3,235 | 683 |
| Niagara Oneida | 4,913 5,244 | 877 | 226 | 290 | 3,235 3,148 | 703 |
| Onondaga | 8,937 | 1,875 | 196 | 1,640 | 4,399 | 827 |
| Ontario | 1,471 | 106 | 150 | 122 | 967 | 126 |
| Orange | 1,885 | 156 | 203 | 66 | 946 | 514 |
| Orleans | 461 | 53 | 16 | 61 | 302 | 29 |
| Oswego | 1,363 | 73 | 63 | 154 | 947 | 126 |
| Otsego Putnam | 834 253 | 31 17 | 47 6 | 117 3 | 527 198 | 112 29 |
| Rensselaer | 253 2,346 | 524 | 120 | 3 259 | 785 | 29 658 |
| Rockland | 877 | 158 | 22 | 32 | 625 | 40 |
| St.Lawrence | 990 | 177 | 24 | 16 | 652 | 121 |
| Saratoga | 910 | 48 | 40 | 111 | 619 | 92 |
| Schenectady | 3,445 | 557 | 549 | 457 | 1,579 | 303 |
| Schoharie | 247 | 27 | 10 | 62 | 116 | 32 |
| Schuyler | 168 | 40 | 20 | 19 | 66 | 23 |
| Seneca Steuben | 458 | 46 | 56 | 76 | 262 | 18 |
| Suffolk | 1,191 7,627 | 237 3,723 | 87 144 | 315 114 | 400 1,976 | 152 1,670 |
| Sullivan | 1,305 | 106 | 109 | 138 | 573 | 379 |
| Tioga | 153 | 4 | 5 | 11 | 128 | 5 |
| Tompkins Ulster | 936 | 126 | 48 | 28 | 683 | 51 |
| UISIEI | 1,218 | 180 | 92 | 35 | 569 | 342 |

Table 2: Application Denials and Reasons for Denial

Warren

Wayne

Yates

Washington

Westchester

Wyoming

1,015

1,066

6,181

1,089

2,203

2,342

| | | July 20 |)14 - June 201 | | | |
|-------------------------|--------------|-------------|----------------|------------|--------------|-----------|
| | | Financial | Residence | Complian | | |
| Local District | Total | Issues | Issues | Employment | Other | Other |
| New York State | 92,318 | 18,135 | 1,098 | 18,689 | 47,126 | 7,270 |
| New York City | 47,629 | 7,885 | 72 | 14,385 | 21,000 | 4,287 |
| Rest of State | 44,689 | 10,250 | 1,026 | 4,304 | 26,126 | 2,983 |
| Albany | 1,241 | 127 | 66 | 184 | 851 | 13 |
| Allegany | 145 | 21 | 3 | 47 | 74 | 0 |
| Broome Cattaraugus | 1,979 | 397 | 34 | 44 | 1,457 | 47 |
| Cayuga | 174 222 | 13 10 | 2 6 | 18 129 | 141 77 | 0 0 |
| Chautauqua | 1,219 | 166 | 16 | 404 | 610 | 23 |
| Chemung | 1,214 | 147 | 13 | 59 | 577 | 418 |
| Chenango | 200 | 10 | 2 | 59 | 127 | 2 |
| Clinton Columbia | 312 216 | 1 16 | 2 8 | 29 12 | 190 74 | 90 106 |
| Cortland | 158 | 10 | o 4 | 12 50 | 88 | 2 |
| Delaware | 158 | 26 | 6 | 45 | 81 | 0 |
| Dutchess | 2,359 | 348 | 58 | 211 | 837 | 905 |
| Erie | 3,232 | 269 | 21 | 599 | 2,332 | 11 |
| Essex | 94 | 12 | 1 | 20 | 60 | 1 |
| Franklin | 115 | 13 | 3 | 65 | 22 | 12 |
| Fulton | 356 | 33 | 14 | 217 | 92 | 0 |
| Genesee Greene | 159 | 14 | 3 | 57 | 85 | 0 |
| Hamilton | 71 5 | 16 2 | 4 0 | 13 2 | 33 1 | 5 0 |
| Herkimer | 306 | 70 | 18 | 76 | 139 | 3 |
| Jefferson | 517 | 173 | 8 | 22 | 302 | 12 |
| Lewis | 82 | 30 | 2 | 16 | 34 | 0 |
| Livingston | 168 | 24 | 22 | 8 | 107 | 7 |
| Madison | 125 | 16 | 7 | 48 | 50 | 4 |
| Monroe | 9,086 | 2,102 | 47 | 274 | 6,588 | 75 |
| Montgomery | 300 | 48 | _6 | 64 | 174 | 8 |
| Nassau | 1,588 | 461 | 77 | 83 | 902 | 65 |
| Niagara | 1,472 | 335 | 18 | 48 | 1,048 | 23 |
| Oneida | 1,574 | 482 | 24 | 19 | 1,028 | 21 |
| Onondaga Ontario | 3,348 403 | 1,038 46 | 57 14 | 320 30 | 1,832 303 | 101 10 |
| Orange | 919 | 88 | 44 | 30 | 423 | 327 |
| Orleans | 154 | 19 | 6 | 16 | 109 | 4 |
| Oswego | 533 | 39 | 12 | 55 | 418 | 9 |
| Otsego | 198 | 9 | 6 | 16 | 164 | 3 |
| Putnam | 63 | 4 | 2 | 1 | 56 | 0 |
| Rensselaer | 672 | 369 | 64 | 46 | 183 | 10 |
| Rockland St.Lawrence | 382 404 | 99 | 3 | 14 | 265 | 1 |
| Saratoga | 404 230 | 104 11 | 6 10 | 1 38 | 285 171 | 8 0 |
| Schenectady | 950 | 229 | 72 | 58 58 | 563 | 28 |
| Schoharie | 70 | 9 | 3 | 20 | 36 | 2 |
| Schuyler | 59 | 9 20 | 3 | 12 | 24 | 0 |
| Seneca | 176 | 20 | 10 | 25 | 115 | 6 |
| Steuben | 472 | 121 | 23 | 138 | 157 | 33 |
| Suffolk | 2,305 | 1,636 | 29 | 7 | 603 | 30 |
| Sullivan | 655 | 60 | 34 | 63 | 275 | 223 |
| Tioga Tompkins | 80 226 | 1 48 | 3 8 | 8 0 | 67 170 | 1 0 |
| Ulster | 220 567 | 40 110 | 20 | 13 | 244 | 180 |
| Warren | 387 | 145 | 9 | 33 | 190 | 10 |
| Washington | 406 | 11 | 8 | 199 | 188 | 0 |
| Wayne | 211 | 26 | 6 | 79 | 99 | 1 |
| Westchester Wyoming | 1,810 71 | 572 2 | 73 1 | 117 36 | 906 32 | 142 0 |
| Yates | 91 | 2 18 | 5 | 30 0 | 52 67 | 0 |
| - | <u>,</u> , | | 5 | , v | 0, | |

Table 3: Application Denials and Reasons for Denial Family Assistance Program

| | | July 20 |)14 - June 201 | | | |
|-----------------------|----------------|-------------|----------------|------------|----------------|------------|
| | | Financial | Residence | Complian | | |
| Local District | Total | Issues | Issues | Employment | Other | Other |
| New York State | 190,236 | 20,279 | 4,254 | 45,471 | 85,244 | 34,988 |
| New York City | 101,827 | 9,476 | 262 | 36,587 | 36,697 | 18,805 |
| Rest of State | 88,409 | 10,803 | 3,992 | 8,884 | 48,547 | 16,183 |
| Albany | 3,689 | 114 | 247 | 499 | 1,810 | 1,019 |
| Allegany | 380 | 33 | 8 | 61 | 246 | 32 |
| Broome | 3,704 | 378 | 111 | 87 | 2,513 | 615 |
| Cattaraugus | 487 | 30 | 17 | 43 | 273 | 124 |
| Cayuga Chautauqua | 549 | 22 | 37 | 310 | 172 | 8 |
| Chemung | 2,497 1,799 | 179 175 | 71 148 | 725 161 | 1,263 886 | 259 429 |
| Chenango | 373 | 25 | 9 | 74 | 257 | 429 |
| Clinton | 608 | 10 | 14 | 36 | 401 | 147 |
| Columbia | 291 | 17 | 41 | 18 | 118 | 97 |
| Cortland | 509 | 64 | 31 | 60 | 310 | 44 |
| Delaware | 264 | 24 | 15 | 50 | 120 | 55 |
| Dutchess | 2,997 | 431 | 145 | 294 | 1,256 | 871 |
| Erie | 5,782 | 244 | 152 | 944 | 3,710 | 732 |
| Essex | 202 | 21 | 10 | 50 | 90 | 31 |
| Franklin | 297 | 19 | 15 | 111 | 43 | 109 |
| Fulton | 590 | 65 | 25 | 185 | 140 | 175 |
| Genesee | 181 | 9 | 11 | 39 | 118 | 4 |
| Greene | 115 | 13 | 12 | 26 | 57 | 7 |
| Hamilton | 7 | 4 | 0 | 0 | 3 | 0 |
| Herkimer | 629 | 56 | 20 | 133 | 223 | 197 |
| Jefferson | 1,499 | 207 | 39 | 30 | 682 | 541 |
| Lewis | 186 | 42 | 10 | 28 | 62 | 44 |
| Livingston Madison | 507 | 35 | 41 | 48 | 292 | 91 |
| Monroe | 193 17,838 | 23 2,259 | 19 192 | 51 625 | 92 13,672 | 8 1,090 |
| Montgomery | 407 | 2,259 | 192 | 68 | 13,072 | 69 |
| Nassau | 4,024 | 484 | 385 | 156 | 2,070 | 929 |
| | | 382 | 87 | | | |
| Niagara Oneida | 3,441 | 382 395 | 202 | 125 271 | 2,187 | 660 682 |
| Onondaga | 3,670 5,589 | 395 837 | 202 139 | 1,320 | 2,120 2,567 | 682 726 |
| Ontario | 1,068 | 60 | 139 | 92 | 2,567 | 116 |
| Orange | 966 | 68 | 150 | 32 29 | 523 | 187 |
| Orleans | 307 | 34 | 10 | 45 | 193 | 25 |
| Oswego | 830 | 34 | 51 | 99 | 529 | 117 |
| Otsego | 636 | 22 | 41 | 101 | 363 | 109 |
| Putnam | 190 | 13 | 4 | 2 | 142 | 29 |
| Rensselaer | 1,674 | 155 | 56 | 213 | 602 | 648 |
| Rockland | 495 | 59 | 19 | 18 | 360 | 39 |
| St.Lawrence | 586 | 73 | 18 | 15 | 367 | 113 |
| Saratoga | 680 | 37 | 30 | 73 | 448 | 92 |
| Schenectady | 2,495 | 328 | 477 | 399 | 1,016 | 275 |
| Schoharie | 177 | 18 | 7 | 42 | 80 | 30 |
| Schuyler | 109 | 20 | 17 | 7 | 42 | 23 |
| Seneca | 282 | 26 | 46 | 51 | 147 | 12 |
| Steuben | 719 | 116 | 64 | 177 | 243 | 119 |
| Suffolk | 5,322 | 2,087 | 115 | 107 | 1,373 | 1,640 |
| Sullivan Tioga | 650 73 | 46 | 75 2 | 75 | 298 61 | 156 4 |
| Tompkins | 73 | 3 78 | 2 40 | 3 28 | 513 | 4 51 |
| Ulster | 651 | 70 | 40 72 | 20 22 | 325 | 162 |
| Warren | 628 | 169 | 23 | 64 | 322 | 50 |
| Washington | 660 | 37 | 80 | 191 | 260 | 92 |
| Wayne | 494 | 39 | 25 | 105 | 274 | 51 |
| Westchester | 4,371 | 517 | 137 | 220 | 1,297 | 2,200 |
| Wyoming | 188 | 15 | 18 | 71 | 69 | 15 |
| Yates | 144 | 22 | 4 | 7 | 86 | 25 |

Table 4: Application Denials and Reasons for Denial Safety Net Assistance Program July 2014 - June 2015

This page intentionally left blank

Section (b)

Case Closings and Transfers

- Case closings by reason for closing
- Cases transferred between programs

Table 5: Case Closings by Reason Total Public Assistance July 2014 - June 2015

| July 2014 - June 2015 | | | | | | | | | |
|------------------------|----------------|------------|--------------|-------------|--------------|----------------|------------|--|--|
| | Total | Client | Financial | Residence | Compliance | | | | |
| Local District | Closings | Request | Issues | Issues | Employment | Other | Other | | |
| New York State | 306,953 | 15,102 | 63,909 | 23,030 | 31,298 | 134,747 | 38,867 | | |
| New York City | 168,085 | 4,539 | 37,109 | 6,175 | 20,133 | 65,091 | 35,038 | | |
| Rest of State | 138,868 | 10,563 | 26,800 | 16,855 | 11,165 | 69,656 | 3,829 | | |
| Albany | 3,785 | 215 | 821 | 775 | 388 | 1,496 | 90 | | |
| Allegany Broome | 465 5,726 | 44 328 | 131 1,092 | 71 609 | 36 240 | 165 3,290 | 18 167 | | |
| Cattaraugus | 689 | 105 | 133 | 93 | 53 | 287 | 18 | | |
| Cayuga | 608 | 102 | 176 | 113 | 41 | 156 | 20 | | |
| Chautauqua Chemung | 2,167 810 | 172 80 | 507 144 | 393 77 | 161 60 | 866 399 | 68 50 | | |
| Chenango | 497 | 50 | 107 | 65 | 40 | 220 | 15 | | |
| Clinton | 1,245 | 134 | 233 | 127 | 224 | 405 | 122 | | |
| Columbia Cortland | 788 712 | 54 79 | 170 220 | 164 133 | 63 31 | 317 230 | 20 19 | | |
| Delaware | 454 | 41 | 114 | 49 | 26 | 208 | 16 | | |
| Dutchess | 1,877 | 137 | 276 | 214 | 166 | 1,029 | 55 | | |
| Erie | 12,883 | 1,700 | 2,897 | 1,452 | 1,305 | 5,265 | 264 | | |
| Essex Franklin | 155 683 | 24 93 | 39 173 | 14 | 10 | 62 | 6 | | |
| Fulton | 683 709 | 93 81 | 173 | 101 47 | 174 215 | 121 196 | 21 20 | | |
| Genesee | 536 | 45 | 115 | 61 | 66 | 227 | 22 | | |
| Greene | 757 | 56 | 229 | 105 | 113 | 243 | 11 | | |
| Hamilton Herkimer | 28 743 | 6 64 | 4 131 | 6 88 | 1 92 | 9 355 | 2 13 | | |
| Jefferson | 1,742 | 160 | 387 | 177 | 163 | 805 | 50 | | |
| Lewis | 129 | 25 | 34 | 8 | 9 | 43 | 10 | | |
| Livingston | 904 370 | 82 38 | 283 68 | 146 46 | 42 44 | 308 | 43 16 | | |
| Madison Monroe | 16,058 | 38 395 | 3,044 | 40 1,119 | 44 1,103 | 158 10,105 | 292 | | |
| Montgomery | 704 | 95 | 169 | 74 | 62 | 293 | 11 | | |
| Nassau | 9,832 | 745 | 1,591 | 1,516 | 976 | 4,762 | 242 | | |
| Niagara | 3,753 | 322 | 761 | 237 | 206 | 2,113 | 114 | | |
| Oneida Onondaga | 3,901 8,918 | 225 473 | 885 1,894 | 639 733 | 280 1,005 | 1,767 4,592 | 105 221 | | |
| Ontario | 1,435 | 106 | 356 | 257 | 149 | 519 | 48 | | |
| Orange | 3,328 | 284 | 696 | 697 | 166 | 1,392 | 93 | | |
| Orleans Oswego | 910 2,593 | 49 218 | 289 357 | 142 302 | 81 202 | 317 1,420 | 32 94 | | |
| Otsego | 2,335 | 33 | 66 | 30 | 3 | 85 | 5 | | |
| Putnam | 188 | 16 | 52 | 34 | 18 | 65 | 3 | | |
| Rensselaer Rockland | 1,939 1,934 | 120 141 | 511 377 | 295 136 | 76 123 | 891 | 46 109 | | |
| St.Lawrence | 1,934 | 141 | 295 | 130 | 123 | 1,048 825 | 48 | | |
| Saratoga | 360 | 58 | 66 | 62 | 7 | 163 | 4 | | |
| Schenectady | 2,882 | 213 | 635 | 404 | 482 | 1,030 | 118 | | |
| Schoharie | 198 | 29 | 41 | 25 | 9 | 78 | 16 | | |
| Schuyler Seneca | 258 296 | 32 26 | 69 82 | 51 76 | 17 6 | 81 95 | 8 11 | | |
| Steuben | 1,387 | 192 | 278 | 177 | 226 | 501 | 13 | | |
| Suffolk | 21,319 | 1,492 | 2,589 | 1,939 | 1,228 | 13,484 | 587 | | |
| Sullivan | 784 404 | 77 51 | 124 83 | 118 | 78 | 350 | 37 | | |
| Tioga Tompkins | 404 1,078 | 51 84 | 83 266 | 116 132 | 13 38 | 122 531 | 19 27 | | |
| Ulster | 2,861 | 233 | 573 | 687 | 71 | 1,174 | 123 | | |
| Warren | 467 | 60 | 105 | 69 | 84 | 145 | 4 | | |
| Washington Wayne | 359 592 | 42 61 | 68 168 | 62 93 | 35 15 | 140 246 | 12 9 | | |
| Westchester | 8,421 | 592 | 1,557 | 1,242 | 505 | 4,329 | 196 | | |
| Wyoming | 159 | 22 | 50 | 40 | 4 | 36 | 7 | | |
| Yates | 262 | 22 | 69 | 46 | 9 | 97 | 19 | | |

Table 6: Case Closings by Reason Family Assistance Program July 2014 - June 2015

| | | | 014 - June 20 | | | | |
|-------------------------|--------------|-----------|---------------|-----------|------------|--------------|----------|
| | Total | Client | Financial | Residence | Compliance | | |
| Local District | Closings | Request | Issues | Issues | Employment | Other | Other |
| New York State | 89,535 | 7,432 | 19,468 | 6,314 | 4,538 | 47,687 | 4,096 |
| New York City | 42,578 | 2,551 | 9,835 | 1,322 | 2,638 | 23,210 | 3,022 |
| Rest of State | 46,957 | 4,881 | 9,633 | 4,992 | 1,900 | 24,477 | 1,074 |
| Albany | 1,447 | 120 | 305 | 298 | 80 | 616 | 28 |
| Allegany Broome | 253 1,870 | 32 159 | 55 349 | 43 202 | 9 42 | 105 1,063 | 9 55 |
| Cattaraugus | 253 | 63 | 37 | 37 | 13 | 96 | 7 |
| Cayuga | 224 | 66 | 44 | 37 | 7 | 65 | 5 |
| Chautauqua Chemung | 938 325 | 107 39 | 224 41 | 128 34 | 51 14 | 401 191 | 27 6 |
| Chenango | 208 | 31 | 28 | 29 | 7 | 107 | 6 |
| Clinton | 384 | 58 | 62 | 17 | 59 | 142 | 46 |
| Columbia Cortland | 274 227 | 33 39 | 59 78 | 45 36 | 8 3 | 125 67 | 4 4 |
| Delaware | 200 | 24 | 37 | 24 | 10 | 98 | 7 |
| Dutchess | 592 | 59 | 84 | 41 | 41 | 349 | 18 |
| Erie | 4,372 | 505 | 1,196 | 432 | 268 | 1,919 | 52 |
| Essex Franklin | 68 214 | 14 39 | 9 55 | 7 28 | 2 32 | 33 57 | 3 3 |
| Fulton | 260 | 41 | 54 | 14 | 39 | 105 | 7 |
| Genesee | 201 | 24 | 35 | 22 | 20 | 91 | 9 |
| Greene Hamilton | 238 16 | 30 6 | 79 2 | 45 4 | 30 0 | 49 3 | 5 1 |
| Herkimer | 306 | 34 | 42 | 38 | 25 | 163 | 4 |
| Jefferson | 486 | 92 | 114 | 49 | 13 | 207 | 11 |
| Lewis Livingston | 71 348 | 21 42 | 13 115 | 4 53 | 7 6 | 23 118 | 3 14 |
| Madison | 164 | 22 | 26 | 19 | 18 | 71 | 8 |
| Monroe | 5,416 | 199 | 1,008 | 310 | 123 | 3,692 | 84 |
| Montgomery Nassau | 370 2,599 | 61 317 | 80 566 | 26 299 | 27 95 | 174 1,258 | 2 64 |
| Niagara | 1,194 | 152 | 296 | 70 | 26 | 629 | 21 |
| Oneida | 1,633 | 143 | 357 | 243 | 60 | 808 | 22 |
| Onondaga Ontario | 3,577 462 | 244 59 | 825 122 | 305 69 | 178 21 | 1,957 169 | 68 22 |
| Orange | 1,041 | 122 | 226 | 152 | 37 | 481 | 23 |
| Orleans | 315 | 22 | 98 | 54 | 15 | 112 | 14 |
| Oswego Otsego | 1,024 88 | 124 20 | 136 16 | 80 11 | 44 0 | 621 39 | 19 2 |
| Putnam | 43 | 8 | 11 | 7 | 1 | 15 | 1 |
| Rensselaer | 1,232 | 85 | 305 | 190 | 41 | 596 | 15 |
| Rockland St.Lawrence | 675 667 | 63 78 | 141 111 | 49 46 | 14 30 | 356 383 | 52 19 |
| Saratoga | 155 | 33 | 19 | 28 | 2 | 73 | 0 |
| Schenectady | 1,061 | 107 | 226 | 155 | 60 | 462 | 51 |
| Schoharie | 80 | 14 | 8 | 9 | 3 | 38 | 8 |
| Schuyler Seneca | 87 106 | 16 8 | 18 31 | 18 29 | 2 1 | 31 35 | 2 2 |
| Steuben | 493 | 97 | 80 | 50 | 60 | 202 | 4 |
| Suffolk | 5,601 | 644 | 845 | 458 | 118 | 3,426 | 110 |
| Sullivan Tioga | 332 179 | 38 32 | 49 20 | 48 58 | 16 1 | 172 63 | 9 5 |
| Tompkins | 310 | 40 | 76 | 34 | 3 | 149 | 8 |
| Ulster | 984 152 | 129 | 198 | 195 | 9 | 408 | 45 |
| Warren Washington | 152 150 | 28 32 | 22 15 | 20 18 | 28 9 | 52 73 | 2 3 |
| Wayne | 222 | 32 | 54 | 25 | 6 | 103 | 2 |
| Westchester Wyoming | 2,599 69 | 204 18 | 492 17 | 222 12 | 62 1 | 1,576 | 43 |
| Yates | 69 102 | 18 | 22 | 12 | 3 | 19 41 | 2 8 |
| rates | 102 | 12 | 22 | 16 | 3 | 41 | ŏ |

Table 7: Case Closings by Reason Safety Net Assistance Program July 2014 - June 2015

| July 2014 - June 2015 | | | | | | | | | |
|-------------------------|----------------|-------------|--------------|--------------|--------------|--------------|-----------|--|--|
| | Total | Client | Financial | Residence | | | | | |
| Local District | Closings | Request | Issues | Issues | Employment | Other | Other | | |
| New York State | 217,418 | 7,670 | 44,441 | 16,716 | 26,760 | 87,060 | 34,771 | | |
| New York City | 125,507 | 1,988 | 27,274 | 4,853 | 17,495 | 41,881 | 32,016 | | |
| Rest of State | 91,911 | 5,682 | 17,167 | 11,863 | 9,265 | 45,179 | 2,755 | | |
| Albany | 2,338 | 95 | 516 | 477 | 308 | 880 | 62 | | |
| Allegany Broome | 212 3,856 | 12 169 | 76 743 | 28 407 | 27 198 | 60 2,227 | 9 112 | | |
| Cattaraugus | 436 | 42 | 96 | 56 | 40 | 191 | 11 | | |
| Cayuga | 384 | 36 | 132 283 | 76 | 34 | 91 465 | 15 | | |
| Chautauqua Chemung | 1,229 485 | 65 41 | 103 | 265 43 | 110 46 | 208 | 41 44 | | |
| Chenango | 289 | 19 | 79 | 36 | 33 | 113 | 9 | | |
| Clinton Columbia | 861 514 | 76 21 | 171 111 | 110 119 | 165 55 | 263 192 | 76 16 | | |
| Cortland | 485 | 40 | 142 | 97 | 28 | 163 | 15 | | |
| Delaware | 254 | 17 | 77 | 25 | 16 | 110 | 9 | | |
| Dutchess Erie | 1,285 8,511 | 78 1,195 | 192 1,701 | 173 1,020 | 125 1,037 | 680 3,346 | 37 212 | | |
| Essex | 87 | 1,100 | 30 | 7 | 8 | 29 | 3 | | |
| Franklin | 469 | 54 | 118 | 73 | 142 | 64 | 18 | | |
| Fulton | 449 | 40 | 96 | 33 | 176 | 91 | 13 | | |
| Genesee Greene | 335 519 | 21 26 | 80 150 | 39 60 | 46 83 | 136 194 | 13 6 | | |
| Hamilton | 12 | 0 | 2 | 2 | 1 | 6 | 1 | | |
| Herkimer | 437 | 30 | 89 | 50 | 67 | 192 | 9 | | |
| Jefferson Lewis | 1,256 58 | 68 4 | 273 21 | 128 4 | 150 2 | 598 20 | 39 7 | | |
| Livingston | 556 | 40 | 168 | 93 | 36 | 190 | 29 | | |
| Madison Monroe | 206 10,642 | 16 196 | 42 2,036 | 27 809 | 26 980 | 87 6,413 | 8 208 | | |
| Montgomery | 334 | 34 | 89 | 48 | 35 | 119 | 9 | | |
| Nassau | 7,233 | 428 | 1,025 | 1,217 | 881 | 3,504 | 178 | | |
| Niagara | 2,559 | 170 | 465 | 167 | 180 | 1,484 | 93 | | |
| Oneida Onondaga | 2,268 5,341 | 82 229 | 528 1,069 | 396 428 | 220 827 | 959 2,635 | 83 153 | | |
| Ontario | 973 | 47 | 234 | 188 | 128 | 350 | 26 | | |
| Orange Orleans | 2,287 595 | 162 27 | 470 191 | 545 88 | 129 66 | 911 205 | 70 18 | | |
| Oswego | 1,569 | 94 | 221 | 222 | 158 | 203 799 | 75 | | |
| Otsego | 134 | 13 | 50 | 19 | 3 | 46 | 3 | | |
| Putnam Rensselaer | 145 707 | 8 35 | 41 206 | 27 105 | 17 35 | 50 295 | 2 31 | | |
| Rockland | 1,259 | 78 | 236 | 87 | 109 | 692 | 57 | | |
| St.Lawrence | 937 | 62 | 184 | 125 | 95 | 442 | 29 | | |
| Saratoga Schenectady | 205 1,821 | 25 106 | 47 409 | 34 249 | 5 422 | 90 568 | 4 67 | | |
| Schoharie | 118 | 15 | 33 | 16 | 6 | 40 | 8 | | |
| Schuyler | 171 | 16 | 51 | 33 | 15 | 50 | 6 | | |
| Seneca Steuben | 190 894 | 18 95 | 51 198 | 47 127 | 5 166 | 60 299 | 9 9 | | |
| Suffolk | 15,718 | 848 | 1,744 | 1,481 | 1,110 | 10,058 | 477 | | |
| Sullivan | 452 | 39 | 75 | 70 | 62 | 178 | 28 | | |
| Tioga Tompkins | 225 768 | 19 44 | 63 190 | 58 98 | 12 35 | 59 382 | 14 19 | | |
| Ulster | 1,877 | 104 | 375 | 492 | 62 | 766 | 78 | | |
| Warren | 315 | 32 | 83 | 49 | 56 26 | 93 67 | 2 | | |
| Washington Wayne | 209 370 | 10 29 | 53 114 | 44 68 | 26 9 | 67 143 | 9 7 | | |
| Westchester | 5,822 | 388 | 1,065 | 1,020 | 443 | 2,753 | 153 | | |
| Wyoming Yates | 90 160 | 4 10 | 33 47 | 28 30 | 3 6 | 17 56 | 5 11 | | |
| 1 0100 | 100 | 10 | 47 | | 0 | 50 | | | |

Table 8: Cases Transferred between Public Assistance Programs July 2014 - June 2015

| | | 4 - June 2015 | | | | |
|-------------------------|----------------------|----------------------------|------------------|--|--|--|
| Cases Transfe | | Cases Transferred from | | | | |
| Family Assistance to Sa | afety Net Assistance | Safety Net Assistance to F | amily Assistance | | | |
| New York State | 17,783 | New York State | 9,357 | | | |
| New York City | 10,523 | New York City | 5,402 | | | |
| Rest of State | 7,260 | Rest of State | 3,955 | | | |
| Albany | 221 | Albany | 97 | | | |
| Allegany | 16 | Allegany | 12 | | | |
| Broome | 274 | Broome | 170 | | | |
| Cattaraugus | 26 | Cattaraugus | 13 | | | |
| Cayuga | 50 | Cayuga | 55 | | | |
| Chautauqua | 209 | Chautauqua | 62 | | | |
| Chemung | 40 | Chemung | 35 | | | |
| Chenango | 35 | Chenango | 17 | | | |
| Clinton | 56 | Clinton | 24 | | | |
| Columbia | 53 | Columbia | 23 | | | |
| Cortland | 30 | Cortland | 27 | | | |
| Delaware | 9 | Delaware | 9 | | | |
| Dutchess | 78 | Dutchess | 51 | | | |
| Erie | 890 | Erie | 434 | | | |
| Essex | 8 | Essex | 4 | | | |
| Franklin | 39 | Franklin | 16 | | | |
| Fulton | 20 | Fulton | 15 | | | |
| Genesee | 14 | Genesee | 11 | | | |
| Greene | 43 | Greene | 28 | | | |
| Hamilton | 0 | Hamilton | 0 | | | |
| Herkimer | 30 | Herkimer | 17 | | | |
| Jefferson | 69 | Jefferson | 61 | | | |
| Lewis | 6 | Lewis | 5 | | | |
| Livingston | 61 23 | Livingston | 45 | | | |
| Madison Monroe | 23 950 | Madison Monroe | 15 736 | | | |
| | 950 57 | | 11 | | | |
| Montgomery Nassau | 392 | Montgomery Nassau | 138 | | | |
| Niagara | 225 | Niagara | 135 | | | |
| Oneida | 283 | Oneida | 171 | | | |
| Onondaga | 485 | Onondaga | 289 | | | |
| Ontario | 49 | Ontario | 18 | | | |
| Orange | 220 | Orange | 47 | | | |
| Orleans | 55 | Orleans | 24 | | | |
| Oswego | 143 | Oswego | 95 | | | |
| Otsego | 9 | Otsego | 4 | | | |
| Putnam | 6 | Putnam | 2 | | | |
| Rensselaer | 115 | Rensselaer | 53 | | | |
| Rockland | 72 | Rockland | 28 | | | |
| St.Lawrence | 80 | St.Lawrence | 47 | | | |
| Saratoga | 3 | Saratoga | 1 | | | |
| Schenectady | 165 | Schenectady | 60 | | | |
| Schoharie | 11 | Schoharie | 9 | | | |
| Schuyler | 10 | Schuyler | 9 | | | |
| Seneca | 22 | Seneca | 3 | | | |
| Steuben | 56 | Steuben | 23 | | | |
| Suffolk | 692 | Suffolk | 375 | | | |
| Sullivan | 32 | Sullivan | 20 | | | |
| Tioga Tomakina | 24 | Tioga | 13 | | | |
| Tompkins | 43 | Tompkins Ulster | 23 | | | |
| Ulster Warren | 177 14 | Warren | 52 | | | |
| Washington | 14 | Warren Washington | 8 7 | | | |
| Wayne | 29 | Washington Wayne | 19 | | | |
| Westchester | 29 505 | Westchester | 274 | | | |
| Wyoming | 14 | Wyoming | 8 | | | |
| Yates | 8 | Yates | 7 | | | |
| | 5 | | | | | |

This page intentionally left blank

Section (c)

Subsidized Work Activities

- Number of recipients participating in subsidized work activities by type of activity
- Average weekly hours in subsidized work activities
- Number of recipients receiving an exemption from participating in work activities
- Months in work limited status
- Number of children receiving subsidized child care
- Expenditures in support of work activities
- Number of requests for administrative hearings see Section (f) Sanctions

Table 9: Monthly Average Number of Recipients

Participating in Subsidized Work Activities by Type of Activity and Average Weekly Hours in all Activities¹

Temporary Assistance for Needy Families July 2014 - June 2015

| | | | | Jui | y 2014 - Jul | 16 2013 | | | | | |
|----------------|---|---|------------------------|--------------------|--------------|------------------------------|----------------------|---|--------------------|--------------------|----------------------------|
| Local District | Subsidized Private Sector Employment | Subsidized Public Sector Employment | On the Job Training | Work Experience | Job Search | Job Readiness Training | Community Service | Child Care Provider for Community Service Participant | Substance Abuse | Other Treatment | Average Weekly Hours |
| New York State | 610 | 82 | 0 | 3,274 | 2,678 | - | 41 | 0 | - | - | 14 |
| New York City | 506 | - | - | 1,057 | 1,529 | - | 0 | 0 | - | - | 11 |
| Rest of State | 67 | 37 | 8 | 2,235 | 644 | 280 | 61 | <1 | 349 | 216 | 15 |
| | | | | | | | | | | | |
| Albany | 0 | 0 | 0 | 10 | 37 | 22 | 0 | 0 | 16 | 2 | 8 |
| Allegany | 1 | 0 | 0 | 10 | 5 | 0 | 5 | 0 | 1 | 0 | 13 |
| Broome | 0 | 1 | 2 | 70 | 31 | 0 | 2 | 0 | 25 | 0 | 12 |
| Cattaraugus | <1 | 0 | 3 | 7 | 1 | 0 | 0 | <1 | 4 | 0 | 18 |
| Cayuga | 0 | 0 | 0 | 11 | <1 | 0 | 0 | 0 | 0 | 0 | 11 |
| Chautauqua | 0 | 0 | 1 | 73 | 52 | 12 | 1 | 0 | 11 | 0 | 12 |
| Chemung | 0 | 0 | <1 | 9 | 13 | 9 | 1 | 0 | 4 | <1 | 13 |
| Chenango | 0 | <1 | 0 | 12 | 2 | 2 | 1 | 0 | 4 | 4 | 12 |
| Clinton | <1 | <1 | 0 | 5 | 8 | <1 | 0 | 0 | 10 | 17 | 8 |
| Columbia | 0 | 0 | 0 | <1 | 11 | 0 | <1 | 0 | 1 | <1 | 13 |
| Cortland | 0 | 0 | 0 | 5 | 0 | 1 | 1 | 0 | 7 | 0 | 8 |
| Delaware | 0 | 0 | 0 | 8 | <1 | 2 | 0 | 0 | 0 | 0 | 14 |
| Dutchess | <1 | 0 | 0 | 5 | 8 | 1 | 0 | 0 | 1 | 2 | 12 |
| Erie | 60 | 20 | 0 | 842 | 0 | 31 | <1 | 0 | <1 | 0 | 12 |
| | | | | | | | | | | | |
| Essex | 0 | 0 | 0 | 1 | 0 | 0 | 0 | 0 | 2 | 0 | 13 |
| Franklin | 0 | <1 | 0 | 3 | 0 | 3 | 0 | 0 | <1 | <1 | 13 |
| Fulton | 0 | 0 | 0 | 7 | 5 | 1 | 0 | 0 | 2 | 6 | 12 |
| Genesee | 0 | 0 | 0 | 7 | 6 | 1 | 1 | 0 | 8 | 0 | 8 |
| Greene | 0 | 0 | 0 | 3 | 10 | 0 | 3 | 0 | 4 | 0 | 13 |
| Hamilton | 0 | 0 | 0 | 0 | 0 | 0 | 0 | 0 | 0 | 0 | 0 |
| Herkimer | 0 | 0 | 0 | 11 | 0 | 4 | <1 | 0 | 4 | 2 | 16 |
| Jefferson | 0 | 0 | 0 | 28 | 0 | 0 | 0 | 0 | 7 | 18 | 13 |
| Lewis | 0 | 0 | <1 | 3 | 2 | 2 | 0 | 0 | 1 | 1 | 12 |
| Livingston | 0 | 0 | 0 | 6 | 2 | 0 | <1 | 0 | 14 | 1 | |
| Madison | 0 | 0 | 0 | 6 | 6 | 2 | 0 | 0 | 0 | <1 | 11 |
| Monroe | 2 | 1 | 1 | 390 | 0 | 10 | 0 | 0 | 120 | 11 | 11 |
| Montgomery | 0 | 0 | 0 | 8 | 29 | 0 | <1 | 0 | 120 | 1 | 6 |
| Nassau | 0 | 0 | <1 | 94 | 23 77 | 13 | 13 | 0 | 1 | 1 | 18 |
| | | | | | | | | | | | |
| Niagara | 0 | 2 | 0 | 38 | 0 | 8 | 0 | 0 | 31 | 0 | 15 |
| Oneida | 0 | 0 | 0 | 97 | 3 | 32 | <1 | 0 | 0 | <1 | 14 |
| Onondaga | 0 | 0 | <1 | 59 | 16 | 0 | 1 | 0 | 0 | 0 | 11 |
| Ontario | 1 | <1 | 0 | 7 | 11 | 5 | 0 | 0 | <1 | 0 | 7 |
| Orange | <1 | <1 | <1 | 28 | 1 | 32 | 6 | 0 | 2 | 0 | 11 |
| Orleans | 0 | <1 | 0 | 16 | <1 | 1 | 1 | 0 | 0 | 0 | 15 |
| Oswego | 0 | 5 | 0 | 17 | 1 | 13 | <1 | 0 | 8 | 0 | 14 |
| Otsego | 0 | 0 | 0 | 1 | 3 | 0 | <1 | 0 | 1 | 2 | 6 |
| Putnam | 0 | 0 | 0 | 3 | 7 | 0 | 0 | 0 | <1 | 2 | 18 |
| Rensselaer | 0 | 0 | 0 | 12 | 6 | 1 | 1 | <1 | 2 | 1 | 12 |
| Rockland | 0 | 0 | 0 | 15 | 19 | 3 | 2 | 0 | 7 | 2 | 15 |
| St. Lawrence | 1 | 1 | 0 | 42 | 2 | 34 | 2 | 0 | 5 | 10 | 15 |
| Saratoga | 0 | 0 | 0 | <1 | 1 | 0 | <1 | 0 | 1 | 0 | 5 |
| Schenectady | 0 | 0 | 0 | 3 | 34 | 2 | 2 | 0 | 1 | 2 | 11 |
| Schoharie | | 0 | | | | | | 0 | 4 | | |
| | 0 | 0 | 0 | <1 | 0 | 0 | 0 | 0 | 1 | 4 | <1 |
| Schuyler | 0 | 0 | 0 | 1 | 0 | 0 | 0 | 0 | 0 | 0 | 12 |
| Seneca | 0 | 0 | 0 | 2 | 0 | 0 | 0 | 0 | <1 | 0 | 10 |
| Steuben | 0 | 0 | 1 | 17 | 27 | 6 | 1 | 0 | <1 | 16 | 9 |
| Suffolk | 2 | 5 | 0 | 119 | 32 | 0 | 17 | 0 | 12 | 8 | 18 |
| Sullivan | 0 | 0 | 0 | 5 | 2 | 5 | 0 | 0 | 1 | 0 | 11 |
| Tioga | 0 | 0 | 0 | 6 | 6 | <1 | <1 | 0 | 2 | 1 | 12 |
| Tompkins | 0 | 0 | <1 | 9 | 0 | 4 | 0 | 0 | 2 | 0 | 15 |
| Ulster | 0 | 1 | 0 | 8 | 16 | <1 | 0 | 0 | 1 | 0 | 10 |
| Warren | 0 | 0 | 0 | <1 | 5 | 0 | 0 | 0 | 5 | 8 | 8 |
| Washington | 0 | 0 | 0 | 3 | 3 | 2 | <1 | 0 | 7 | 10 | 7 |
| Wayne | 0 | 1 | 0 | 7 | 15 | 1 | 0 | 0 | <1 | 0 | 10 |
| Westchester | 1 | <1 | 0 | 82 | 130 | 11 | 0 | 0 | 10 | 73 | 14 |
| Wyoming | 0 | 0 | 0 | 7 | <1 | 0 | 0 | 0 | 4 | 11 | 10 |
| Yates | 0 | 0 | 0 | 0 | <1 | 4 | 0 | 0 | 0 | 0 | 1 |
| | · · · · | , v | · · · · | · · | | · · · | · · | | · · · · | v | |

Table 10: Monthly Average Number of Recipients

Participating in Subsidized Work Activities by Type of Activity and Average Weekly Hours in all Activities¹

Safety Net MOE July 2014 - June 2015

| | | | | Jul | y 2014 - Jur | ie 2015 | | | | | |
|------------------|---|---|------------------------|--------------------|---------------|------------------------------|----------------------|---|--------------------|--------------------|----------------------------|
| Local District | Subsidized Private Sector Employment | Subsidized Public Sector Employment | On the Job Training | Work Experience | Job Search | Job Readiness Training | Community Service | Child Care Provider for Community Service Participant | Substance Abuse | Other Treatment | Average Weekly Hours |
| New York State | 370 | 41 | 0 | 1,721 | 1,298 | - | 13 | 0 | - | - | 13 |
| New York City | 329 | - | - | 906 | 980 | - | 0 | 0 | _ | _ | 10 |
| , | | | | | | | | | | | |
| Rest of State | 35 | 24 | 2 | 1,122 | 241 | 105 | 37 | 0 | 127 | 123 | 16 |
| Albany | 0 | 0 | 0 | 8 | 18 | 9 | 0 | 0 | 12 | 1 | 9 |
| Allegany | 0 | 0 | 0 | 5 | 1 | 0 | 3 | 0 | 0 | 0 | 14 |
| Broome | 0 | 1 | 1 | 28 | 6 | <1 | 2 | 0 | 6 | 0 | 13 |
| Cattaraugus | 0 | 0 | <1 | <1 | 0 | 0 | 0 | 0 | <1 | 0 | 19 |
| Cayuga | 0 | 0 | 0 | 2 | 0 | 0 | 0 | 0 | 0 | 0 | 7 |
| Chautauqua | 0 | 0 | <1 | 42 | 12 | 4 | 1 | 0 | 6 | 0 | 14 |
| Chemung | 0 | 0 | 0 | 3 | 3 | 3 | 0 | 0 | 1 | 0 | 9 |
| Chenango | 0 | 0 | 0 | 1 | <1 | 0 | 0 | 0 | <1 | <1 | 5 |
| Clinton | 0 | 0 | 0 | 1 | 2 | 0 | 0 | 0 | 2 | 10 | 6 |
| Columbia | 0 | 0 | 0 | 0 | 2 | 0 | <1 | 0 | <1 | 0 | 12 |
| Cortland | 0 | 0 | 0 | <1 | 0 | <1 | 0 | 0 | <1 | 0 | 2 |
| Delaware | 0 | 0 | 0 | 1 | 0 | <1 | 0 | 0 | 0 | 0 | 11 |
| Dutchess | <1 | <1 | 0 | 5 | 6 | 1 | 0 | 0 | <1 | 2 | 12 |
| Erie | 31 | 20 | 0 | 388 | 0 | 3 | <1 | 0 | 0 | 0 | 20 |
| Essex | 0 | 0 | 0 | 0 | 0 | 0 | 0 | 0 | 0 | 0 | 0 |
| Franklin | 0 | 0 | 0 | 1 | 0 | 0 | <1 | 0 | 1 | 0 | 7 |
| Fulton | <1 | 0 | 0 | 1 | 1 | <1 | 0 | 0 | 0 | 0 | 12 |
| Genesee | 0 | 0 | 0 | 1 | 2 | 0 | 0 | 0 | 1 | 0 | 6 |
| Greene | 0 | 0 | 0 | 1 | 5 | 0 | 2 | 0 | 1 | 0 | 19 |
| Hamilton | 0 | 0 | 0 | 0 | 0 | 0 | 0 | 0 | 0 | 0 | 0 |
| Herkimer | 0 | 0 | 0 | 1 | 0 | <1 | 0 | 0 | <1 | 1 | 27 |
| Jefferson | 0 | 0 | 0 | 5 | 0 | 0 | 0 | 0 | 2 | 5 | 14 |
| Lewis | 0 | 0 | 0 | <1 | 1 | <1 | 0 | 0 | <1 | <1 | 2 |
| Livingston | 0 | 0 | 0 | 2 | <1 | 0 | 0 | 0 | 2 | 0 | 10 |
| Madison | 0 | 0 | 0 | 1 | 1 | <1 | 0 | 0 | 0 | 0 | 6 |
| Monroe | 2 | 0 | <1 | 261 | 0 | 10 | 0 | 0 | 58 | 4 | 12 |
| Montgomery | 0 | 0 | 0 | 3 | 4 | 0 | <1 | 0 | 2 | 1 | 7 |
| Nassau | 0 | 0 | <1 | 84 | 45 | 6 | 17 | 0 | 1 | 1 | 18 |
| Niagara | 0 | 0 | 0 | 19 | 0 | 2 | 0 | 0 | 10 | 0 | 20 |
| Oneida | 0 | 0 | 0 | 28 | 1 | 11 | <1 | 0 | 0 | 0 | 14 |
| Onondaga | 0 | 0 | 1 | 17 | 4 | 0 | 0 | 0 | 0 | 0 | 13 |
| Ontario | 0 | 0 | 0 | 1 | 2 | <1 | 0 | 0 | 0 | 0 | 6 |
| Orange | 0 | 0 | 0 | 14 | <1 | 19 | 2 | 0 | 1 | <1 | 10 |
| Orleans | 0 | 0 | 0 | 5 | 0 | 1 | 1 | 0 | 0 | 0 | 18 |
| Oswego | 0 | 1 | 0 | 1 | 0 | 2 | 0 | 0 | 2 | 0 | 9 |
| Otsego | 0 | 0 | 0 | 0 | <1 | 0 | 0 | 0 | 0 | 0 | 1 |
| Putnam | 0 | 0 | 0 | 0 | <1 | 0 | 0 | 0 | 0 | 1 | 3 |
| Rensselaer | 0 | 0 | 0 | 5 | 2 | <1 | 0 | 0 | 1 | <1 | 13 |
| Rockland | 0 | 0 | 0 | 4 | 4 | 1 | 0 | 0 | 2 | 1 | 16 |
| St. Lawrence | <1 | 0 | 0 | 9 | 1 | 10 | <1 | 0 | 1 | 3 | 16 |
| Saratoga | 0 | 0 | 0 | 0 | 0 | 0 | 0 | 0 | 0 | 0 | 0 |
| Schenectady | 0 | 0 | 0 | 2 | 8 | <1 | 0 | 0 | 1 | 0 | 10 |
| Schoharie | 0 | 0 | 0 | 0 | 0 | 0 | 0 | 0 | 0 | <1 | 0 |
| Schuyler | 0 | 0 | 0 | 0 | 0 | 0 | 0 | 0 | 0 | 0 | 0 |
| Seneca | 0 | 0 | 0 | 0 | 0 | 0 | 0 | 0 | 0 | 0 | 0 |
| Steuben | 0 | 0 | 0 | 5 | 7 | 1 | 1 | 0 | <1 | 9 | 11 |
| Suffolk | 0 | 2 | 0 | 62 | 11 | 0 | 6 | 0 | 3 | 2 | 18 |
| Sullivan | 0 | 0 | 0 | 2 | 1 | 3 | 0 | 0 | <1 | 0 | 9 |
| Tioga | 0 | 0 | 0 | <1 | 1 | 0 | 0 | 0 | 0 | 0 | 2 |
| Tompkins | 0 | 0 | 0 | 3 | 0 | <1 | <1 | 0 | 1 | 0 | 13 |
| Ulster | 0 | <1 | 0 | 1 | 4 | 0 | 1 | 0 | 0 | 0 | 12 |
| Warren | 0 | 0 | 0 | 0 | <1 | 0 | 0 | 0 | 0 | <1 | 2 |
| Washington | 0 | 0 | 0 | 0 | 0 | <1 | 0 | 0 | 0 | 1 | 1 |
| Wayne | 0 | 0 | 0 | 1 | 2 | 0 | 0 | 0 | 0 | 0 | 9 |
| Westchester | | | | | | | | | | | 10 |
| | 1 | 0 | 0 | 101 | 87 | 19 | 0 | 0 | 11 | 81 | 16 |
| Wyoming Yates | 1 0 0 | 0 0 0 | 0 0 0 | 101 <1 0 | 87 <1 0 | 19 0 <1 | 0 0 0 | 0 0 0 | 11 1 0 | 81 2 0 | 16 2 0 |

Table 11: Monthly Average Number of Recipients

Participating in Subsidized Work Activities by Type of Activity and Average Weekly Hours in all Activities¹

Safety Net Non-MOE July 2014 - June 2015

| | | | | Jui | y 2014 - Jur | ie 2015 | | | | | |
|------------------------|---|---|------------------------|--------------------|--------------|------------------------------|----------------------|---|--------------------|--------------------|----------------------------|
| Local District | Subsidized Private Sector Employment | Subsidized Public Sector Employment | On the Job Training | Work Experience | Job Search | Job Readiness Training | Community Service | Child Care Provider for Community Service Participant | Substance Abuse | Other Treatment | Average Weekly Hours |
| New York State | 56 | 707 | 6 | 14,511 | 3,878 | 994 | 1,713 | <1 | 9,051 | 27,915 | - |
| New York City | 52 | 695 | - | 8,845 | 1,732 | - | 1,209 | - | 6,105 | 27,010 | _ |
| | | | | | | | | | - | | 10 |
| Rest of State | 4 | 12 | 6 | 5,666 | 2,146 | 994 | 504 | <1 | 2,946 | 905 | 16 |
| Albany | 0 | 0 | 0 | 11 | 76 | 6 | 4 | 0 | 145 | 1 | 13 |
| Allegany | <1 | 0 | <1 | 30 | 13 | 0 | 56 | 0 | 14 | 0 | 19 |
| Broome | 0 | 1 | 2 | 161 | 40 | 1 | 11 | 0 | 210 | 0 | 18 |
| Cattaraugus | <1 | <1 | <1 | 23 | 1 | <1 | 5 | 0 | 70 | 0 | 23 |
| Cayuga | 0 | 0 | 0 | 50 | 36 | 0 | 4 | 0 | 1 | 0 | 20 |
| Chautauqua | 0 | 0 | 1 | 151 | 96 | 30 | 22 | 0 | 63 | 1 | 19 |
| Chemung | 0 | 0 | <1 | 17 | 25 | 18 | 6 | 0 | 22 | 1 | 16 |
| Chenango | 0 | 0 | 0 | 27 | 4 | 8 | 3 | 0 | 15 | 16 | 22 |
| Clinton | 1 | 0 | 0 | 27 | 18 | <1 | 4 | 0 | 55 | 42 | 12 |
| Columbia | 0 | 0 | 0 | 26 | 17 | <1 | 3 | 0 | 17 | 1 | 27 |
| Cortland | 0 | 0 | 0 | 26 | 0 | 3 | 5 | 0 | 49 | 0 | 12 |
| Delaware | 0 | 0 | 0 | 10 | 1 | 2 | <1 | 0 | | 0 | 26 |
| Dutchess | 0 | 0 | 0 | 8 | 13 | 3 | 4 | 0 | 39 | 17 | 20 16 |
| Erie | 0 | 0 | 0 | 557 | 13 | 49 | 51 | 0 | 18 | 0 | 18 |
| | | | | 557 | | | 51 | 0 | | | 10 |
| Essex | 0 | 0 | 0 | 4 | 0 | 0 | <1 | 0 | 7 | 0 | 18 |
| Franklin | <1 | 2 | 0 | 31 | 0 | 3 | 3 | 0 | 7 | 1 | 12 |
| Fulton | 0 | 0 | 0 | 16 | 1 | 2 | 1 | 0 | 19 | 36 | 11 |
| Genesee | 0 | 0 | 0 | 7 | 6 | <1 | 0 | 0 | 36 | 0 | 17 |
| Greene | 0 | 0 | 0 | 10 | 23 | 0 | 10 | 0 | 39 | <1 | 22 |
| Hamilton | 0 | 0 | 0 | 1 | 1 | 0 | 1 | 0 | <1 | 0 | 6 |
| Herkimer | 0 | 0 | 0 | 31 | 0 | 8 | 7 | 0 | 27 | 3 | 14 |
| Jefferson | 0 | 0 | 0 | 106 | 0 | 0 | 3 | 0 | 50 | 111 | 10 |
| Lewis | 0 | 0 | 0 | 9 | 2 | 2 | 1 | 0 | 3 | 3 | 14 |
| Livingston | 0 | <1 | 0 | 37 | 11 | 1 | 1 | 0 | 31 | 0 | 9 |
| Madison | 0 | 0 | 0 | 4 | 4 | 1 | <1 | 0 | 0 | 0 | 16 |
| Monroe | 1 | 0 | 1 | 1,072 | 16 | 310 | 52 | 0 | 775 | 57 | 9 |
| Montgomery | 0 | 0 | 0 | 4 | 5 | 0 | 1 | 0 | 3 | 1 | 9 7 |
| Nassau | 0 | 1 | | 638 | 420 | 0 | | 0 | 170 | 1 | 21 |
| | - | | 0 | | | | 41 | - | | | |
| Niagara | <1 | 1 | 0 | 235 | 4 | 32 | 18 | <1 | 151 | <1 | 15 |
| Oneida | 0 | 0 | 0 | 204 | 2 | 25 | 16 | 0 | 0 | <1 | 17 |
| Onondaga | 0 | 0 | 0 | 170 | 1 | 0 | 16 | 0 | 0 | <1 | 14 |
| Ontario | 0 | 0 | 0 | 32 | 37 | 2 | 4 | 0 | 2 | <1 | 11 |
| Orange | <1 | 0 | <1 | 88 | 99 | 21 | 30 | 0 | 19 | 3 | 16 |
| Orleans | 0 | <1 | <1 | 37 | <1 | 4 | 11 | 0 | 0 | 0 | 16 |
| Oswego | 0 | 4 | 0 | 45 | 72 | 8 | 8 | 0 | 36 | 0 | 13 |
| Otsego | 0 | 0 | 0 | 5 | 8 | 0 | 2 | 0 | 7 | 6 | 9 |
| Putnam | 0 | 0 | 0 | 5 | 17 | 0 | 0 | 0 | 17 | 20 | 19 |
| Rensselaer | 0 | 0 | 0 | 9 | 26 | 0 | 4 | 0 | 17 | 7 | 12 |
| Rockland | 0 | 0 | 0 | 76 | 37 | <1 | 12 | 0 | 128 | 28 | 21 |
| St. Lawrence | 1 | <1 | <1 | 58 | 2 | 348 | 3 | 0 | 23 | 42 | 11 |
| Saratoga | 0 | <1 | 0 | 4 | 2 | 0 | 1 | 0 | 29 | 4 | 12 |
| Schenectady | 0 | <1 | 0 | 41 | 30 | 3 | 5 | 0 | 3 | 1 | 22 |
| , | | | | | | | | | | | |
| Schoharie | 0 | 0 | 0 | 4 | 0 | <1 | 1 | 0 | 11 | 13 | 12 |
| Schuyler | 0 | 0 | 0 | 7 | 4 | 0 | 1 | 0 | 0 | 0 | 18 |
| Seneca | 0 | 0 | 0 | 5 | <1 | <1 | 1 | 0 | <1 | 0 | 30 |
| Steuben | 0 | 0 | 0 | 80 | 48 | 23 | 13 | 0 | 7 | 70 | 10 |
| Suffolk | 0 | 1 | 0 | 1,012 | 540 | 0 | 29 | 0 | 313 | 2 | 25 |
| Sullivan | 0 | 0 | 0 | 12 | 3 | 4 | 1 | 0 | 17 | 1 | 18 |
| Tioga | 0 | 0 | 0 | 9 | 7 | <1 | 2 | 0 | 20 | 2 | 26 |
| Tompkins | 0 | 0 | 0 | 36 | <1 | 14 | 7 | 0 | 21 | 0 | 17 |
| Ulster | 0 | 0 | 0 | 4 | 127 | 0 | 4 | 0 | 3 | 0 | 16 |
| Warren | 0 | 0 | 0 | 2 | 4 | <1 | 1 | 0 | 8 | 9 | 9 |
| Washington | 0 | 0 | 0 | 9 | 4 | 7 | 3 | 0 | 24 | 23 | 12 |
| Wayne | 0 | 2 | 0 | 18 | 15 | 2 | 4 | 0 | 1 | <1 | 21 |
| • | - | 0 | 0 | 360 | 220 | 44 | 7 | 0 | 185 | 364 | 15 |
| Westchester | 0 | 0 | 0 | | | | | | | | |
| Westchester Wyoming | 0 | 0 | 0 | 4 | 8 | 0 | 2 | 0 | 14 | 23 | 14 |

Nonexempt Exempt Substance Work Limited Local District **Total Nonexempt** All Others Total Exempt Illness/Disability All Others Abuse New York State 42,954 3,092 39,862 25,427 12,169 1,115 12,143 New York City 25,823 1,684 24,139 13,221 5,267 7,717 Rest of State 17,131 1.409 15.723 12.206 6,902 4,426 Albany Allegany Broome Cattaraugus Cayuga Chautauqua Chemung Chenango Clinton Columbia Cortland Delaware Dutchess Erie 2,489 2,461 1,834 Essex q Franklin Fulton Genesee Greene Hamilton Herkimer Jefferson Lewis Livingston Madison 2,188 2,541 1,934 Monroe 1,186 Montgomery Nassau 1,196 1,160 Niagara Oneida 1,184 1.023 Onondaga Ontario Orange Orleans Oswego Otsego Putnam Rensselaer Rockland St.Lawrence Saratoga Schenectady Schoharie Schuyler Seneca Steuben Suffolk 1,174 1,002 Sullivan Tioga Tompkins Ulster Warren Washington Wayne Westchester Wyoming Yates

Table 12: Monthly Average Number of Recipients Receiving an Exemption from Participating in Work Activities Temporary Assistance for Needy Families July 2014 - June 2015

Table 13: Monthly Average Number of Recipients Receiving an Exemption from Participating in Work Activities Safety Net MOE Index 2015

| | | Nonexempt | | Exempt | | | | |
|-------------------------|-----------------|--------------|------------|--------------|--------------------|--------------------|------------|--|
| Local District | Total Nonexempt | Work Limited | All Others | Total Exempt | Illness/Disability | Substance Abuse | All Others | |
| New York State | 30,216 | 3,661 | 26,555 | 10,733 | 5,556 | 815 | 4,362 | |
| New York City | 22,303 | 2,626 | 19,677 | 6,958 | 3,286 | 304 | 3,368 | |
| Rest of State | 7,913 | 1,035 | 6,878 | 3,775 | 2,271 | 511 | 994 | |
| Albany | 232 | 32 | 200 | 90 | 50 | 12 | 28 | |
| Allegany Broome | 27 266 | 5 27 | 22 | 9 | 9 93 | 0 | 1 | |
| Cattaraugus | 200 | 1 | 239 7 | 143 12 | 93 | 11 1 | 39 0 | |
| Cayuga | 26 | 4 | 22 | 20 | 14 | 3 | 3 | |
| Chautauqua | 229 24 | 49 6 | 179 18 | 144 12 | 95 8 | 10 1 | 40 | |
| Chemung Chenango | 24 9 | 1 | 8 | 4 | 2 | 0 | 3 2 | |
| Clinton | 11 | 4 | 7 | 31 | 23 | 0 | 8 | |
| Columbia | 19 | 5 | 14 | 10 | 4 | 2 | 3 | |
| Cortland Delaware | 16 2 | 3 0 | 13 2 | 19 1 | 14 0 | 1 0 | 4 0 | |
| Dutchess | 45 | 15 | 30 | 54 | 38 | 1 | 16 | |
| Erie | 1,182 | 19 | 1,163 | 554 | 256 | 68 | 230 | |
| Essex | 1 | 0 | 1 | 0 | 0 | 0 | 0 | |
| Franklin Fulton | 28 3 | 2 0 | 26 3 | 11 0 | 8 0 | 0 | 2 0 | |
| Genesee | 13 | 1 | 12 | 6 | 4 | 1 | 1 | |
| Greene | 24 | 8 | 16 | 14 | 8 | 1 | 5 | |
| Hamilton Herkimer | 0 7 | 0 1 | 0 6 | 0 16 | 0 13 | 0 1 | 0 2 | |
| Jefferson | 26 | 5 | 21 | 18 | 13 | 3 | 3 | |
| Lewis | 2 | 0 | 1 | 0 | 0 | 0 | 0 | |
| Livingston Madison | 27 3 | 5 1 | 22 2 | 26 19 | 22 15 | 1 2 | 4 2 | |
| Monroe | 1,544 | 355 | 1,188 | 739 | 407 | 247 | 84 | |
| Montgomery Nassau | 29 646 | 4 37 | 25 609 | 11 211 | 6 137 | 1 13 | 4 61 | |
| Niagara | 225 | 31 | 193 | 99 | 57 | 32 | 10 | |
| Oneida Onondaga | 318 515 | 34 82 | 284 432 | 155 217 | 100 146 | 21 4 | 34 66 | |
| Ontario | 21 | 2 | 19 | 20 | 14 | 3 | 3 | |
| Orange | 271 | 17 | 255 | 128 | 94 | 6 | 29 | |
| Orleans Oswego | 24 66 | 3 16 | 21 50 | 36 44 | 26 25 | 6 6 | 5 12 | |
| Otsego | 0 | 0 | 0 | 1 | 0 | 0 | 0 | |
| Putnam | 0 | 0 | 0 | 2 | 1 | 0 5 | 1 | |
| Rensselaer Rockland | 202 45 | 7 3 | 195 42 | 43 33 | 20 21 | э 1 | 17 11 | |
| St.Lawrence | 69 | 22 | 47 | 18 | 15 | 1 | 3 | |
| Saratoga Schenectady | 0 163 | 0 9 | 0 154 | 0 65 | 0 37 | 0 4 | 0 24 | |
| Schoharie | 2 | 0 | 2 | 1 | 0 | 0 | 0 | |
| Schuyler Seneca | 10 10 | 1 0 | 9 10 | 4 10 | 4 | 0 0 | 0 2 | |
| Steuben | 43 | 9 | 34 | 42 | 35 | 2 | 5 | |
| Suffolk | 569 | 134 | 435 | 239 | 116 | 12 | 111 | |
| Sullivan Tioga | 46 3 | 10 1 | 37 2 | 14 2 | 9 2 | 1 0 | 5 0 | |
| Tompkins | 43 | 3 | 40 | 17 | 13 | 2 | 2 | |
| Ulster | 109 | 10 | 99 | 40 | 31 | 2 | 7 | |
| Warren Washington | 1 | 1 | 0 0 | 0 2 | 0 1 | 0 0 | 0 1 | |
| Washington Wayne | 2 6 | 2 | 5 | 12 | 7 | 5 | 0 | |
| Westchester | 701 | 49 | 653 | 354 | 239 | 19 | 96 | |
| Wyoming Yates | 3 0 | 0 0 | 3 0 | 2 1 | 2 0 | 1 0 | 0 1 | |

July 2014 - June 2015

| Nonexempt Exempt Local District Total Nonexempt Work Limited All Others Total Exempt Illness/Disability Substance Abuse New York State 60,855 10,745 50,110 96,098 48,890 10,197 New York City 38,595 6,712 31,884 69,636 34,504 4,430 Rest of State 22,260 4,033 18,226 26,461 14,386 5,768 Albany 592 68 524 394 179 102 Allegany 132 68 64 92 61 15 Broome 563 85 479 976 530 255 Cattaraugus 59 11 48 201 127 48 Cayuga 106 12 94 251 181 55 Chenung 47 13 34 201 137 46 Chennago 98 17 8 429 129 48 | All Others |
|---|------------|
| Local DistrictTotal NonexemptWork LimitedAll OthersTotal ExemptIllness/DisabilityAbuseNew York State60,85510,74550,11096,09848,89010,197New York City38,5956,71231,88469,63634,5044,430Rest of State22,2604,03318,22626,46114,3865,768Albany59268524394179102Allegany1326864926115Broome56385479976530255Cattaraugus59114820112748Cayuga106129425118155Chautauqua53216536753535560Chemung47133420113746Chenango9817811037313Clinton5584822912948Columbia11221911183839Cortland70145625312587Delaware3533279636Dutchess7431433,4418395Erie4,1093233,7863,0861,340718Essex633322554Franklin1543012410566619Futon | All Othors |
| New York City38,5956,71231,88469,63634,5044,430Rest of State22,2604,03318,22626,46114,3865,768Albany59268524394179102Allegany1326864926115Broome56385479976530255Cattaraugus59114820112748Cayuga106129425118155Chautauqua53216536753535560Chenung47133420113746Chenango9817811037313Clinton5584822912948Columbia11221911183839Cortland70145625312587Delaware3533279636Dutchess7431433,0861,340718Erie4,1093233,7863,0861,340718Essex633322554Franklin154301241056619Fulton211741027226Genesee18414965634Greene9031591176327 | All Others |
| Rest of State22,2604,03318,22626,46114,3865,768Albany59268524394179102Allegany1326864926115Broome56385479976530255Cattaraugus59114820112748Cayuga106129425118155Chautauqua53216536753535560Chemung47133420113746Chenango9817811037313Clinton5584822912948Columbia11221911183839Cortland70145625312587Delaware3533279636Dutchess74314334418395Erie4,1093233,7863,0861,340718Essex63332254Franklin154301241056619Fulton211741027226Genesee18414965634Greene9031591176327 | 37,011 |
| Albany59268524394179102Allegany1326864926115Broome56385479976530255Cattaraugus59114820112748Cayuga106129425118155Chautauqua53216536753535560Chemung47133420113746Chenango9817811037313Clinton5584822912948Columbia11221911183839Cortland70145625312587Delaware3533279636Dutchess74314334418395Erie4,1093233,7863,0861,340718Essex63332254Franklin154301241056619Fulton211741027226Genesee18414965634Greene9031591176327 | 30,703 |
| Allegany1326864926115Broome56385479976530255Cattaraugus59114820112748Cayuga106129425118155Chautauqua53216536753535560Chemung47133420113746Chenango9817811037313Clinton5584822912948Columbia11221911183839Cortland70145625312587Delaware3533279636Dutchess7431433,0861,340718Essex63332254Franklin154301241056619Fulton211741027226Genesee18414965634Greene9031591176327 | 6,308 |
| Allegany1326864926115Broome56385479976530255Cattaraugus59114820112748Cayuga106129425118155Chautauqua53216536753535560Chemung47133420113746Chenango9817811037313Clinton5584822912948Columbia11221911183839Cortland70145625312587Delaware3533279636Dutchess7431433,0861,340718Ersex63332254Franklin154301241056619Fulton211741027226Genesee18414965634Greene9031591176327 | 113 |
| Cattaraugus59114820112748Cayuga106129425118155Chautauqua53216536753535560Chemung47133420113746Chenango9817811037313Clinton5584822912948Columbia11221911183839Cortland70145625312587Delaware3533279636Dutchess74314334418395Erie4,1093233,7863,0861,340718Essex63332254Franklin154301241056619Fulton211741027226Genesee18414965634Greene9031591176327 | 17 |
| Cayuga106129425118155Chautauqua53216536753535560Chemung47133420113746Chenango9817811037313Clinton5584822912948Columbia11221911183839Cortland70145625312587Delaware3533279636Dutchess74314334418395Erie4,1093233,7863,0861,340718Essex63332254Franklin154301241056619Fulton211741027226Genesee18414965634Greene9031591176327 | 190 26 |
| Chautauqua53216536753535560Chemung47133420113746Chenango9817811037313Clinton5584822912948Columbia11221911183839Cortland70145625312587Delaware3533279636Dutchess74314334418395Erie4,1093233,7863,0861,340718Essex63332254Franklin154301241056619Fulton211741027226Genesee18414965634Greene9031591176327 | 15 |
| Chenango9817811037313Clinton5584822912948Columbia11221911183839Cortland70145625312587Delaware3533279636Dutchess74314334418395Erie4,1093233,7863,0861,340718Essex63332254Franklin154301241056619Fulton211741027226Genesee18414965634Greene9031591176327 | 121 |
| Clinton5584822912948Columbia11221911183839Cortland701445625312587Delaware3533279636Dutchess74314334418395Erie4,1093233,7863,0861,340718Essex63332254Franklin154301241056619Fulton211741027226Genesee18414965634Greene9031591176327 | 18 |
| Columbia11221911183839Cortland701445625312587Delaware3533279636Dutchess74314334418395Erie4,1093233,7863,0861,340718Essex63332254Franklin154301241056619Fulton211741027226Genesee18414965634Greene9031591176327 | 17 52 |
| Delaware3533279636Dutchess74314334418395Erie4,1093233,7863,0861,340718Essex63332254Franklin154301241056619Fulton211741027226Genesee18414965634Greene9031591176327 | 41 |
| Dutchess74314334418395Erie4,1093233,7863,0861,340718Essex63332254Franklin154301241056619Fulton211741027226Genesee18414965634Greene9031591176327 | 42 |
| Erie4,1093233,7863,0861,340718Essex63332254Franklin154301241056619Fulton211741027226Genesee18414965634Greene9031591176327 | 11 66 |
| Franklin154301241056619Fulton211741027226Genesee18414965634Greene9031591176327 | 1,028 |
| Fulton211741027226Genesee18414965634Greene9031591176327 | 3 |
| Genesee18414965634Greene9031591176327 | 21 |
| Greene 90 31 59 117 63 27 | 5 6 |
| | 27 |
| | 1 |
| Herkimer 65 16 49 157 91 41 | 25 |
| Jefferson 256 52 204 334 173 111 Lewis 18 3 15 18 13 3 | 50 2 |
| Livingston 166 19 147 243 176 37 | 30 |
| Madison 11 2 9 140 101 31 | 7 |
| Monroe 2,676 786 1,890 3,988 2,202 1,221 Montgomery 66 11 55 77 43 19 | 565 15 |
| Montgomery661155774319Nassau1,8412351,6061,928831232 | 866 |
| Niagara 647 127 520 773 466 194 | 113 |
| Oneida 1,159 65 1,094 1,097 738 194 | 165 |
| Onondaga 1,513 338 1,175 1,474 1,100 80 Outoria 420 440 444 64 | 293 |
| Ontario 130 12 118 230 141 61 Orange 580 70 510 601 286 166 | 28 150 |
| Orleans 105 14 91 226 145 48 | 33 |
| Oswego 486 96 390 300 166 53 | 81 |
| Otsego 17 2 15 60 40 11 Putnam 18 5 13 51 23 19 | 9 9 |
| Rensselaer 319 8 311 191 113 52 | 27 |
| Rockland 249 19 231 529 191 78 | 260 |
| St.Lawrence 509 130 379 196 111 38 Saratoga 13 10 3 104 51 40 | 46 13 |
| Saratoga 13 10 3 104 51 40 Schenectady 261 39 222 350 188 69 | 92 |
| Schoharie 29 12 17 55 42 8 | 5 |
| Schuyler 64 6 59 52 31 10 | 11 |
| Seneca 39 4 35 80 54 20 | 6 |
| Steuben 213 36 177 230 185 27 Suffolk 1,781 631 1,150 2,794 1,353 534 | 17 906 |
| Sullivan 94 32 62 120 47 54 | 20 |
| Tioga 17 2 15 92 53 25 | 14 |
| Tompkins 135 9 125 274 152 88 Ulster 671 103 569 412 250 80 | 33 72 |
| Ulster67110356841225980Warren156949339 | 73 8 |
| Washington 28 18 10 71 40 25 | 6 |
| Wayne 47 11 37 223 125 76 | 22 |
| Westchester1,1031719331,542762297Wyoming1458543215 | 483 7 |
| Yyoning 14 5 6 54 52 15 Yates 30 6 24 33 21 8 | 4 |

Table 14: Monthly Average Number of Recipients Receiving an Exemption from Participating in Work Activities Safety Net Non-MOE July 2014 - June 2015

| June 2015 | | | | | | | | |
|------------------------|----------------------------------|---------------|---------------|----------------|-------------|--|--|--|
| Local District | Total Work Limited Recipients | 0-3 Months | 4-6 Months | 7-12 Months | > 1 Year | | | |
| New York State | 18,604 | 4,079 | 4,341 | 5,537 | 4,647 | | | |
| New York City | 11,674 | 2,259 | 2,130 | 4,043 | 3,242 | | | |
| Rest of State | 6,930 | 1,820 | 2,211 | 1,494 | 1,405 | | | |
| Albany | 152 | 48 | 49 | 32 | 23 | | | |
| Allegany | 88 | 21 | 16 | 21 | 30 | | | |
| Broome | 112 | 18 | 28 | 39 | 27 | | | |
| Cattaraugus Cayuga | 17 26 | 8 13 | 4 10 | 1 0 | 4 3 | | | |
| Chautauqua | 291 | 82 | 75 | 75 | 59 | | | |
| Chemung | 33 | 15 | 13 | 3 | 2 | | | |
| Chenango Clinton | 23 26 | 9 13 | 4 6 | 9 6 | 1 1 | | | |
| Columbia | 20 30 | 10 | 10 | 9 | 1 | | | |
| Cortland | 25 | 16 | 5 | 1 | 3 | | | |
| Delaware | 6 | 3 | 2 | 1 | 0 | | | |
| Dutchess Erie | 49 956 | 24 208 | 13 639 | 7 80 | 5 29 | | | |
| Essex | 2 | 200 | 000 | 0 | 0 | | | |
| Franklin | 42 | 13 | 11 | 9 | 9 | | | |
| Fulton | 22 | 6 | 6 | 8 | 2 | | | |
| Genesee | 5 | 2 | 1 | 2 | 0 | | | |
| Greene Hamilton | 49 0 | 20 0 | 15 0 | 4 0 | 10 0 | | | |
| Herkimer | 19 | 9 | 1 | 4 | 5 | | | |
| Jefferson | 83 | 17 | 30 | 25 | 11 | | | |
| Lewis Livingston | 6 40 | 3 11 | 2 13 | 0 8 | 1 8 | | | |
| Madison | 40 | 4 | 3 | 8 0 | 8 1 | | | |
| Monroe | 1,536 | 398 | 407 | 353 | 378 | | | |
| Montgomery | 34 | 6 | 10 | 7 | 11 | | | |
| Nassau | 281 | 70 | 65 | 71 | 75 | | | |
| Niagara Oneida | 195 127 | 36 34 | 51 30 | 44 28 | 64 35 | | | |
| Onondaga | 525 | 127 | 136 | 132 | 130 | | | |
| Ontario | 20 | 9 | 5 | 4 | 2 | | | |
| Orange Orleans | 97 23 | 27 5 | 25 11 | 20 4 | 25 3 | | | |
| Oswego | 165 | 38 | 40 | 50 | 37 | | | |
| Otsego | 1 | 1 | 0 | 0 | 0 | | | |
| Putnam | 5 | 3 | 1 | 1 4 | 0 4 | | | |
| Rensselaer Rockland | 20 31 | 6 11 | 6 8 | 4 7 | 4 5 | | | |
| St.Lawrence | 173 | 43 | 36 | 32 | 62 | | | |
| Saratoga | 12 | 2 | 1 | 7 | 2 | | | |
| Schenectady | 79 | 27 | 33 | 13 | 6 | | | |
| Schoharie Schuyler | 4 10 | 2 2 | 1 | 0 4 | 1 3 | | | |
| Seneca | 4 | 1 | 2 | 4 0 | 1 | | | |
| Steuben | 61 | 17 | 15 | 17 | 12 | | | |
| Suffolk Sullivan | 913 50 | 248 11 | 238 | 225 22 | 202 10 | | | |
| Tioga | 50 8 | 2 | 7 4 | 22 | 0 | | | |
| Tompkins | 12 | 2 | 1 | 4 | 5 | | | |
| Ulster | 143 | 34 | 40 | 39 | 30 | | | |
| Warren Washington | 11 35 | 6 14 | 3 8 | 2 7 | 0 6 | | | |
| Washington | 12 | 5 | 8 4 | 2 | 1 | | | |
| Westchester | 220 | 53 | 64 | 46 | 57 | | | |
| Wyoming Xatao | 7 | 1 4 | 2 | 1 2 | 3 | | | |
| Yates | 6 | 4 | 0 | 2 | 0 | | | |

Table 15: Consecutive Number of Months in Work Limited Status Total Public Assistance

Table 16: Consecutive Number of Months in Work Limited Status by Case Category June 2015

| | | TA | NF | | | Safety N | let MOE | | Safety Net Non-MOE | | | |
|-------------------------|---------|---------|---------|----------|---------|----------|---------|----------|--------------------|----------|-----------|----------|
| Local District | 0-3 | 4-6 | 7-12 | > 1 Year | 0-3 | 4-6 | 7-12 | > 1 Year | 0-3 | 4-6 | 7-12 | > 1 Year |
| New York State | 834 | 720 | 920 | 638 | 637 | 673 | 1,154 | 1,357 | 2,608 | 2,948 | 3,463 | 2,652 |
| New York City | 412 | 319 | 601 | 390 | 380 | 408 | 881 | 1,054 | 1,467 | 1,403 | 2,561 | 1,798 |
| Rest of State | 422 | 401 | 319 | 248 | 257 | 265 | 273 | 303 | 1,141 | 1,545 | 902 | 854 |
| Albany | 12 | 11 | 6 | 4 | 11 | 10 | 11 | 4 | 25 | 28 | 15 | 15 |
| Allegany | 5 | 5 | 7 | 0 | 2 | 2 | 2 | 1 | 14 | 9 | 12 | 29 |
| Broome Cattaraugus | 6 1 | 6 2 | 9 1 | 7 1 | 4 1 | 6 0 | 12 0 | 8 0 | 8 6 | 16 2 | 18 0 | 12 3 |
| Cayuga | 5 | 4 | 0 | 0 | 1 | 3 | 0 | 2 | 7 | 2 | 0 | 1 |
| Chautauqua | 19 | 16 | 10 | 10 | 14 | 8 | 13 | 12 | 49 | 51 | 52 | 37 |
| Chemung | 5 | 4 | 2 | 0 | 2 | 2 | 1 | 2 | 8 | 7 | 0 | 0 |
| Chenango | 3 | 0 | 0 | 1 | 0 | 0 | 0 | 0 | 6 | 4 | 9 | 0 |
| Clinton Columbia | 4 3 | 2 2 | 0 5 | 1 | 1 2 | 0 0 | 4 1 | 0 0 | 8 5 | 4 8 | 2 3 | 0 0 |
| Cortland | 5 | 2 | 1 | 1 | 1 | 0 | 0 | 1 | 10 | 3 | 0 | 1 |
| Delaware | 1 | 1 | 1 | 0 | 0 | 0 | 0 | 0 | 2 | 1 | 0 | 0 |
| Dutchess | 9 | 2 | 2 | 2 | 9 | 4 | 3 | 1 | 6 | 7 | 2 | 2 |
| Erie | 41 | 36 | 1 | 3 | 14 | 15 | 2 | 6 | 153 | 588 | 77 | 20 |
| Essex Franklin | 1 4 | 0 4 | 0 2 | 0 1 | 0 1 | 0 0 | 0 0 | 0 | 1 8 | 0 7 | 0 7 | 0 8 |
| Fulton | 4 | 4 | 4 | 0 | 0 | 0 | 0 | 0 | o 4 | 4 | 4 | o 2 |
| Genesee | 2 | 0 | 2 | 0 | 0 | 1 | 0 | 0 | 0 | 0 | 0 | 0 |
| Greene | 3 | 4 | 1 | 1 | 2 | 4 | 1 | 3 | 15 | 7 | 2 | 6 |
| Hamilton | 0 | 0 | 0 | 0 | 0 | 0 | 0 | 0 | 0 | 0 | 0 | 0 |
| Herkimer Jefferson | 3 1 | 1 11 | 0 6 | 0 1 | 1 0 | 0 0 | 0 2 | 0 2 | 5 16 | 0 19 | 4 17 | 5 8 |
| Lewis | 1 | 2 | 0 | 0 | 1 | 0 | 0 | 0 | 1 | 0 | 0 | 1 |
| Livingston | 3 | 5 | 3 | 4 | 0 | 3 | 1 | 1 | 8 | 5 | 4 | 3 |
| Madison | 1 | 2 | 0 | 1 | 1 | 1 | 0 | 0 | 2 | 0 | 0 | 0 |
| Monroe Montgomery | 97 3 | 94 6 | 81 2 | 78 9 | 86 1 | 91 0 | 96 1 | 113 1 | 215 2 | 222 4 | 176 4 | 187 1 |
| Nassau | 10 | 10 | 8 | 9 | 4 | 4 | 9 | 14 | 56 | 51 | - 54 | 52 |
| Niagara | 6 | 12 | 10 | 10 | 6 | 6 | 9 | 13 | 24 | 33 | 25 | 41 |
| Oneida | 13 | 6 | 9 | 6 | 3 | 10 | 6 | 10 | 18 | 14 | 13 | 19 |
| Onondaga Ontario | 32 2 | 48 1 | 31 4 | 21 1 | 30 0 | 22 0 | 19 0 | 19 1 | 65 7 | 66 4 | 82 0 | 90 0 |
| Orange | 2 | 2 | 4 | 1 | 3 | 6 | 3 | 5 | 22 | 4 17 | 15 | 19 |
| Orleans | 2 | 4 | 0 | 0 | 0 | 3 | 1 | 0 | 3 | 4 | 3 | 3 |
| Oswego | 9 | 13 | 15 | 7 | 3 | 3 | 8 | 6 | 26 | 24 | 27 | 24 |
| Otsego Putnam | 0 0 | 0 0 | 0 1 | 0 0 | 0 0 | 0 0 | 0 0 | 0 0 | 1 3 | 0 1 | 0 0 | 0 0 |
| Rensselaer | 3 | 2 | 0 | 1 | 2 | 2 | 3 | 1 | 3 1 | 2 | 1 | 2 |
| Rockland | 3 | 0 | 1 | 0 | 2 | 1 | 1 | 1 | 6 | 7 | 5 | 4 |
| St.Lawrence | 10 | 9 | 6 | 8 | 6 | 1 | 5 | 7 | 27 | 26 | 21 | 47 |
| Saratoga Schenectady | 0 4 | 0 9 | 4 4 | 0 3 | 0 1 | 0 5 | 0 3 | 0 1 | 2 22 | 1 19 | 3 6 | 2 2 |
| Schoharie | 4 | 3 1 | 4 | 0 | 0 | 0 | 0 | 0 | 1 | 0 | 0 | 1 |
| Schuyler | 1 | 1 | 2 | 0 | 0 | 0 | 1 | 0 | 1 | 0 | 1 | 3 |
| Seneca | 1 | 1 | 0 | 0 | 0 | 0 | 0 | 0 | 0 | 1 | 0 | 1 |
| Steuben | 7 | 4 | 4 | 2 | 3 | 1 | 2 | 4 | 7 | 10 | 11 | 6 |
| Suffolk Sullivan | 46 1 | 33 3 | 50 5 | 38 2 | 26 2 | 32 1 | 27 5 | 44 3 | 176 8 | 173 | 148 12 | 120 5 |
| Tioga | 1 | 3 1 | 5 1 | 2 | 2 | 0 | 5 1 | 3 0 | o 1 | 3 | 0 | 5 0 |
| Tompkins | 0 | 0 | 2 | 1 | 1 | 0 | 1 | 1 | 1 | 1 | 1 | 3 |
| Ulster | 7 | 3 | 6 | 3 | 2 | 1 | 4 | 4 | 25 | 36 | 29 | 23 |
| Warren | 2 | 2 | 0 2 | 0 2 | 0 | 0 0 | 1 0 | 0 | 4 | 1 7 | 1 | 0 |
| Washington Wayne | 6 3 | 1 | 2 | 2 | 0 | 0 | 0 | 1 0 | 8 2 | 7 2 | 5 2 | 3 1 |
| Westchester | 8 | 10 | 5 | 5 | 8 | 16 | 14 | 11 | 37 | 38 | 27 | 41 |
| Wyoming | 1 | 0 | 0 | 2 | 0 | 0 | 0 | 0 | 0 | 2 | 1 | 1 |
| Yates | 1 | 0 | 1 | 0 | 0 | 0 | 0 | 0 | 3 | 0 | 1 | 0 |

| | July 2014 | - June 2015 | |
|------------------------|------------|-------------|------------|
| | | Public | |
| Local District | Low Income | Assistance | Total |
| New York State | 59,471 | 66,009 | 125,480 |
| New York City | 26,587 | 55,802 | 82,389 |
| Rest of State | 32,884 | 10,207 | 43,091 |
| Albany | 1,095 | 446 | 1,541 |
| Allegany | 107 | 13 | 120 |
| Broome | 764 | 201 | 965 |
| Cattaraugus | 355 | 4 | 359 |
| Cayuga | 367 | 20 | 387 |
| Chautauqua | 794 | 214 | 1,008 |
| Chemung | 675 | 39 | 714 |
| Chenango | 62 | 25 | 87 |
| Clinton | 206 | 18 | 224 |
| Columbia | 128 | 36 | 164 |
| Cortland | 136 | 24 | 160 |
| Delaware | 181 | 4 | 185 |
| Dutchess | 759 | 27 | 786 |
| Erie | 2,450 | 1,701 | 4,151 |
| Essex | 40 | 10 | 50 |
| Franklin | 194 | 15 | 209 |
| Fulton | 99 | 8 | 107 |
| Genesee | 148 | 25 | 173 |
| Greene | 31 | 38 | 69 |
| Hamilton | 5 | 0 | 5 |
| Herkimer | 187 | 26 | 213 |
| Jefferson Lewis | 292 63 | 20 8 | 312 71 |
| Livingston | 202 | 51 | 253 |
| Madison | 96 | 15 | 111 |
| Monroe | 3,481 | 2,407 | 5,888 |
| Montgomery | 135 | 39 | 174 |
| Nassau | 4,501 | 575 | 5,076 |
| Niagara | 207 | 104 | 311 |
| Oneida | 1,268 | 434 | 1,702 |
| Onondaga | 2,268 | 958 | 3,226 |
| Ontario | 230 | 38 | 268 |
| Orange | 397 | 379 | 776 |
| Orleans | 163 | 30 | 193 |
| Oswego | 421 | 77 | 498 |
| Otsego | 119 | 16 | 135 |
| Putnam | 71 | 10 | 81 |
| Rensselaer Rockland | 427 691 | 201 137 | 628 828 |
| St.Lawrence | 349 | 79 | 428 |
| Saratoga | 343 | 11 | 358 |
| Schenectady | 867 | 176 | 1,043 |
| Schoharie | 71 | 16 | 87 |
| Schuyler | 71 | 8 | 87 79 |
| Seneca | 64 | 22 | 86 |
| Steuben | 365 | 71 | 436 |
| Suffolk | 2,245 | 758 | 3,003 |
| Sullivan | 172 | 45 | 217 |
| Tioga | 253 | 57 | 310 |
| Tompkins | 253 | 36 | 289 |
| Ulster | 471 | 81 | 552 |
| Warren | 269 | 8 | 277 |
| Washington | 183 | 13 | 196 |
| Wayne | 110 | 7 | 117 |
| Westchester | 2,822 | 406 | 3,228 |
| Wyoming | 106 | 15 | 121 |
| Yates | 51 | 5 | 56 |

Table 17: Average Number of Children Receiving Subsidized Child CareFunded under the NYS Child Care Block Grant²July 2014 - June 2015

| | Federal | State | Local | Total |
|--|---------------|-------------|---------------|---------------|
| Family Assistance (TANF 265 Fund) | \$132,942,855 | \$3,893,633 | \$28,313,414 | \$165,149,902 |
| Safety Net | \$0 | \$3,473,737 | \$61,839,720 | \$65,313,457 |
| Supplemental Nutrition Assistance Program Employment and Training (SNAP - 261 Fund) | \$89,227,233 | \$1,802,103 | \$69,354,586 | \$160,383,922 |
| Total | \$222,170,088 | \$9,169,473 | \$159,507,720 | \$390,847,281 |

Table 18: Expenditures in Support of Work ActivitiesOctober 2013 through September 2014

Section (c) Subsidized Work Activities Footnotes

1 Figures for New York State and New York City for TANF and SNA MOE are based on sample data from the Federal TANF and SNA MOE quarterly disaggregated reports submitted to the US Department of Health and Human Services for the period of July 2014 to June 2015. This is the only source for New York City and thus statewide data on TANF and SNA MOE work participation. Data for all other districts is derived from the Welfare Reporting and Tracking System, which contains all necessary data for this purpose (there is insufficient sample size to develop work activity estimates for non-New York City districts from the federal samples). As a result, New York City and rest of state figures will not sum to the statewide total. Recipients may be participating in more than one activity. Subsidized Private Sector Employment for New York City includes Subsidized Public Sector Employment. For sample-based data the Job Readiness Training, Substance Abuse and Other Treatment activities are included in the Job Search category.

Figures for New York City SNA Non-MOE are derived from work participation reports provided by the New York City Human Resources Administration (HRA). The HRA reports do not include hours in activities. All other SNA Non-MOE data is derived from the Welfare Reporting and Tracking System.

Due to rounding in the calculation of averages, the total averages may not equal summation of the individual averages. Dashes signify that the cell is not part of the reporting data set for that activity and region.

SN Non-MOE activity counts for Subsidized Private Sector Employment, Subsidized Public Sector Employment, On-the-Job Training, Work Experience, Job Search, Job Readiness Training, Community Service, Child Care Provider for Community Service Participant, Substance Abuse Treatment, and Other Treatment may include referred for enrollment, conciliation and referred for noncompliance/sanction counts.

2 Data sources. For rest of state counties, child care payments in the Welfare Reporting and Tracking System database are extracted retrospectively for each month. Low Income Day Care children are those with a case type of 20 (Medical Assistance), 24 (Medical Assistance - Family Health Plus), 31 (Non-PA Supplemental Nutrition Assistance Program), or 40 (Services) and Services Type Suffix R (Low Income Day Care). Public Assistance Day care children are those with a case type of 11 (Family Assistance), 12 (Safety Net FP Non-Cash), 16 (Safety Net FNP Cash), 17 (Safety Net FNP Non-Cash), 19 (Emergency Assistance to Families), 32 (PA/Non-PA), or 40 (Services) and Services Type Suffix S (PA Day Care) or E (Emergency Assistance to Families). For New York City, a monthly data file of all cases with child care authorizations from the Administration for Children's Services (ACS) and the Human Resources Administration (HRA) is forwarded to OCFS. New York City case types are estimated using the designation ACS (low income) or HRA (PA) as provided by New York City. Numbers of children receiving subsidized child care includes subsidies funded under the NYS Child Care Block Grant as well as supplemental child care subsidy funding under the American Recovery and Reinvestment Act.

A monthly average of 995 additional child care subsidies were also distributed through several demonstration projects for students at CUNY and SUNY schools and migrant farm workers through NYS Department of Agriculture and Markets. These additional subsidies are not included in Table 17.

Section (d)

Unsubsidized Work Activities

- Number of recipients in unsubsidized employment
- Average weekly hours in unsubsidized employment
- Number of requests for administrative hearings see Section (f) Sanctions

| July 2014 - June 2015 | | | | | | | | | | | | |
|-----------------------|------------|-------------------|-----------------------|----------|-------------------|-----------------------|--|--|--|--|--|--|
| | Monthl | y Average Rec | ipients | Aver | age Weekly H | lours | | | | | | |
| Local District | TANF | Safety Net MOE | Safety Net Non-MOE | TANF | Safety Net MOE | Safety Net Non-MOE | | | | | | |
| New York State | 21,552 | 14,070 | 5,908 | 25 | 27 | - | | | | | | |
| New York City | 13,473 | 10,077 | 3,817 | 26 | 28 | - | | | | | | |
| Rest of State | 6,723 | 3,324 | 2,091 | 23 | 24 | 19 | | | | | | |
| Albany | 195 | 108 | 37 | 23 | 23 | 22 | | | | | | |
| Allegany | 37 | 13 | 17 | 21 | 23 | 12 | | | | | | |
| Broome | 177 | 102 | 74 | 22 | 24 | 17 | | | | | | |
| Cattaraugus | 27 | 2 | 13 | 23 | 28 | 20 | | | | | | |
| Cayuga | 42 | 12 | 19 | 23 | 26 | 17 | | | | | | |
| Chautauqua | 191 | 83 | 38 | 23 | 23 | 19 | | | | | | |
| Chemung | 25 21 | 11 5 | 10 14 | 21 | 23 | 18 | | | | | | |
| Chenango Clinton | 21 30 | э 8 | 14 | 20 27 | 18 23 | 15 23 | | | | | | |
| Columbia | 30 | 7 | 14 | 27 | 23 | 23 | | | | | | |
| Cortland | 41 | 11 | 22 | 23 | 25 25 | 19 | | | | | | |
| Delaware | 18 | 1 | 10 | 21 | 9 | 15 | | | | | | |
| Dutchess | 36 | 18 | 16 | 21 | 25 | 17 | | | | | | |
| Erie | 1,000 | 550 | 166 | 24 | 26 | 19 | | | | | | |
| Essex | 5 | <1 | 2 | 24 | 6 | 14 | | | | | | |
| Franklin | 29 | 10 | 16 | 20 | 23 | 16 | | | | | | |
| Fulton | 15 | 1 | 5 | 26 | 10 | 18 | | | | | | |
| Genesee | 22 | 6 | 5 | 23 | 29 | 20 | | | | | | |
| Greene | 36 | 15 | 13 | 23 | 27 | 21 | | | | | | |
| Hamilton | <1 | 0 | 1 | 6 | 0 | 7 | | | | | | |
| Herkimer | 22 | 4 | 11 | 19 | 22 | 15 | | | | | | |
| Jefferson | 42 | 6 | 26 | 22 | 19 | 18 | | | | | | |
| Lewis | 5 | 1 | 3 | 16 | 9 | 16 | | | | | | |
| Livingston | 56 | 13 | 11 | 22 | 23 | 22 | | | | | | |
| Madison | 20 | 2 | 2 | 25 | 20 | 27 | | | | | | |
| Monroe Montgomery | 863 60 | 595 11 | 226 3 | 22 22 | 24 22 | 17 15 | | | | | | |
| Nassau | 60 427 | 251 | 3 267 | 22 | 22 | 15 20 | | | | | | |
| | | | | | | | | | | | | |
| Niagara Oneida | 193 343 | 86 152 | 51 89 | 20 23 | 22 25 | 16 21 | | | | | | |
| Onondaga | 453 | 189 | 89 84 | 23 | 23 | 14 | | | | | | |
| Ontario | -50 59 | 15 | 18 | 20 | 24 | 20 | | | | | | |
| Orange | 240 | 154 | 73 | 23 | 25 | 18 | | | | | | |
| Orleans | 37 | 12 | 28 | 22 | 24 | 22 | | | | | | |
| Oswego | 100 | 16 | 31 | 22 | 22 | 19 | | | | | | |
| Otsego | 6 | 0 | 8 | 24 | 0 | 14 | | | | | | |
| Putnam | 3 | <1 | 6 | 14 | 2 | 14 | | | | | | |
| Rensselaer | 193 | 85 | 5 | 22 | 24 | 25 | | | | | | |
| Rockland | 82 | 24 | 32 | 24 | 28 | 17 | | | | | | |
| St. Lawrence | 80 | 27 | 93 | 22 | 26 | 15 | | | | | | |
| Saratoga | 10 | 0 | 4 | 25 | 0 | 11 | | | | | | |
| Schenectady | 112 | 56 | 18 | 22 | 24 | 21 | | | | | | |
| Schoharie | 15 | 2 | 7 | 21 | 21 | 16 | | | | | | |
| Schuyler | 12 | 6 | 10 | 20 | 26 | 16 | | | | | | |
| Seneca Steuben | 20 72 | 7 26 | 4 30 | 26 23 | 21 26 | 14 19 | | | | | | |
| Suffolk | 586 | 302 | 219 | 23 24 | 26 26 | 19 20 | | | | | | |
| Sullivan | 30 | 17 | 219 | 24 | 20 24 | 20 | | | | | | |
| Tioga | 15 | 1 | 4 | 24 | 24 | 19 | | | | | | |
| Tompkins | 43 | 20 | 27 | 21 | 24 | 17 | | | | | | |
| Ulster | 123 | 38 | 37 | 20 | 20 | 13 | | | | | | |
| Warren | 10 | <1 | 3 | 23 | 8 | 23 | | | | | | |
| Washington | 18 | 1 | 4 | 22 | 22 | 19 | | | | | | |
| Wayne | 25 | 2 | 12 | 24 | 20 | 22 | | | | | | |
| Westchester | 357 | 241 | 131 | 24 | 24 | 21 | | | | | | |
| Wyoming | 8 | 2 | 5 | 21 | 34 | 17 | | | | | | |
| Yates | 5 | <1 | 3 | 24 | 1 | 20 | | | | | | |

Table 19: Monthly Average Number of Recipients Participating in Unsubsidized WorkActivities and Average Weekly Hours1July 2014 - June 2015

Section (d) Unsubsidized Work Activities Footnotes

1 Figures for New York State and New York City for TANF and SNA MOE are based on sample data from the Federal TANF and SNA MOE quarterly disaggregated reports submitted for the period of July 2014 to June 2015, and New York City SNA Non-MOE data is derived from reports provided by the New York City Human Resources Administration. All data for other districts are extracted from the Welfare Reporting and Tracking System. See footnote 1 in Section (c) for details. Due to the use of sample data for TANF and SNA MOE, for New York City and Statewide data New York City and Rest of State figures will not sum to the Statewide total. Due to rounding in the calculation of averages, the total averages may not equal summation of the individual averages. New York City does not report hours for Safety Net Non-MOE cases.

SN Non-MOE activity counts for Unsubsidized Employment may include referred for employment, conciliation and referred for noncompliance/sanction counts.

This page intentionally left blank

Section (e)

Training and Educational Activities

- Number of recipients in training or educational activities by type of activity
- Average weekly hours in training or educational activities
- Expenditures see Section (c) Subsidized Work Activities

Table 20: Monthly Average Number of Recipients

Participating in Training and Education by Type of Activity and Average Weekly Hours in all Activities¹ Temporary Assistance for Needy Families

July 2014 - June 2015

| Local District | Vocational Education | Job Skills Training | Educational Training | Secondary School or Equivalent | Teen Head of Household | Other Activities | Average Weekly Hours |
|----------------------|-------------------------|------------------------|-------------------------|--------------------------------------|---------------------------|------------------|----------------------------|
| New York State | 1,613 | 1,179 | 457 | 0 | - | - | 17 |
| New York City | 1,013 | 1,179 | 144 | 0 | - | - | 18 |
| Rest of State | 437 | 211 | 400 | 52 | | - 19 | 13 |
| | | | | | 20 | | |
| Albany | 15 | 8 | 18 | 1 | 0 | 0 | 13 |
| Allegany | 3 | 41 | 1 | 0 | 0 | 0 | 5 |
| Broome | 8 | <1 | 19 | <1 | <1 | <1 | 12 |
| Cattaraugus | 2 | 2 | <1 | 1 | <1 | 0 | 18 |
| Cayuga | 1 | 0 | 2 | 0 | 0 | 0 | 3 |
| Chautauqua | 7 | <1 | 2 | 1 | <1 | 0 | 15 |
| Chemung | 2 | 0 | 5 | <1 | 0 | 4 | 10 |
| Chenango | 0 | 0 | 2 | 6 | 0 | 0 | 3 |
| Clinton | 1 | 0 | 0 | 3 | 0 | <1 | 11 |
| Columbia | 0 | 0 | 1 | 0 | 0 | 0 | 1 |
| Cortland | 3 | 0 | 0 | 1 | 0 | 1 | 15 |
| Delaware | 1 | 0 | 0 | <1 | 0 | 0 | 27 |
| Dutchess | <1 | 2 | 1 | <1 | 0 | 0 | 5 |
| Erie | 17 | 68 | 35 | 2 | 6 | 0 | 11 |
| Essex | 0 | 0 | 0 | 0 | 0 | 0 | 0 |
| Franklin | <1 | 0 | 2 | 0 | 0 | 0 | 5 |
| Fulton | 0 | <1 | <1 | <1 | <1 | 0 | 4 |
| Genesee | 1 | 0 | <1 | 0 | 0 | 0 | 9 |
| Greene | <1 | <1 | 0 | 1 | 0 | 0 | 11 |
| Hamilton | 0 | 0 | 0 | 0 | 0 | 0 | 0 |
| Herkimer | 1 | 0 | 6 | <1 | 0 | 0 | 10 |
| Jefferson | <1 | 0 | 0 | 4 | 0 | 0 | 7 |
| Lewis | 0 | 0 | 0 | 4 | 0 | 0 | 0 |
| Livingston | 1 | 0 | 7 | 5 | 0 | 0 | 5 |
| Madison | 2 | 0 | 0 | -5 <1 | 0 | 0 | 27 |
| Monroe | 116 | 12 | 85 | | | 0 | 27 18 |
| | | | | <1 | 2 | | |
| Montgomery Nassau | 0 | 0 | 2 | 1 | 0 | 0 | 3 |
| | 48 | 5 | 8 | 0 | 0 | <1 | 17 |
| Niagara | 23 | 0 | 27 | <1 | 1 | 1 | 11 |
| Oneida | 5 | 0 | 73 | 3 | 1 | <1 | 11 |
| Onondaga | 20 | 34 | 30 | 1 | 3 | 0 | 7 |
| Ontario | 4 | 2 | 13 | <1 | 0 | 1 | 7 |
| Orange | 8 | <1 | 5 | <1 | <1 | 0 | 9 |
| Orleans | <1 | 0 | 1 | 2 | 0 | 0 | 8 |
| Oswego | 2 | 0 | 2 | <1 | 0 | 0 | 8 |
| Otsego | 0 | 0 | 1 | 0 | 0 | 0 | 0 |
| Putnam | <1 | 0 | 1 | <1 | 0 | 0 | 6 |
| Rensselaer | 14 | <1 | 3 | 3 | 0 | 0 | 14 |
| Rockland | 1 | <1 | 0 | <1 | <1 | 0 | 8 |
| St. Lawrence | 7 | <1 | 1 | <1 | 3 | 0 | 21 |
| Saratoga | 0 | 0 | 0 | 0 | 0 | 0 | 0 |
| Schenectady | 16 | <1 | 19 | <1 | 0 | <1 | 11 |
| Schoharie | 0 | 4 | <1 | 0 | 0 | 6 | 7 |
| Schuyler | 0 | 0 | 0 | 0 | 0 | 0 | 0 |
| Seneca | 1 | 0 | 0 | 1 | 0 | 0 | 7 |
| Steuben | 4 | 3 | 6 | <1 | 0 | 4 | 11 |
| Suffolk | 57 | 17 | 4 | 3 | 3 | 0 | 23 |
| Sullivan | <1 | <1 | 1 | <1 | 0 | 0 | 5 |
| Tioga | <1 | 0 | 0 | 3 | 0 | 1 | 12 |
| Tompkins | 6 | 0 | <1 | 0 | 0 | 0 | 12 |
| Ulster | 8 | <1 | 0 | 0 | 0 | 0 | 12 |
| Warren | o 1 | <1 0 | 0 | 0 <1 | 0 | 0 | 24 |
| Washington | 0 | 0 | 0 | <1 | 0 | 0 | 24 |
| Wayne | 0 | 0 | 0 | <1 | 0 | 0 | 8 13 |
| | | | | | | - | |
| Westchester | 31 | 6 | 17 | <1 | 0 | <1 | 13 |
| Wyoming Vates | 1 | 0 | 0 | 3 | 0 | 0 | 11 |
| Yates | 0 | 5 | 0 | 0 | 0 | 0 | 1 |

Table 21: Monthly Average Number of Recipients

Participating in Training and Education by Type of Activity and Average Weekly Hours in all Activities¹

Safety Net MOE July 2014 - June 2015

| Local District | Educational Training | Secondary School or Equivalent | Teen Head of Household | Other Activities | Average Weekly Hours |
|------------------------|-------------------------|--------------------------------------|---------------------------|------------------|----------------------------|
| New York State 714 769 | 176 | 0 | - | - | 16 |
| | | | | | |
| New York City 599 713 | 47 | 0 | - | - | 16 |
| Rest of State 104 91 | 103 | 7 | 0 | 4 | 12 |
| Albany 4 4 | 1 | 0 | 0 | 0 | 13 |
| Allegany 0 6 | <1 | 0 | 0 | 0 | 3 |
| Broome 3 <1 | 4 | 0 | 0 | 0 | 11 |
| Cattaraugus <1 <1 | 0 | 0 | 0 | 0 | 2 |
| - | 1 | 0 | 0 | 0 | 2 |
| | | | | | |
| Chautauqua 2 <1 | 0 | <1 | 0 | 0 | 17 |
| Chemung 0 0 | 1 | 0 | 0 | 2 | 2 |
| Chenango 0 0 | 0 | <1 | 0 | 0 | <1 |
| Clinton 1 0 | 0 | 1 | 0 | <1 | 12 |
| Columbia 0 0 | 0 | 0 | 0 | 0 | 0 |
| Cortland 1 0 | 0 | 0 | 0 | 0 | 12 |
| Delaware 0 0 | 0 | 0 | 0 | 0 | 0 |
| Dutchess 0 1 | ů 1 | 0 | 0 | 0 | 9 |
| | | | | | |
| | 19 | 0 | 0 | 0 | 9 |
| Essex 0 0 | 0 | 0 | 0 | 0 | 0 |
| Franklin 0 0 | 1 | 0 | 0 | 0 | 2 |
| Fulton 0 0 | <1 | 0 | 0 | <1 | 1 |
| Genesee <1 0 | 0 | 0 | 0 | 0 | 5 |
| Greene 0 0 | 0 | <1 | 0 | 0 | 1 |
| Hamilton 0 0 | 0 | 0 | 0 | 0 | |
| | | | | | 0 |
| Herkimer <1 0 | <1 | 0 | 0 | 0 | 2 |
| Jefferson 0 0 | 0 | 1 | 0 | 0 | 1 |
| Lewis 0 0 | 0 | 0 | 0 | 0 | 0 |
| Livingston 0 0 | 0 | 1 | 0 | 0 | 4 |
| Madison 0 0 | 0 | 0 | 0 | 0 | 0 |
| Monroe 38 11 | 29 | 0 | 0 | 0 | 16 |
| Montgomery 0 0 | 1 | 0 | 0 | 0 | 3 |
| Nassau 11 1 | 7 | 0 | 0 | 0 | 14 |
| | | | | - | |
| Niagara 5 0 | 6 | 0 | 0 | <1 | 11 |
| Oneida 1 0 | 9 | 0 | 0 | 0 | 9 |
| Onondaga 3 4 | 5 | 0 | 0 | 0 | 7 |
| Ontario 1 1 | 2 | <1 | 0 | 0 | 6 |
| Orange 2 0 | 3 | 0 | 0 | 0 | 5 |
| Orleans 0 0 | <1 | 1 | 0 | 0 | 2 |
| Oswego <1 0 | <1 | 0 | 0 | 0 | 5 |
| - | 0 | 0 | 0 | 0 | 0 |
| 5 | | | | | |
| Putnam 0 0 | 0 | 0 | 0 | 0 | 0 |
| Rensselaer 3 0 | <1 | 2 | 0 | <1 | 13 |
| Rockland <1 <1 | 0 | 0 | 0 | 0 | 5 |
| St. Lawrence 1 0 | 0 | 0 | 0 | 0 | 3 |
| Saratoga 0 0 | 0 | 0 | 0 | 0 | 0 |
| Schenectady 2 0 | 2 | 0 | 0 | 0 | 9 |
| | | | | | |
| - | 0 | 0 | 0 | 1 | 3 |
| Schuyler 0 0 | 0 | 0 | 0 | 0 | 0 |
| Seneca 1 0 | 0 | 0 | 0 | 0 | 4 |
| Steuben <1 <1 | 1 | 0 | 0 | 1 | 2 |
| Suffolk 9 5 | 2 | <1 | 0 | 0 | 22 |
| Sullivan <1 0 | <1 | 0 | 0 | 0 | 2 |
| Tioga 0 0 | 0 | 0 | 0 | 0 | 0 |
| Tompkins 0 0 | 0 | 0 | 0 | 0 | 0 |
| | | | | | |
| Ulster 1 1 | 0 | 0 | 0 | 0 | 15 |
| Warren 0 0 | 0 | 0 | 0 | 0 | 0 |
| Washington 0 0 | 0 | 0 | 0 | 0 | 0 |
| Wayne <1 0 | 0 | <1 | 0 | 0 | 7 |
| Westchester 12 3 | 8 | 0 | 0 | <1 | 14 |
| Wyoming 0 0 | 0 | 0 | 0 | 0 | 0 |
| | | | | | |

Table 22: Monthly Average Number of Recipients

Participating in Training and Education by Type of Activity and Average Weekly Hours in all Activities¹

Safety Net Non-MOE July 2014 - June 2015

| Vacational Education bb Skills Training Educational School or Equivalent Teen Head or HouseNot Oner Active HouseNot New New New New New New New New Cris Education Use School or School or New York Stup Use School or School or | | | July | 2014 - June 2 | 2015 | | | |
|---|----------------|-------|-------|---------------|-----------|----|------------------|--------|
| New York Dialo 1072 2.608 630 33 12 28 - Rest of State 231 338 360 33 12 26 15 Albany 2 4 8 <1 <1 0 12 Albany 2 4 8 <1 <1 0 126 Albany 2 4 8 <1 <1 0 14 Cattaraugus 1 13 1 1 0 0 144 Cattaraugus <1 1 1 1 1 0 4 0 0 4 Chautaugus <1 1 0 <1 0 < | Local District | | | | School or | | Other Activities | Weekly |
| New York City Part of State 231 328 360 33 12 26 15 Abany 2 4 8 <1 | | 1 072 | 2 608 | 630 | 33 | 12 | 26 | |
| Resit of Suite231338360331122615Allagary248019Broome3123111011Broome3123111014Cattaraugus11111014Cattaraugus1111014Chaulaugua11410914Chaulaugua10210214Chaulaugua101400014Chaulaugua100000141010Chaulaugua11000001617Chaulaugua111100001017Esso00000001017Esso00100001017Esso000000001017Esso00100001010Heinkmer1000000101011Livington000 </td <td></td> <td>-</td> <td></td> <td></td> <td></td> <td></td> <td></td> <td>-</td> | | - | | | | | | - |
| Albagany 2 4 8 | | | | | 33 | | | 15 |
| Allegny 1 10 6 1 0 0 19 Catruangus -1 13 1 1 0 0 14 Catruangua 1 1 1 1 0 0 14 Charuangua 1 1 1 1 0 0 14 Chenango 0 0 -1 2 1 0 21 Contrado 1 0 -1 2 1 0 21 Catrusta -1 0 -1 2 0 0 1 Catrusta 1 1 0 0 0 0 1 0 2 0 16 Delaware 0 0 -1 0 0 0 1 0 0 0 1 0 0 17 Essex 0 0 -1 0 0 0 | | | | | | | | |
| Broome 3 1 23 1 1 1 0 01 14 Caturaugua -<1 | • | | | | | | | |
| Catranguns 1 1 1 1 0 0 14 Chavangua -<1 | | | | | | | | |
| Cayua -c1 0 7 0 0 0 4 Chausauqua -t1 1 1 1 1 0 9 14 Chernung 0 0 1 4 0 9 14 Chernung 0 0 1 4 0 9 14 Chernung -1 0 -1 2 1 0 21 Columbia -1 0 -1 2 0 0 0 14 Delaware 0 <td></td> <td></td> <td></td> <td></td> <td></td> <td></td> <td></td> <td></td> | | | | | | | | |
| Charungn -1 | v | | | | | | - | |
| Chenung 1 <1 4 1 0 9 14 Chenango 1 0 <1 | | | | | | | | |
| Chenango 0 0 1 4 0 0 4 Ciliton 1 0 -1 2 1 0 21 Columbia -1 0 0 0 0 0 0 0 0 Columba 1 0 0 0 0 0 0 0 0 Delavare 0 0 -1 0 | - | | | | | | | |
| Clinton 1 0 <1 2 1 0 21 Columbia <1 | - | | | | | | - | |
| Columbia -1 0 -1 0 0 0 0 0 Cortland 1 0 0 0 0 0 0 0 Delaware 0 0 0 0 0 0 0 0 Ene 21 263 0 -1 0 0 14 Fanklin 0 0 -1 0 0 0 14 Genesee 1 0 0 0 0 0 16 Hamilton 0 0 0 0 0 0 1 Greene 0 1 0 3 0 0 0 1 Herkiner 1 0 3 0 0 0 1 1 Lewis 0 0 0 0 0 0 1 1 Montogenery 0 0 0 0 1 0 | - | | | | | | | |
| Continad 1 0 0 0 0 0 0 0 Delaware 0 | | | | | | | | |
| Delawire Dutchess 0 0 0 0 0 0 Dutchess 1 1 2 0 0 0 8 Erie 21 263 86 1 0 0 4 Fanklin 0 0 1 0 0 1 Essex 0 0 0 0 1 0 0 Greene 0 1 0 0 0 0 0 0 1 Greene 0 0 0 0 0 0 0 0 1 Herkimer 1 0 3 0 0 0 0 1 1 Livingston 0 </td <td></td> <td></td> <td>-</td> <td></td> <td></td> <td></td> <td></td> <td></td> | | | - | | | | | |
| Dutchess 1 1 2 0 0 0 8 Erie 21 263 86 1 2 0 17 Essex 0 0 4 0 0 4 Franklin 0 0 4 0 0 5 Fulton 0 1 0 0 0 0 16 Genesee 1 0 0 0 0 0 16 Hamilton 0 0 0 0 0 0 12 Jefferson 0 0 0 0 0 0 0 17 Madison 0 0 0 0 0 0 0 0 Nassau 41 1 8 0 0 17 Nagara 12 2 0 15 0 0 16 Oneida 1 1 8 | | | | | | | | |
| Erie 21 263 86 1 2 0 17 Essex 0 0 <1 | | | | | | | | |
| Essex 0 0 1 0 0 4 Franklin 0 0 4 0 0 5 Fulton 0 1 0 0 0 0 3 Greene 0 1 0 0 0 0 0 18 Hamilton 0 0 0 0 0 0 0 12 Jefferson 0 0 0 0 0 0 11 Livingston 0 0 0 0 0 0 0 Madison 0 0 0 0 0 0 0 0 Magara 12 1 34 0 0 0 17 Niagara 12 3 0 0 0 0 17 Niagara 1 1 34 0 0 0 16 Orienas </td <td></td> <td></td> <td></td> <td></td> <td></td> <td></td> <td></td> <td></td> | | | | | | | | |
| Franklin 0 0 4 0 <1 0 1 Futton 0 -1 0 -1 0 0 0 3 Greene 0 1 0 -1 0 0 0 0 1 Hamilton 0 0 0 0 0 0 12 Jefferson 0 0 0 0 0 0 12 Jefferson 0 0 0 0 0 0 17 Madison 0 0 0 0 0 0 0 0 Nassau 41 1 8 <1 | | | | | | | - | |
| Fulton 0 <1 0 <1 0 <1 0 0 0 0 0 0 3 3 Greene 0 1 0 <1 | | | | | | | | |
| Genesee 1 0 0 0 0 0 0 3 Greene 0 1 0 -1 0 0 0 0 Hamilton 0 0 0 0 0 0 16 Jefferson 0 0 0 2 0 0 12 Jefferson 0 0 0 0 0 0 17 Lewis 0 -1 0 0 0 0 0 0 0 Monigomery 0 | | | | | 0 | | | |
| Greene 0 1 0 <1 0 12 Jefferson 0 0 0 2 0 0 3 1 | | | | | | | | |
| Hamilton 0 0 0 0 0 0 0 Herkiner 1 0 3 0 0 0 12 Jefferson 0 0 2 0 0 3 Lewis 0 -<1 | | | | | | | | |
| Herkimer 1 0 3 0 0 12 Jefferson 0 0 0 2 0 0 3 Lewis 0 -1 0 0 0 3 1 Livingston 0 0 2 4 -1 -1 7 Madison 0 0 0 0 0 0 0 0 0 Monroe 51 9 29 -1 2 0 16 Montgomery 0 0 0 0 0 0 0 0 Niagara 12 -1 30 0 0 0 115 Onondaga 1 -1 6 0 0 0 5 Orange 3 0 3 -1 0 0 4 Oswego 1 -1 15 0 0 0 1 Quisego | | | | | | | | |
| Jefferson 0 0 2 0 0 3 Lewis 0 <1 | | | | | 0 | | | |
| Lewis 0 <1 0 0 2 4 <1 <1 71 Madison 0 0 2 4 <1 | | | | | | | | |
| Livingston 0 0 2 4 <1 <1 7 Madison 0 | | | - | | | - | - | |
| Madison 0 </td <td></td> <td></td> <td></td> <td></td> <td></td> <td></td> <td>-</td> <td></td> | | | | | | | - | |
| Monroe 51 9 29 <1 2 0 16 Montgomery 0 0 0 0 0 0 0 0 Nassau 41 1 8 <1 | - | | | | | | | |
| Montgomery 0 0 0 0 0 0 0 Nassau 41 1 8 <1 | | | | - | | | | |
| Nassau 41 1 8 <1 0 0 17 Niagara 12 <1 | | | | | | | | |
| Niagara12 < 1 30 < 0 < 0 < 0 < 1 Oneida10662 < 1 < 1 15Onondaga41340006Ontario1 < 1 660005Orange303 < 1 0 < 1 7Orleans00 < 1 4004Oswego1 < 1 150004Oswego000 < 1 0001Putnam0000004Rensselaer < 1 000004Renselaer < 1 000011Rokland2 < 1 00000Schenectady1 < 1 < 1 < 1 < 1 11Schoharie < 1 1 < 1 < 1 < 1 < 1 < 1 Sutfolk4143130282 < 1 < 1 < 1 Sutfolk41431 < 0 < 1 < 1 < 1 < 1 < 1 < 1 < 1 < 1 < 1 < 1 < 1 < 1 < 1 < 1 < 1 < 1 < 1 < 1 < 1 < 1 < 1 < 1 < 1 < 1 < 1 <td< td=""><td></td><td></td><td></td><td></td><td></td><td></td><td></td><td></td></td<> | | | | | | | | |
| Oneida 1 0 66 2 <1 <1 15 Onondaga 4 1 34 0 0 0 66 Ontario 1 <1 | Nassau | 41 | 1 | 8 | <1 | 0 | 0 | 17 |
| Onondaga 4 1 34 0 0 0 6 Ontario 1 -1 6 0 0 0 5 Orange 3 0 3 -1 0 -1 7 Orleans 0 -1 15 0 0 0 4 Oswego 1 -1 15 0 0 0 4 Oswego 0 0 1 0 0 0 1 Putnam 0 0 0 0 0 0 1 1 Rensselaer -1 -1 1 -1 -1 | Niagara | 12 | <1 | 30 | 0 | 0 | 0 | 10 |
| Ontario 1 <1 6 0 0 0 5 Orange 3 0 3 <1 | | 1 | 0 | 66 | 2 | <1 | <1 | 15 |
| Orange 3 0 3 <1 0 <1 7 Orleans 0 0 <1 | Onondaga | 4 | 1 | 34 | 0 | 0 | 0 | 6 |
| Orleans 0 0 <1 4 0 0 4 Oswego 1 <1 | Ontario | 1 | <1 | 6 | 0 | 0 | 0 | 5 |
| Oswego 1 <1 15 0 0 9 Otsego 0 0 1 0 0 1 Putnam 0 0 0 <1 | - | 3 | 0 | 3 | <1 | 0 | <1 | 7 |
| Otsego 0 0 1 0 0 1 Putnam 0 0 0 <1 | | 0 | 0 | | 4 | 0 | 0 | |
| Putnam000<1004Rensselaer<1 | - | | | | | | | |
| Rensselaer<1000<11Rockland2<1 | Otsego | 0 | 0 | 1 | 0 | 0 | 0 | 1 |
| Rockland2<1000014St. Lawrence1<1 | | | | | | | | |
| St. Lawrence 1 <1 <1 <1 <1 <1 <1 <1 <1 | | | 0 | | | | | |
| Saratoga 0 0 0 0 0 0 0 0 Schenectady 1 0 5 <1 | | | | | | | | |
| Schenectady 1 0 5 <1 0 1 12 Schoharie <1 | | | | | | | | |
| Schoharie <1 1 0 <1 0 6 7 Schuyler 0 1 0 0 1 | | | | | - | | | |
| Schuyler0000000Seneca000 <1 00 <1 Steuben66310912Suffolk414313028Sullivan1 <1 1 <1 0 <1 9Tioga00010 <1 1Tompkins082 <1 009Ulster <1 000000Warren0000000Washington0 <1 020015Westchester3228 <1 0 <1 15Wyoming00030012 | Schenectady | 1 | 0 | 5 | <1 | 0 | 1 | 12 |
| Seneca 0 0 0 <1 0 0 <1 Steuben 6 6 3 1 0 9 12 Suffolk 41 4 3 1 3 0 28 Sullivan 1 <1 | Schoharie | <1 | 1 | 0 | <1 | 0 | 6 | 7 |
| Steuben66310912Suffolk414313028Sullivan1<1 | Schuyler | 0 | 0 | 0 | 0 | 0 | 0 | 0 |
| Suffolk414313028Sullivan1<1 | Seneca | 0 | 0 | 0 | <1 | 0 | 0 | <1 |
| Sullivan 1 <1 1 <1 0 <1 9 Tioga 0 0 0 1 0 <1 | Steuben | 6 | 6 | 3 | 1 | 0 | 9 | 12 |
| Tioga00010<11Tompkins082<1 | Suffolk | 41 | 4 | 3 | 1 | 3 | 0 | 28 |
| Tompkins082<1009Ulster<1 | Sullivan | 1 | <1 | 1 | <1 | 0 | <1 | 9 |
| Ulster <1 0 0 0 0 0 5 Warren 0 0 0 0 0 0 0 0 Washington 0 <1 | Tioga | 0 | 0 | 0 | 1 | 0 | <1 | 1 |
| Warren 0 11 0 11 0 11 0 11 0 11 0 11 0 11 0 11 0 11 0 15 Westchester 32 2 8 <1 0 <1 15 Wyoming 0 0 0 0 3 0 0 12 | Tompkins | 0 | 8 | 2 | <1 | 0 | 0 | 9 |
| Washington 0 <1 0 0 1 0 11 Wayne <1 | Ulster | <1 | 0 | 0 | 0 | 0 | 0 | 5 |
| Wayne <1 0 0 2 0 0 15 Westchester 32 2 8 <1 | Warren | 0 | 0 | 0 | 0 | 0 | 0 | 0 |
| Westchester 32 2 8 <1 0 <1 15 Wyoming 0 0 0 3 0 0 12 | Washington | 0 | <1 | 0 | 0 | 1 | 0 | 11 |
| Wyoming 0 0 0 3 0 0 12 | | <1 | 0 | 0 | 2 | 0 | 0 | 15 |
| | | 32 | 2 | 8 | <1 | 0 | <1 | 15 |
| Yates 0 12 0 <1 0 2 | Wyoming | 0 | 0 | 0 | 3 | 0 | 0 | 12 |
| | Yates | 0 | 12 | 0 | <1 | 0 | 0 | 2 |

Section (e) Education and Training Work Activities Footnotes

1 Figures for New York State and New York City for TANF and SNA MOE are based on sample data from the Federal TANF and SNA MOE quarterly disaggregated reports submitted to the US Department of Health and Human Services for the period of July 2014 to June 2015. This is the only source for New York City and thus statewide data on work participation. Data for all other districts is derived from the Welfare Reporting and Tracking System, which contains all necessary data for this purpose (there is insufficient sample size to develop work activity estimates for non-New York City districts from the federal samples). As a result, New York City and rest of state figures will not sum to the statewide total. Recipients may be participating in more than one activity.

Figures for New York City SNA Non-MOE are derived from work participation reports provided by the New York City Human Resources Administration (HRA). The HRA reports do not include hours in activities. All other SNA Non-MOE data is derived from the Welfare Reporting and Tracking System.

Due to rounding in the calculation of averages, the total averages may not equal summation of the individual averages. Dashes signify that the cell is not part of the reporting data set for that activity and region.

SN Non-MOE activity counts for Vocational Education may include referred for enrollment, conciliation and referred for noncompliance/sanction counts.

This page intentionally left blank

Section (f)

Sanctions

- Number of sanctions by type of sanction
- Average days until compliance
- Number and outcome of administrative hearings by issue

Table 23: Monthly Average Number of Recipients in Sanction StatusTotal Public AssistanceJuly 2014 - June 2015

| | Child Program | | | | | | | | | | |
|-------------------------|---------------------------------------|------------|---------|-------------------|---------------------|-------------------|-------------------|-------------------|----------|------------|-----------------|
| | · · · · · · · · · · · · · · · · · · · | oyment | Support | Drug/A | Alcohol | Violation | | her | | otal | - · |
| Local District | Non | Durational | Non | Non | Durational | Durational | Non | Durational | Non | Durational | Grand |
| New York State | Durational 196 | 15,625 | 4,529 | Durational 769 | Durational 1,325 | Durational 403 | Durational 790 | Durational 199 | 6,284 | 17,552 | Total 23,836 |
| | | | | | | | | | - | | |
| New York City | 0 | 9,102 | 3,862 | 465 | 357 | 28 | 518 | 0 | 4,845 | 9,487 | 14,332 |
| Rest of State | 196 | 6,523 | 667 | 304 | 968 | 375 | 272 | 199 | 1,439 | 8,065 | 9,504 |
| Albany | 3 | 136 | 3 | 16 | 24 | 3 | 3 | 11 | 25 | 174 | 199 |
| Allegany Broome | 4 9 | 32 290 | 3 39 | 0 9 | 1 35 | 7 77 | 2 5 | 3 11 | 9 62 | 43 413 | 52 475 |
| Cattaraugus | 9 | 290 18 | 2 | 9 1 | 5 | 2 | 5 0 | 1 | 62 4 | 413 26 | 475 30 |
| Cayuga | 1 | 58 | 0 | 2 | 6 | 5 | 0 | 1 | 3 | 70 | 73 |
| Chautauqua | 5 | 162 | 63 | 7 | 12 | 1 | 1 | 0 | 76 | 175 | 251 |
| Chemung | 0 | 43 | 4 | 0 | 10 | 3 | 0 | 1 | 4 | 57 | 61 |
| Chenango | 1 | 29 | 3 | 1 | 2 | 0 | 1 | 0 | 6 | 31 | 37 |
| Clinton | 1 | 21 | 0 | 2 | 5 | 0 | 2 | 2 | 5 | 28 | 33 |
| Columbia Cortland | 5 | 56 22 | 7 1 | 6 1 | 9 8 | 2 2 | 0 4 | 7 0 | 18 7 | 74 32 | 92 39 |
| Delaware | 0 | 7 | 1 | 1 | о 1 | 2 | 4 | 0 | 2 | 32 9 | 39 11 |
| Dutchess | 1 | 30 | 13 | 7 | 10 | 1 | 5 | 3 | 26 | 44 | 70 |
| Erie | 10 | 631 | 70 | 18 | 111 | 9 | 12 | 8 | 110 | 759 | 869 |
| Essex | 0 | 10 | 2 | 0 | 3 | 1 | 0 | 0 | 2 | 14 | 16 |
| Franklin | 1 | 37 | 7 | 3 | 2 | 7 | 1 | 3 | 12 | 49 | 61 |
| Fulton | 0 | 14 | 0 | 1 | 3 | 7 | 1 | 3 | 2 | 27 | 29 |
| Genesee | 0 | 15 | 1 | 2 | 5 | 0 | 0 | 1 | 3 | 21 | 24 |
| Greene | 2 | 36 | 1 | 2 | 17 | 4 | 0 | 4 | 5 | 61 | 66 |
| Hamilton | 0 | 0 | 0 | 0 | 0 | 0 | 0 | 0 | 0 | 0 | 0 |
| Herkimer Jefferson | 1 | 27 105 | 1 3 | 0 5 | 4 21 | 0 7 | 3 7 | 5 1 | 5 23 | 36 134 | 41 157 |
| Lewis | 0 0 | 7 | 0 0 | 5 1 | 21 | / 1 | 1 | 2 | 23 | 134 | 157 |
| Livingston | 1 | 24 | 2 | 2 | 5 | 0 | 1 | 2 | 6 | 31 | 37 |
| Madison | 0 | 7 | 2 | 0 | 4 | 0 | 0 | 0 | 2 | 11 | 13 |
| Monroe | 22 | 977 | 77 | 33 | 341 | 32 | 23 | 34 | 155 | 1,384 | 1,539 |
| Montgomery | 0 | 44 | 3 | 3 | 2 | 4 | 0 | 3 | 6 | 53 | 59 |
| Nassau | 1 | 499 | 35 | 10 | 17 | 5 | 24 | 3 | 70 | 524 | 594 |
| Niagara | 5 | 250 | 31 | 23 | 57 | 7 | 9 | 13 | 68 | 327 | 395 |
| Oneida | 5 | 285 | 17 | 2 | 32 | 51 | 25 | 21 | 49 | 389 | 438 |
| Onondaga Ontario | 15 0 | 585 29 | 38 5 | 18 2 | 17 3 | 75 1 | 59 1 | 14 2 | 130 8 | 691 35 | 821 43 |
| Orange | 0 | 29 | 43 | 2 5 | 3 16 | 5 | 5 | 2 | о 53 | 256 | 43 309 |
| Orleans | 0 | 42 | -3 | 2 | 10 | 3 | 0 | 2 | 3 | 230 59 | 62 |
| Oswego | 7 | 60 | 19 | 21 | 14 | 6 | 0 | 8 | 47 | 88 | 135 |
| Otsego | 0 | 6 | 1 | 2 | 0 | 0 | 2 | 0 | 5 | 6 | 11 |
| Putnam | 0 | 8 | 2 | 0 | 1 | 0 | 1 | 0 | 3 | 9 | 12 |
| Rensselaer | 4 | 125 | 13 | 1 | 11 | 1 | 3 | 4 | 21 | 141 | 162 |
| Rockland St.Lawrence | 0 18 | 89 122 | 10 1 | 3 7 | 9 6 | 1 15 | 10 0 | 0 2 | 23 26 | 99 145 | 122 171 |
| Saratoga | 0 | 3 | 0 | 0 | 5 | 0 | 0 | 0 | 20 | 8 | 8 |
| Schenectady | 40 | 361 | 10 | 4 | 15 | 1 | 7 | 10 | 61 | 387 | 448 |
| Schoharie | 0 | 8 | 0 | 0 | 0 | 0 | 2 | 0 | 2 | 8 | 10 |
| Schuyler | 0 | 9 | 0 | 0 | 0 | 0 | 0 | 0 | 0 | 9 | 9 |
| Seneca | 0 | 12 | 0 | 0 | 1 | 0 | 0 | 1 | 0 | 14 | 14 |
| Steuben | 3 | 45 | 4 | 5 | 4 | 16 | 0 | 2 | 12 | 67 | 79 |
| Suffolk | 4 | 430 | 56 | 47 | 44 | 4 | 23 | 2 | 130 | 480 | 610 |
| Sullivan | 8 | 42 | 1 | 1 | 6 | 0 | 2 | 2 | 12 | 50 | 62 |
| Tioga | 0 | 11 | 0 | 1 | 1 | 0 | 0 | 0 | 1 | 12 | 13 |
| Tompkins Ulster | 5 1 | 64 97 | 2 8 | 3 11 | 10 11 | 0 3 | 2 1 | 0 | 12 21 | 74 111 | 86 132 |
| Warren | 0 | 97 6 | о 3 | 1 | 3 | 3 1 | 0 | 2 | 4 | 12 | 132 |
| Washington | 0 | 9 | 2 | 0 | 3 | 3 | 3 | 0 | 5 | 15 | 20 |
| Wayne | 0 | 22 | 3 | 0 | 5 | 0 | 0 | 1 | 3 | 28 | 31 |
| Westchester | 3 | 220 | 53 | 12 | 19 | 1 | 20 | 2 | 88 | 242 | 330 |
| Wyoming | 0 | 4 | 1 | 0 | 0 | 0 | 1 | 0 | 2 | 4 | 6 |
| Yates | 0 | 7 | 0 | 0 | 0 | 1 | 0 | 1 | 0 | 9 | 9 |

Table 24: Monthly Average Number of Recipients in Sanction Status Temporary Assistance for Needy Families July 2014 - June 2015

| | | | Child | | | Program | | | | | |
|----------------------------------|-------------------|---------------------|---------------------|-------------------|-------------------|-------------------|-------------------|-------------------|---------------------|---------------------|-----------------|
| | · · · · · | oyment | Support | | Alcohol | Violation | | her | | otal | |
| | Non | | Non | Non | | | Non | | Non | | Grand |
| Local District New York State | Durational 105 | Durational 7,312 | Durational 3,384 | Durational 168 | Durational 289 | Durational 221 | Durational 389 | Durational 145 | Durational 4,046 | Durational 7,967 | Total 12,013 |
| | | | | | | | | | | | |
| New York City | 0 | 4,353 | 2,876 | 83 | 28 | 7 | 202 | 0 | 3,161 | 4,388 | 7,549 |
| Rest of State | 105 | 2,959 | 508 | 85 | 261 | 214 | 187 | 145 | 885 | 3,579 | 4,464 |
| Albany | 2 | 63 | 1 | 4 | 4 | 0 | 2 | 8 | 9 | 75 | 84 |
| Allegany Broome | 3 | 19 132 | 3 23 | 0 1 | 0 11 | 6 42 | 2 3 | 3 | 8 30 | 28 188 | 36 218 |
| Cattaraugus | 1 | 9 | 1 | 0 | 1 | 1 | 0 | 1 | 2 | 100 | 14 |
| Cayuga | 1 | 30 | 0 | 1 | 4 | 4 | 0 | 1 | 2 | 39 | 41 |
| Chautauqua | 2 | 77 | 50 | 2 | 2 | 0 | 1 | 0 | 55 | 79 | 134 |
| Chemung | 0 | 17 | 4 | 0 | 3 | 2 | 0 | 1 | 4 | 23 | 27 |
| Chenango Clinton | 0 | 15 11 | 3 0 | 1 0 | 1 1 | 0 0 | 1 1 | 0 1 | 5 2 | 16 13 | 21 15 |
| Columbia | 3 | 32 | 6 | 3 | 2 | 2 | 0 | 5 | 12 | 41 | 53 |
| Cortland | 1 | 6 | 1 | 1 | 1 | 2 | 1 | 0 | 4 | 9 | 13 |
| Delaware | 0 | 4 | 1 | 0 | 0 | 0 | 0 | 1 | 1 | 5 | 6 |
| Dutchess Erie | 0 | 9 336 | 11 54 | 1 2 | 0 22 | 0 4 | 3 10 | 2 6 | 15 72 | 11 368 | 26 440 |
| | 6 | | - | | | | | - | | | |
| Essex Franklin | 0 0 | 6 21 | 2 7 | 0 1 | 1 0 | 0 5 | 0 | 0 3 | 2 8 | 7 29 | 9 37 |
| Fulton | 0 | 5 | 0 | 0 | 1 | 6 | 1 | 1 | 1 | 13 | 14 |
| Genesee | 0 | 7 | 1 | 1 | 2 | 0 | 0 | 1 | 2 | 10 | 12 |
| Greene | 1 | 17 | 1 | 0 | 5 | 2 | 0 | 3 | 2 | 27 | 29 |
| Hamilton | 0 | 0 | 0 | 0 | 0 | 0 | 0 | 0 | 0 | 0 | 0 |
| Herkimer Jefferson | 1 7 | 18 48 | 1 | 0 1 | 0 4 | 0 2 | 23 | 5 0 | 4 14 | 23 54 | 27 68 |
| Lewis | 0 | | 0 | 1 | 0 | 1 | 1 | 2 | 2 | 8 | 10 |
| Livingston | 1 | 11 | 2 | 1 | 2 | 0 | 1 | 2 | 5 | 15 | 20 |
| Madison | 0 | 4 | 2 | 0 | 3 | 0 | 0 | 0 | 2 | 7 | 9 |
| Monroe | 10 0 | 383 30 | 61 2 | 16 2 | 119 1 | 14 2 | 16 0 | 27 3 | 103 4 | 543 36 | 646 40 |
| Montgomery Nassau | 1 | 157 | 19 | 1 | 0 | 4 | 22 | 2 | 43 | 163 | 206 |
| Niagara | 4 | 116 | 28 | 6 | 19 | 2 | 6 | 7 | 44 | 144 | 188 |
| Oneida | 3 | 150 | 9 | 0 | 7 | 34 | 16 | 18 | 28 | 209 | 237 |
| Onondaga | 6 | 296 | 29 | 6 | 4 | 40 | 37 | 11 | 78 | 351 | 429 |
| Ontario | 0 | 15 | 4 | 1 | 0 | 1 | 1 | 1 | 6 | 17 | 23 |
| Orange Orleans | 0 0 | 98 24 | 30 1 | 1 | 3 3 | 3 | 2 0 | 0 2 | 33 2 | 104 31 | 137 33 |
| Oswego | 6 | 37 | 15 | 10 | | 2 5 | 0 | 5 | 31 | 54 | 85 |
| Otsego | 0 | 2 | 1 | 1 | 0 | 0 | 2 | 0 | 4 | 2 | 6 |
| Putnam | 0 | 3 | 2 | 0 | 0 | 0 | 0 | 0 | 2 | 3 | 5 |
| Rensselaer | 0 | 70 | 13 | 1 | 4 | 1 | 1 | 3 | 15 | 78 | 93 |
| Rockland St.Lawrence | 0 12 | 46 61 | 9 1 | 1 3 | 1 | 0 10 | 6 0 | 0 2 | 16 16 | 47 74 | 63 90 |
| Saratoga | 0 | 1 | 0 | 0 | 0 | 0 | 0 | 0 | 0 | 1 | 1 |
| Schenectady | 19 | 194 | 9 | 2 | 1 | 0 | 2 | 7 | 32 | 202 | 234 |
| Schoharie | 0 | 4 | 0 | 0 | 0 | 0 | 2 | 0 | 2 | 4 | 6 |
| Schuyler | 0 | 4 | 0 | 0 | 0 | 0 | 0 | 0 | 0 | 4 | 4 |
| Seneca | 0 | 5 | 0 | 0 | 0 | 0 | 0 | 1 | 0 | 6 | 6 |
| Steuben Suffolk | 3 | 14 139 | 4 43 | 1 4 | 0 7 | 7 3 | 0 21 | 1 0 | 8 69 | 22 149 | 30 218 |
| Sullivan | 4 | 23 | 43 0 | 1 | 1 | 0 | 21 | 2 | 7 | 26 | 33 |
| Tioga | 0 | 6 | 0 | 0 | 0 | 0 | 0 | 0 | 0 | 6 | 6 |
| Tompkins | 2 | 27 | 2 | 1 | 3 | 0 | 0 | 0 | 5 | 30 | 35 |
| Ulster | 1 | 55 | 7 | 3 | 1 | 2 | 1 | 0 | 12 | 58 | 70 |
| Warren Washington | 0 | 4 | 2 2 | 0 0 | 1 | 1 3 | 0 3 | 1 0 | 2 5 | 7 8 | 9 13 |
| Wayne | 0 | 4 12 | 2 | 0 | 2 | 0 0 | 0 | 1 | 5 2 | ہ 15 | 13 |
| Westchester | 0 | 71 | 35 | 2 | 5 | 0 | 14 | 1 | 51 | 77 | 128 |
| Wyoming | 0 | 2 | 1 | 0 | 0 | 0 | 1 | 0 | 2 | 2 | 4 |
| Yates | 0 | 4 | 0 | 0 | 0 | 1 | 0 | 1 | 0 | 6 | 6 |

Table 25: Monthly Average Number of Recipients in Sanction StatusSafety Net MOEJuly 2014 - June 2015

| | | | Child | | | Program | | | | | |
|------------------------|------------|----------|------------|------------|------------|------------|------------|------------|------------|----------|----------|
| | Emplo | oyment | Support | Drug/A | Alcohol | Violation | Ot | her | Тс | otal | |
| | Non | | Non | Non | | | Non | | Non | | Grand |
| Local District | Durational | | Durational | | Total |
| New York State | 71 | 5,304 | 968 | 168 | 224 | 107 | 293 | 14 | 1,500 | 5,649 | 7,149 |
| New York City | 0 | 3,733 | 831 | 121 | 40 | 17 | 252 | 0 | 1,204 | 3,790 | 4,994 |
| Rest of State | 71 | 1,571 | 137 | 47 | 184 | 90 | 41 | 14 | 296 | 1,859 | 2,155 |
| Albany | 1 | 44 | 2 | 3 | 6 | 2 | 0 | 0 | 6 | 52 | 58 |
| Allegany | 1 | 5 | 0 | 0 | 0 | 0 | 0 | 0 | 1 | 5 | 6 |
| Broome | 6 | 83 | 14 | 1 | 4 | 19 | 1 | 0 | 22 | 106 | 128 |
| Cattaraugus | 0 0 | 3 12 | 0 | 0 1 | 0 | 0 0 | 0 | 0 | 0 1 | 3 12 | 3 13 |
| Cayuga Chautauqua | 3 | 41 | 10 | 2 | 3 | 0 | 0 | 0 | 15 | 44 | 59 |
| Chemung | 0 | 15 | 0 | 0 | 0 | 0 | 0 | 0 | 0 | 15 | 15 |
| Chenango | 0 | 4 | 0 | 0 | 0 | 0 | 0 | 0 | 0 | 4 | 4 |
| Clinton | 0 | 2 | 0 | 0 | 1 | 0 | 1 | 0 | 1 | 3 | 4 |
| Columbia | 2 | 6 | 1 | 1 | 1 | 0 | 0 | 1 | 4 | 8 | 12 |
| Cortland | 0 | 2 | 0 | 0 | 0 | 0 | 2 | 0 | 2 | 2 | 4 |
| Delaware Dutchess | 0 0 | 0 7 | 0 1 | 0 1 | 0 | 0 1 | 0 | 0 | 0 | 0 8 | 0 10 |
| Erie | 4 | 170 | 15 | 4 | 23 | 3 | 0 | 1 | 23 | 197 | 220 |
| Essex | 0 | 1 | 0 | 0 | 1 | 1 | 0 | 0 | 0 | 3 | 3 |
| Franklin | 1 | 4 | 0 | 1 | 0 | 0 | 0 | 0 | 2 | 4 | 6 |
| Fulton | 0 | 0 | 0 | 0 | 0 | 0 | 0 | 0 | 0 | 0 | 0 |
| Genesee | 0 | 4 | 0 | 0 | 0 | 0 | 0 | 0 | 0 | 4 | 4 |
| Greene | 0 | 4 | 0 | 0 | 1 | 0 | 0 | 0 | 0 | 5 | 5 |
| Hamilton | 0 | 0 | 0 | 0 | 0 | 0 | 0 | 0 | 0 | 0 | 0 |
| Herkimer | 0 | 2 | 0 | 0 | 0 | 0 | 1 | 0 | 1 | 2 | 3 |
| Jefferson Lewis | 0 | 8 0 | 0 | 0 0 | 0 | 2 0 | 1 0 | 0 | 2 0 | 10 0 | 12 0 |
| Livingston | 0 | 2 | 0 | 0 | 0 | 0 | 0 | 0 | 0 | 2 | 2 |
| Madison | 0 | 0 | 0 | 0 | 0 | 0 | 0 | 0 | 0 | 0 | 0 |
| Monroe | 11 | 294 | 15 | 10 | 99 | 14 | 4 | 6 | 40 | 413 | 453 |
| Montgomery | 0 | 6 | 1 | 0 | 0 | 1 | 0 | 0 | 1 | 7 | 8 |
| Nassau | 0 | 100 | 16 | 0 | 1 | 1 | 0 | 0 | 16 | 102 | 118 |
| Niagara | 1 | 64 | 3 | 5 | 16 | 1 | 1 | 2 | 10 | 83 | 93 |
| Oneida | 2 | 61 | 7 | 1 | 6 | 9 | 5 | 1 | 15 | 77 | 92 |
| Onondaga Ontario | 9 0 | 184 2 | 8 1 | 6 0 | 6 0 | 22 0 | 14 0 | 1 0 | 37 1 | 213 2 | 250 3 |
| Orange | 0 | 68 | 13 | 1 | 1 | 1 | 2 | 0 | 16 | 70 | 86 |
| Orleans | 0 | 7 | 0 | 0 | 2 | 1 | 0 | 0 | 0 | 10 | 10 |
| Oswego | 1 | 9 | 2 | 5 | 2 | 1 | 0 | 0 | 8 | 12 | 20 |
| Otsego | 0 | 0 | 0 | 0 | 0 | 0 | 0 | 0 | 0 | 0 | 0 |
| Putnam | 0 | 0 | 0 | 0 | 0 | 0 | 0 | 0 | 0 | 0 | 0 |
| Rensselaer Rockland | 4 | 35 11 | 0 | 0 0 | 2 1 | 0 1 | 1 2 | 1 0 | 5 2 | 38 13 | 43 15 |
| St.Lawrence | 4 | 19 | 0 | 0 | 1 | 2 | 0 | 0 | 4 | 22 | 26 |
| Saratoga | 0 | 0 | 0 | 0 | 0 | 0 | 0 | 0 | 0 | 0 | 0 |
| Schenectady | 11 | 81 | 1 | 0 | 2 | 1 | 2 | 0 | 14 | 84 | 98 |
| Schoharie | 0 | 0 | 0 | 0 | 0 | 0 | 0 | 0 | 0 | 0 | 0 |
| Schuyler | 0 | 1 | 0 | 0 | 0 | 0 | 0 | 0 | 0 | 1 | 1 |
| Seneca | 0 | 3 | 0 | 0 | 0 | 0 | 0 | 0 | 0 | 3 | 3 |
| Steuben | 0 | 4 | 0 | 0 | 2 | 4 | 0 | 0 | 0 | 10 | 10 |
| Suffolk | 1 | 75 | 7 | 2 | 1 | 1 | 0 | 1 | 10 | 78 | 88 |
| Sullivan Tioga | 3 0 | 10 1 | 1 0 | 0 0 | 0 | 0 | 0 | 0 | 4 | 10 1 | 14 1 |
| Tompkins | 3 | 19 | 0 | 0 | 0 | 0 | 2 | 0 | 5 | 19 | 24 |
| Ulster | 0 | 21 | 1 | 2 | 1 | 1 | 0 | 0 | 3 | 23 | 26 |
| Warren | 0 | 0 | 0 | 0 | 0 | 0 | 0 | 0 | 0 | 0 | 0 |
| Washington | 0 | 0 | 0 | 0 | 0 | 0 | 0 | 0 | 0 | 0 | 0 |
| Wayne | 0 | 4 | 1 | 0 | 0 | 0 | 0 | 0 | 1 | 4 | 5 |
| Westchester | 2 | 72 | 17 | 1 | 1 | 1 | 2 | 0 | 22 | 74 | 96 |
| Wyoming Vates | 0 | 1 0 | 0 | 0 0 | 0 | 0 | 0 | 0 | 0 | 1 0 | 1 0 |
| Yates | U | U | U | U | U | U | U | U | U | U | U |

Table 26: Monthly Average Number of Recipients in Sanction StatusSafety Net Non-MOEJuly 2014 - June 2015

| | | | Child | | | Program | | | | | |
|-----------------------|------------|------------|---------|---------|------------|------------|--------|--------|------------|-----------|-----------|
| | Emplo | oyment | Support | Drug/A | Alcohol | Violation | Ot | her | Тс | otal | |
| | Non | | Non | Non | | | Non | | Non | | Grand |
| Local District | Durational | Durational | | | Durational | Durational | | | Durational | | Total |
| New York State | 20 | 3,009 | 177 | 433 | 812 | 75 | 108 | 40 | 738 | 3,936 | 4,674 |
| New York City | 0 | 1,016 | 155 | 261 | 289 | 4 | 64 | 0 | 480 | 1,309 | 1,789 |
| Rest of State | 20 | 1,993 | 22 | 172 | 523 | 71 | 44 | 40 | 258 | 2,627 | 2,885 |
| Albany | 0 | 29 | 0 | 9 | 14 | 1 | 1 | 3 | 10 | 47 | 57 |
| Allegany | 0 | 8 | 0 | 0 | 1 | 1 | 0 | 0 | 0 | 10 | 10 |
| Broome | 0 | 75 6 | 2 1 | 7 | 20 | 16 | 1 | 8 0 | 10 2 | 119 | 129 |
| Cattaraugus Cayuga | 0 0 | 16 | 0 | 1 0 | 4 2 | 1 | 0 | 0 | 2 | 11 19 | 13 19 |
| Chautauqua | 0 | 44 | 3 | 3 | 7 | 1 | 0 | 0 | 6 | 52 | 58 |
| Chemung | 0 | 11 | 0 | 0 | 7 | 1 | 0 | 0 | 0 | 19 | 19 |
| Chenango | 1 | 10 | 0 | 0 | 1 | 0 | 0 | 0 | 1 | 11 | 12 |
| Clinton | 0 | 8 | 0 | 2 | 3 | 0 | 0 | 1 | 2 | 12 | 14 |
| Columbia | 0 | 18 | 0 | 2 | 6 | 0 | 0 | 1 | 2 | 25 | 27 |
| Cortland Delaware | 0 | 14 3 | 0 | 0 1 | 7 1 | 0 0 | 1 0 | 0 | 1 | 21 4 | 22 5 |
| Dutchess | 1 | 14 | 1 | 5 | 10 | 0 | 2 | 1 | 9 | 25 | 34 |
| Erie | 0 | 125 | 1 | 12 | 66 | 2 | 2 | 1 | 15 | 194 | 209 |
| Essex | 0 | 3 | 0 | 0 | 1 | 0 | 0 | 0 | 0 | 4 | 4 |
| Franklin | 0 | 12 | 0 | 1 | 2 | 2 | 1 | 0 | 2 | 16 | 18 |
| Fulton | 0 | 9 | 0 | 1 | 2 | 1 | 0 | 2 | 1 | 14 | 15 |
| Genesee | 0 | 4 | 0 | 1 | 3 | 0 | 0 | 0 | 1 | 7 | 8 |
| Greene | 1 | 15 | 0 | 2 | 11 | 2 | 0 | 1 | 3 | 29 | 32 |
| Hamilton Herkimer | 0 0 | 0 7 | 0 | 0 | 0 4 | 0 0 | 0 | 0 | 0 0 | 0 11 | 0 11 |
| Jefferson | 0 | 49 | 0 | 4 | 17 | 3 | 3 | 1 | 7 | 70 | 77 |
| Lewis | 0 | 2 | 0 | 0 | 0 | 0 | 0 | 0 | 0 | 2 | 2 |
| Livingston | 0 | 11 | 0 | 1 | 3 | 0 | 0 | 0 | 1 | 14 | 15 |
| Madison | 0 | 3 | 0 | 0 | 1 | 0 | 0 | 0 | 0 | 4 | 4 |
| Monroe | 1 | 300 | 1 | 7 | 123 | 4 | 3 | 1 | 12 | 428 | 440 |
| Montgomery Nassau | 0 0 | 8 242 | 0 | 1 9 | 1 16 | 1 0 | 0 2 | 0 1 | 1 11 | 10 259 | 11 270 |
| | 0 | 70 | 0 | 9 12 | 22 | 4 | 2 | 4 | | 100 | 114 |
| Niagara Oneida | 0 | 70 | 0 | 12 | 19 | 4 8 | 2 4 | 4 | 14 6 | 100 | 109 |
| Onondaga | 0 | 105 | 1 | 6 | 7 | 13 | 8 | 2 | 15 | 127 | 142 |
| Ontario | 0 | 12 | 0 | 1 | 3 | 0 | 0 | 1 | 1 | 16 | 17 |
| Orange | 0 | 69 | 0 | 3 | 12 | 1 | 1 | 0 | 4 | 82 | 86 |
| Orleans | 0 | 11 | 0 | 1 | 7 | 0 | 0 | 0 | 1 | 18 | 19 |
| Oswego Otsego | 0 0 | 14 4 | 2 0 | 6 1 | 5 0 | 0 0 | 0 | 3 0 | 8 1 | 22 4 | 30 5 |
| Putnam | 0 | 5 | 0 | 0 | 1 | 0 | 1 | 0 | 1 | 4 6 | 7 |
| Rensselaer | 0 | 20 | 0 | 0 | 5 | 0 | 1 | 0 | 1 | 25 | 26 |
| Rockland | 0 | 32 | 1 | 2 | 7 | 0 | 2 | 0 | 5 | 39 | 44 |
| St.Lawrence | 2 | 42 | 0 | 4 | 4 | 3 | 0 | 0 | 6 | 49 | 55 |
| Saratoga | 0 | 2 | 0 | 0 | 5 | 0 | 0 | 0 | 0 | 7 | 7 |
| Schenectady | 10 | 86 | 0 | 2 | 12 | 0 | 3 | 3 | 15 | 101 | 116 |
| Schoharie Schuyler | 0 0 | 4 | 0 | 0 0 | 0 0 | 0 0 | 0 | 0 | 0 0 | 4 4 | 4 4 |
| Seneca | 0 | 4 | 0 | 0 | 0 | 0 | 0 | 0 | 0 | 4 5 | 4 5 |
| Steuben | 0 | 27 | 0 | 4 4 | 2 | 5 5 | 0 | 1 | 4 | 35 | 39 |
| Suffolk | 2 | 216 | 6 | 41 | 36 | 0 | 2 | 1 | 51 | 253 | 304 |
| Sullivan | 1 | 9 | 0 | 0 | 5 | 0 | 0 | 0 | 1 | 14 | 15 |
| Tioga | 0 | 4 | 0 | 1 | 1 | 0 | 0 | 0 | 1 | 5 | 6 |
| Tompkins | 0 | 18 | 0 | 2 | 7 | 0 | 0 | 0 | 2 | 25 20 | 27 |
| Ulster Warren | 0 0 | 21 2 | 0 1 | 6 1 | 9 2 | 0 0 | 0 | 0 1 | 6 2 | 30 5 | 36 7 |
| Washington | 0 | 5 | 0 | 0 | 2 | 0 | 0 | 0 | 0 | 5 | 7 |
| Wayne | 0 | 6 | 0 | 0 | 3 | 0 | 0 | 0 | 0 | 9 | 9 |
| Westchester | 1 | 77 | 1 | 9 | 13 | 0 | 4 | 1 | 15 | 91 | 106 |
| Wyoming | 0 | 1 | 0 | 0 | 0 | 0 | 0 | 0 | 0 | 1 | 1 |
| Yates | 0 | 3 | 0 | 0 | 0 | 0 | 0 | 0 | 0 | 3 | 3 |

Table 27: Monthly Average Number of Sanctioned Recipients Complying and the Average Number of Days until Compliance Total Public Assistance July 2014 - June 2015

| 5019 2014 - 5011e 2015 | | | | | | | | | | | | |
|-----------------------------|----------|-------------------|---------|-------------------|---------|-------------------|---------|-------------------|---------|-------------------|----------|-------------------|
| | Emp | loyment | Child | Support | Drug | /Alcohol | | al Program | C | Other | Total | |
| | Number | Avg Days Until | Number | Avg Days Until | Number | Avg Days Until | Number | Avg Days Until | Number | Avg Days Until | Number | Avg Days Until |
| Local District | Complied | | | | | Compliance | | • | | Compliance | | Compliance |
| New York State ¹ | 1,489 | 151 | 86 | 92 | 217 | 210 | 14 | 308 | 109 | 149 | 1,915 | 156 |
| New York City ¹ | 946 | 136 | - | - | 70 | 158 | 2 | 420 | 58 | 186 | 1,076 | 140 |
| Rest of State | 543 | 178 | 86 | 92 | 147 | 234 | 12 | 299 | 51 | 115 | 839 | 176 |
| Albany | 8 | 241 | <1 | 209 | 4 | 314 | <1 | 270 | 1 | 97 | 13 | 238 |
| Allegany | 4 | 247 | <1 | 95 | <1 | 22 | <1 | 110 | <1 | 54 | 4 | 201 |
| Broome | 15 | 201 | 3 | 115 | 5 | 296 | 4 | 203 | <1 | 104 | 27 | 203 |
| Cattaraugus | 1 | 522 | 0 | 0 | 1 | 203 | <1 | 479 | <1 | 105 | 2 | 423 |
| Cayuga | 4 | 235 | <1 | 38 | 1 | 98 | <1 | 311 | <1 | 100 | 5 | 198 |
| Chautauqua | 16 | 192 | 7 | 88 | 5 | 182 | <1 | 1,648 | <1 | 29 | 28 | 164 |
| Chemung | 3 | 146 | 1 | 43 | 2 | 96 | <1 | 184 | <1 | 64 | 6 | 110 |
| Chenango | 3 | 239 | 1 | 45 | <1 | 146 | 0 | 0 | <1 | 156 | 4 | 200 |
| Clinton Columbia | 2 2 | 110 220 | <1 1 | 14 71 | 1 2 | 58 278 | 0 0 | 0 0 | <1 1 | 18 123 | 3 6 | 87 196 |
| Cortland | 2 | 399 | <1 | 50 | 2 | 163 | <1 | 57 | <1 | 891 | 3 | 349 |
| Delaware | <1 | 89 | <1 | 23 | <1 | 37 | 0 | 0 | 0 | 091 | <1 | 66 |
| Dutchess | 2 | 264 | 1 | 73 | 1 | 133 | <1 | 49 | <1 | 64 | 4 | 157 |
| Erie | 82 | 179 | 10 | 114 | 15 | 300 | <1 | 1,513 | 2 | 286 | 109 | 198 |
| | | | | | | | | | | | | |
| Essex | <1 | 89 | <1 | 81 | <1 | 60 | 0 | 0 | <1 | 100 | <1 | 81 |
| Franklin | 2 | 259 | 1 | 104 | <1 | 328 | <1 | 333 | <1 | 137 | 3 | 214 |
| Fulton | 1 | 47 | 0 | 0 | <1 | 69 102 | <1 | 129 | <1 | 37 | 1 | 56 |
| Genesee | 1 2 | 105 | <1 | 202 | 1 | 102 | 0 | 0 | <1 | 39 103 | 2 4 | 105 |
| Greene Hamilton | 0 | 212 0 | <1 0 | 145 0 | 2 <1 | 235 86 | <1 0 | 335 0 | <1 0 | 103 0 | 4 <1 | 216 86 |
| Herkimer | 2 | 199 | <1 | 69 | <1 | 249 | 0 | 0 | 1 | 86 | 3 | 172 |
| Jefferson | 9 | 212 | <1 | 103 | 6 | 405 | <1 | 391 | 3 | 45 | 18 | 252 |
| Lewis | <1 | 785 | 0 | 0 | <1 | 38 | 0 | 0 | <1 | 121 | <1 | 315 |
| Livingston | 1 | 200 | <1 | 38 | <1 | 107 | <1 | 256 | <1 | 180 | 1 | 168 |
| Madison | 1 | 68 | 0 | 0 | <1 | 146 | 0 | 0 | 0 | 0 | 1 | 104 |
| Monroe | 98 | 165 | 14 | 83 | 44 | 217 | 2 | 256 | 9 | 109 | 167 | 169 |
| Montgomery | 2 | 101 | <1 | 183 | <1 | 61 | <1 | 108 | 1 | 92 | 3 | 110 |
| Nassau | 26 | 196 | 2 | 153 | 5 | 394 | <1 | 578 | 1 | 540 | 34 | 232 |
| Niagara | 18 | 198 | 6 | 84 | 6 | 254 | <1 | 225 | 2 | 92 | 32 | 177 |
| Oneida | 28 | 150 | 3 | 65 | 4 | 228 | 2 | 448 | 5 | 108 | 42 | 165 |
| Onondaga | 35 | 204 | 5 | 105 | 2 | 473 | 4 | 156 | 15 | 102 | 61 | 181 |
| Ontario | 2 | 535 | 1 | 79 | <1 | 120 | <1 | 575 | <1 | 48 | 3 | 388 |
| Orange | 13 | 182 | 4 | 120 | 3 | 88 | <1 | 456 | <1 | 6 | 20 | 159 |
| Orleans | 3 | 116 | <1 | 33 | 2 | 198 | <1 | 24 | 1 | 66 | 6 | 123 |
| Oswego | 6 | 174 | 2 | 60 | 4 | 177 | <1 | 183 | 1 | 91 | 13 | 145 |
| Otsego | <1 | 84 | <1 | 64 | <1 | 22 | 0 | 0 | <1 | 107 | <1 | 79 |
| Putnam | <1 | 163 | <1 | 40 | <1 | 24 | 0 | 0 | <1 | 79 | <1 | 86 |
| Rensselaer | 13 | 156 | 2 | 98 | 2 | 365 | <1 | 197 | 2 | 137 | 19 | 164 |
| Rockland | 7 | 226 | 1 | 75 | 2 | 308 | 0 | 0 | 1 | 70 | 11 | 209 |
| St.Lawrence | 15 | 171 | <1 | 90 | 3 | 277 | <1 | 842 | <1 | 104 | 18 | 204 |
| Saratoga | 0 | 0 | 0 | 0 | <1 | 74 | 0 | 0 | 0 | 0 | <1 | 74 |
| Schenectady | 24 | 163 | 2 | 71 | 2 | 230 | 0 | 0 | 2 | 95 | 30 | 157 |
| Schoharie | <1 | 79 | 0 | 0 | <1 | 103 | 0 | 0 | <1 | 243 | <1 | 113 |
| Schuyler | <1 | 246 | 0 | 0 | 0 | 0 | 0 | 0 | 0 | 0 | <1 | 246 |
| Seneca | <1 | 560 | 0 | 0 | <1 | 5 | 0 | 0 | <1 | 72 | <1 | 430 |
| Steuben | 4 | 292 | <1 | 72 | <1 | 125 | <1 | 195 | <1 | 68 | 4 | 236 |
| Suffolk | 47 | 98 | 10 | 89 | 9 | 63 | <1 | 201 | 1 | 42 | 67 | 91 |
| Sullivan | 1 | 214 | 0 | 0 | <1 | 224 | 0 | 0 | <1 | 298 | 1 | 222 |
| Tioga | 1 | 310 | <1 | 19 | <1 | 907 | 0 | 0 | <1 | 46 | 1 | 482 |
| Tompkins | 4 | 237 | <1 | 57 | 3 | 317 | 0 | 0 | <1 | 71 | 7 | 249 |
| Ulster | 4 | 168 | <1 | 140 | 2 | 418 | <1 | 233 | 0 | 0 | 6 | 242 |
| Warren | <1 | 214 | <1 | 107 | <1 | 84 | <1 | 130 | <1 | 28 | <1 | 116 |
| Washington | <1 | 88 | 1 | 52 116 | <1 | 30 251 | <1 | 84 | <1 | 76 62 | 1 | 65 262 |
| Wayne Westchester | 1 28 | 317 139 | <1 8 | 116 81 | <1 7 | 251 169 | 0 <1 | 0 280 | <1 2 | 62 53 | 1 45 | 262 130 |
| Wyoming | 20 <1 | 139 | ہ <1 | 14 | 0 | 0 | <1 | 280 | <1 | 55 37 | 45 <1 | 91 |
| Yates | <1 | 45 | <1 | 49 | 0 | 0 | <1 | 2 | <1 | 5 | <1 | 34 |
| 10100 | | 40 | | +3 | . 0 | 0 | | ۷ ۲ | | | | 54 |

Table 28: Monthly Average Number of Sanctioned Recipients Complying and the Average Number of Days until Compliance Temporary Assistance for Needy Families

| | | | | | | | Intentior | nal Program | | | | |
|-----------------------------|--------------------|---------------------|--------------------|---------------------|--------------------|---------------------|--------------------|---------------------|--------------------|---------------------|--------------------|---------------------|
| | Emp | loyment | Child | Support | Drug | /Alcohol | Vic | olation | 0 | Other | 1 | otal |
| | Number | Avg Days |
| Local District | Number Complied | Until Compliance |
| New York State ¹ | 754 | 125 | 66 | 89 | 48 | 120 | 7 | 277 | 60 | 132 | 935 | 124 |
| New York City ¹ | 455 | 115 | - | - | 11 | 101 | 1 | 372 | 24 | 188 | 491 | 118 |
| Rest of State | 299 | 141 | 66 | 89 | 37 | 125 | 6 | 271 | 36 | 100 | 444 | 130 |
| Albany | 4 | 205 | 0 | 0 | 1 | 111 | <1 | 425 | 1 | 71 | 6 | 159 |
| Allegany | 3 | 275 | <1 | 95 | <1 | 22 | <1 | 110 | <1 | 55 | 3 | 210 |
| Broome | 7 | 184 | 2 | 80 | 1 | 143 | 2 | 223 | <1 | 96 | 12 | 164 |
| Cattaraugus | 1 | 640 | 0 | 0 | 0 | 0 | <1 | 109 | <1 | 105 | 1 | 577 |
| Cayuga | 2 | 183 | <1 | 38 | 1 | 91 | <1 | 157 | <1 | 100 | 3 | 142 |
| Chautauqua Chemung | 9 1 | 136 87 | 6 1 | 86 40 | 1 | 49 77 | 0 <1 | 0 184 | <1 <1 | 29 63 | 16 3 | 112 72 |
| Chenango | 2 | 146 | 1 | 40 45 | <1 | 30 | 0 | 0 | <1 | 156 | 3 | 115 |
| Clinton | 1 | 140 | <1 | 14 | <1 | 14 | 0 | 0 | <1 | 22 | 1 | 97 |
| Columbia | 1 | 181 | 1 | 63 | 1 | 102 | 0 | 0 | 1 | 122 | 4 | 125 |
| Cortland | 1 | 65 | <1 | 68 | <1 | 62 | <1 | 57 | <1 | 15 | 1 | 61 |
| Delaware | <1 | 78 | <1 | 23 | <1 | 37 | 0 | 0 | 0 | 0 | <1 | 56 |
| Dutchess | 1 | 285 | 1 | 84 | 0 | 0 | 0 | 0 | <1 | 68 | 2 | 161 |
| Erie | 50 | 148 | 7 | 118 | 3 | 181 | <1 | 1,442 | 2 | 131 | 62 | 151 |
| Essex | <1 | 89 | <1 | 81 | <1 | 119 | 0 | 0 | 0 | 0 | <1 | 90 |
| Franklin | 1 | 161 | 1 | 82 | <1 | 505 | 0 | 0 | <1 | 172 | 2 | 149 |
| Fulton | 1 | 44 | 0 | 0 | <1 | 43 | <1 | 129 | <1 | 22 | 1 | 50 |
| Genesee | 1 | 61 | <1 | 296 | <1 | 63 | 0 | 0 | <1 | 89 | 1 | 88 |
| Greene | 1 | 57 | <1 | 145 | 1 | 312 | 0 | 0 | <1 | 99 | 2 | 142 |
| Hamilton Herkimer | 0 | 0 68 | 0 <1 | 0 69 | 0 | 0 0 | 0 | 0 | 0 | 0 82 | 0 2 | 0 72 |
| Jefferson | 5 | 100 | <1 | 103 | 1 | 58 | <1 | 348 | 1 | 33 | 7 | 88 |
| Lewis | <1 | 912 | 0 | 0 | <1 | 42 | 0 | 0-10 | <1 | 121 | <1 | 387 |
| Livingston | 1 | 181 | <1 | 38 | <1 | 101 | 0 | 0 | <1 | 180 | 1 | 159 |
| Madison | 1 | 68 | 0 | 0 | <1 | 103 | 0 | 0 | 0 | 0 | 1 | 76 |
| Monroe | 50 | 122 | 11 | 84 | 13 | 152 | 1 | 344 | 7 | 105 | 82 | 121 |
| Montgomery | 2 | 104 | <1 | 183 | <1 | 61 | <1 | 34 | 1 | 92 | 3 | 112 |
| Nassau | 6 | 267 | 1 | 126 | 0 | 0 | 0 | 0 | 1 | 534 | 8 | 262 |
| Niagara | 10 | 137 | 5 | 84 | 2 | 146 | <1 | 100 | 1 | 78 | 18 | 119 |
| Oneida | 17 | 127 | 2 | 49 | <1 | 58 | 1 | 326 | 4 | 97 | 24 | 123 |
| Onondaga | 21 | 160 | 4 | 107 | 1 | 62 | 2 | 135 | 9 | 101 | 37 | 136 |
| Ontario | 2 | 510 | 1 | 79 | <1 | 203 | 0 | 0 | <1 | 48 | 3 | 383 |
| Orange Orleans | 6 2 | 157 108 | 3 <1 | 112 33 | 1 | 40 286 | <1 <1 | 364 30 | 0 | 0 64 | 10 4 | 138 117 |
| Oswego | 4 | 90 | 2 | 55 | 2 | 116 | <1 | 141 | 1 | 80 | 9 | 88 |
| Otsego | <1 | 51 | <1 | 64 | 0 | 0 | 0 | 0 | <1 | 107 | <1 | 74 |
| Putnam | <1 | 16 | <1 | 40 | 0 | 0 | 0 | 0 | <1 | 90 | <1 | 49 |
| Rensselaer | 9 | 158 | 2 | 101 | 1 | 61 | <1 | 197 | 1 | 79 | 13 | 139 |
| Rockland | 4 | 176 | 1 | 71 | <1 | 15 | 0 | 0 | <1 | 49 | 5 | 149 |
| St.Lawrence | 9 | 99 | <1 | 90 | 1 | 199 | <1 | 1,142 | <1 | 104 | 10 | 145 |
| Saratoga | 0 | 0 | 0 | 0 | 0 | 0 | 0 | 0 | 0 | 0 | 0 | 0 |
| Schenectady | 15 | 139 | 2 | 78 | <1 | 108 | 0 | 0 | 2 | 101 | 19 | 129 |
| Schoharie | 0 | 0 | 0 | 0 | <1 | 36 | 0 | 0 | <1 | 243 | <1 | 105 |
| Schuyler | 0 | 0 | 0 | 0 | 0 | 0 | 0 | 0 | 0 | 0 | 0 | 0 |
| Seneca | <1 | 808 | 0 | 0 | 0 | 0 | 0 | 0 | <1 | 72 | <1 | 661 |
| Steuben Suffolk | 2 28 | 260 76 | <1 7 | 59 96 | 0 2 | 0 79 | <1 0 | 208 0 | <1 1 | 68 35 | 2 38 | 211 79 |
| Sullivan | 1 | 178 | 0 | 0 | 0 | 0 | 0 | 0 | <1 | 91 | 1 | 170 |
| Tioga | 1 | 292 | <1 | 19 | <1 | 15 | 0 | 0 | <1 | 46 | 1 | 220 |
| Tompkins | 2 | 72 | <1 | 57 | 1 | 86 | 0 | 0 | <1 | 83 | 3 | 76 |
| Ulster | 2 | 133 | <1 | 85 | <1 | 57 | <1 | 59 | 0 | 0 | 2 | 119 |
| Warren | <1 | 265 | <1 | 107 | <1 | 34 | 0 | 0 | <1 | 28 | <1 | 120 |
| Washington | <1 | 56 | 1 | 52 | <1 | 30 | <1 | 116 | <1 | 76 | 1 | 61 |
| Wayne | 1 | 151 | <1 | 104 | <1 | 152 | 0 | 0 | <1 | 53 | 1 | 133 |
| Westchester | 10 | 70 | 4 | 87 | 1 | 64 | <1 | 75 | 1 | 108 | 16 | 76 |
| Wyoming Vator | <1 | 102 | <1 | 14 | 0 | 0 | 0 | 0 | <1 | 37 | <1 | 71 24 |
| Yates | <1 | 40 | <1 | 49 | 0 | 0 | <1 | 2 | 0 | 0 | <1 | 34 |

July 2014 - June 2015

Table 29: Monthly Average Number of Sanctioned Recipients Complying and the Average Number of Days until Compliance Safety Net MOE 5

| July. | 2014 | - June | 201 |
|-------|------|--------|-----|
| July | 2014 | - June | 201 |

| Image: state state Image: state state Image: state state Image: state state state Image: state | | | | | | | Ji4 - Julie 20 | 510 | | | | | |
|--|----------------|--------|-------------------|--------|-------------------|--------|-------------------|-----|-------|----|-------|-----|-------|
| Land bitUnitUnitNumberUnitNumberUnit </th <th></th> <th>Emp</th> <th>loyment</th> <th>Child</th> <th>Support</th> <th>Drug</th> <th>/Alcohol</th> <th></th> <th>•</th> <th>c</th> <th>Other</th> <th>т</th> <th>otal</th> | | Emp | loyment | Child | Support | Drug | /Alcohol | | • | c | Other | т | otal |
| New Yok Sharé 645 167 19 104 838 152 6 272 31 165 1445 165 Rest / State 140 122 11 451 225 74 163 1445 177 Albary 1 200 10 200 10 143 125 11 141 214 436 446 177 Charmy 1 200 | Level District | Number | Avg Days Until | Number | Avg Days Until | Number | Avg Days Until | | Until | | Until | | Until |
| New York, Chy/ 446 161 1.9 1.4 1.97 1.4 4.51 2.7 1.0 4.61 1.01 Albany 3 2.42 1.0 2.09 1.0 4.83 1.21 2.18 1.0 1.03 1.0 2.05 1.0 <td></td> <td>· ·</td> <td>•</td> <td>•</td> <td></td> <td></td> <td></td> <td>•</td> <td>•</td> <td>•</td> <td>•</td> <td>· ·</td> <td></td> | | · · | • | • | | | | • | • | • | • | · · | |
| Read Shan 140 112 19 104 222 166 5 252 7 106 193 1711 Absary 3 242 241 200 1 200 1 218 | | | | | | | | | | | | | |
| Altgary 1 242 -t1 209 1 448 -t1 218 -t1 443 44 256 Altgary 1 200 | | | | | | | | | | | | | |
| Allegairy 1 200 1 139 Carunguu 4 187 1 108 2 440 0 0 0 0 1 188 Charungu 4 187 1 100 | Resi of State | 140 | 102 | 19 | 104 | 22 | 109 | 5 | 252 | ' | 106 | 193 | 17.1 |
| Broamine 5 183 1 200 1 70 1 142 24 354 8 17 Carutanugou 1 191 0 0 -1 46 -1 429 0 0 0 1 193 Cherungo 1 98 0 0 -1 14 0 0 0 0 1 125 Cherungo -1 98 0 | Albany | 3 | 242 | <1 | 209 | 1 | 438 | <1 | 218 | <1 | 43 | 4 | 256 |
| charangen ch 30 0 0 0 0 0 0 0 0 1 199 Chanage 1 197 1 108 2 40 0 0 0 0 1 188 Chenange -1 288 0 | Allegany | 1 | 200 | 0 | 0 | 0 | 0 | 0 | 0 | 0 | 0 | 1 | 200 |
| Cayuga 1 191 0 0 -t 46 -t 429 40 0 0 0 1 198 Chenung 1 98 0 0 -1 14 0 0 0 0 0 0 0 0 0 1 138 Chenungo -1 98 0 0 0 0 0 0 0 0 0 0 1 138 Collindia -1 75 0 | Broome | 5 | 183 | 1 | 205 | 1 | 70 | 1 | 142 | <1 | 364 | 8 | 174 |
| Chemungn 1 189 10 0 0 0 0 0 0 1 189 Chemungn -1 1258 0 <td>Cattaraugus</td> <td><1</td> <td>30</td> <td></td> <td></td> <td>0</td> <td>0</td> <td>0</td> <td></td> <td>0</td> <td>0</td> <td><1</td> <td></td> | Cattaraugus | <1 | 30 | | | 0 | 0 | 0 | | 0 | 0 | <1 | |
| Chennyng 11 98 0 0 -1 14 00 0 -1 67 1 888 Chennyng -1 255 0< | Cayuga | | | | | | | | | | - | | |
| Chennyo | | | | | | | | | | | | | |
| Clintni | | | | | | | | | | | | | |
| Columbia 206 1422 0 0 151 152 Delsware 0 | • | | | | | | | | - | | | | |
| Contraid etal 87 etal 14 etal 64 0 0 61 51 etal 62 Delawaro 0 < | | | | | | | | | - | | - | | |
| Delaware 0< | | | | | | | | | | | | | |
| Duchess Erie 1 97 1 1 1 1 1 1 1 4 4 90 0 0 1 188 Eries 0 0 0 0 0 1175 0 0 1 333 -1 125 2 1 Fundin -0 | | | | | | | | | | | | | |
| Erie 24 163 3 106 3 157 1 303 1 136 30 136 30 136 30 0 0 0 0 1 30 | | | | | | | | | | | | | |
| Essex 0 0 0 0 1 30 0 0 0 1 125 1 Fundin -t 401 -t 175 0 0 -t 333 -t 125 -t 125 273 Genesse -t 220 -t 14 -t 31 0 0 -t 233 -t 110 Greene -t 333 0 0 -t 144 -t 31 0 <td></td> <td>-</td> <td></td> <td></td> | | | | | | | | | | | - | | |
| Frankin Fulton 1 -1 1 7 0 0 -1 333 1 125 1 273 Fulton 0 | | | | | | | | | | | | | |
| Func 0 | | | | | | | | | | | | | |
| Genesse -t1 220 -t1 14 -t1 31 0 0 -t1 233 -t1 110 Greene -t1 333 0 0 -t1 444 -t1 203 0 | | | | | | | | | | | | | |
| Greene Hamilton -1 333 0 0 -1 444 -1 203 0 0 -1 232 Hamilton 0 | | | | | | | | | | | | | |
| Hamilton 0< | | | | | | | | | - | | | | |
| Herkimer Jefferson< | | | | | | | | | | | | | |
| Jefferson1161000013181552129Lewis11230000000000148Luingston00000000000148Marion00000112900000152Monroe32167375121841173213550164Monroemery419000001182001133Nassau5141119741302413084131777267Niagara530711871302217137515194Oncida716611971241902171137515194Oncida71661100411902171137515194Oncida7166111011902171137515194Oncida716811660000000000Orlans1< | | | | | | | | | - | | - | | |
| Lewis <1 148 0 0 0 0 0 0 0 0 0 1 148 Livingston <1 | | | | | | | | | | | | | |
| Livingston<123000<1290000<1130Madison00000<1 | | | | | - | - | | | | | | | |
| Madison 0 0 0 0 1 152 0 0 0 0 1 152 Montore 32 167 3 75 12 184 1 173 2 135 50 164 Montgomery <1 | | | | | | - | | | - | | - | | |
| | - | | | | | | | | - | | | | |
| | | | | | | | | | | | | | |
| Nassau 5 141 1 197 <1 948 <1 578 0 0 6 167 Niagara 5 307 1 87 1 302 <1 | | | | | | | | <1 | | | | | |
| Oneida 7 166 1 92 1 242 1 652 <1 112 10 193 Onondaga 9 246 1 110 <1 | • • | 5 | 141 | 1 | 197 | <1 | 948 | <1 | 578 | 0 | 0 | | |
| Onondaga 9 246 1 110 <1 190 2 171 3 75 15 194 Ontario <1 | Niagara | 5 | 307 | 1 | 87 | 1 | 302 | <1 | 308 | <1 | 317 | 7 | 267 |
| Ontario <1 111 0 0 0 <1 575 0 0 <1 266 Orange 5 218 1 146 <1 44 <1 575 0 0 <1 266 Orange 5 218 1 146 <1 90 <1 77 <1 91 <1 106 Oswego 1 218 <1 112 1 78 <1 253 0 0 2 149 Otsego <1 132 0 0 0 0 0 0 0 0 2 149 Otsego <1 132 0 0 0 0 0 0 0 0 132 132 Putnam 0 0 0 0 0 0 0 1 133 1 333 St.Lawrence 3 166 0 0 | Oneida | 7 | 166 | 1 | 92 | 1 | 242 | 1 | 652 | <1 | 112 | 10 | 193 |
| Orange 5 218 1 146 <1 44 <1 548 0 0 6 201 Orleans <1 | Onondaga | 9 | 246 | 1 | 110 | <1 | 190 | 2 | 171 | 3 | 75 | 15 | 194 |
| Orteans<113200<190<117<191<1106Oswego1218<1 | Ontario | <1 | 111 | 0 | 0 | 0 | 0 | <1 | 575 | 0 | 0 | <1 | 266 |
| $\begin{array}{c c c c c c c c c c c c c c c c c c c $ | Orange | 5 | 218 | 1 | 146 | <1 | 44 | <1 | 548 | 0 | 0 | 6 | 201 |
| Otsego <1 132 0 0 0 0 0 0 0 <1 132 Putnam 0 0 0 0 0 0 0 0 0 132 Rensselaer 3 149 <1 59 0 0 0 0 1 184 4 150 Rockland 1 420 <1 114 <1 46 0 0 <1 184 4 150 Rockland 1 420 <1 114 <1 46 0 0 <1 133 1 335 StLawrence 3 166 0 | Orleans | <1 | 132 | 0 | 0 | <1 | 90 | <1 | 17 | <1 | 91 | <1 | 106 |
| Putnam 0 0 0 0 0 0 0 -1 68 <1 68 Rensselaer 3 149 <1 | Oswego | 1 | 218 | <1 | 112 | 1 | 78 | <1 | 253 | 0 | 0 | 2 | 149 |
| Rensselaer 3 149 <1 59 0 0 0 0 1 14 44 150 Rockland 1 420 <1 | - | | | | | 0 | 0 | | 0 | 0 | 0 | <1 | |
| Rockland 1 420 <1 114 <1 46 0 0 <1 13 1 335 St.Lawrence 3 166 0 0 <1 | | | - | | - | | | | | | | | |
| St.Lawrence 3 166 0 <1 90 <1 268 0 0 3 169 Saratoga 0< | | | | | | - | | - | - | | | | |
| Saratoga 0< | | | | | | | | - | - | | | | |
| Schonarie 5 255 <1 41 <1 441 0 0 <1 91 5 243 Schoharie <1 | | | | | | | | | | | | | |
| Schoharie <1 4 0 1 <th1< td=""><td>-</td><td></td><td>-</td><td></td><td>-</td><td>-</td><td>-</td><td>-</td><td>-</td><td>-</td><td>-</td><td>-</td><td></td></th1<> | - | | - | | - | - | - | - | - | - | - | - | |
| Schuyler <1 576 0 <th< td=""><td>•</td><td></td><td></td><td></td><td></td><td></td><td></td><td>0</td><td>0</td><td></td><td></td><td></td><td></td></th<> | • | | | | | | | 0 | 0 | | | | |
| Seneca <1 64 0 0 0 0 0 0 0 0 1 64 Steuben 1 57 <1 | | | | | | | | | | | | | |
| Steuben 1 57 <1 114 0 0 <1 157 0 0 1 85 Suffolk 10 161 2 78 <1 | • | | | | - | - | - | - | - | | - | | |
| Suffolk 10 161 2 78 <1 73 <1 201 <1 74 12 146 Sullivan <1 | | | | | - | - | | - | - | | - | | |
| Sullivan <1 331 0 0 0 0 0 0 <1 505 <1 366 Tioga 0 0 0 <1 59 0 0 0 <1 59 Tompkins 1 300 0 0 <1 60 0 0 0 <1 59 Ulster 1 228 <1 249 0 0 <1 407 0 0 1 247 Warren <1 9 0 0 0 0 0 0 0 0 247 Washington 0 0 0 0 0 0 0 0 0 0 0 247 | | 10 | | | | <1 | | | | | 74 | | |
| Tioga 0 0 0 0 <1 59 0 0 0 0 <1 59 Tompkins 1 300 0 0 <1 | | | | | | | | | | | | | |
| Tompkins 1 300 0 0 <1 60 0 0 0 1 281 Ulster 1 228 <1 249 0 0 <1 407 0 0 1 281 Warren <1 9 0 0 0 0 0 0 0 1 281 Washington 0 0 0 0 0 0 0 0 0 0 1 281 | | | | | - | - | - | - | - | | | | |
| Ulster 1 228 <1 249 0 0 <1 407 0 0 1 247 Warren <1 9 0 0 0 0 0 0 0 1 247 Warren <1 9 0 0 0 0 0 0 0 0 <1 947 Washington 0 0 0 0 0 0 0 <1 52 0 0 <1 52 | • | | | | | | | | | | - | | |
| Warren <1 9 0 0 0 0 0 0 0 0 1 9 Washington 0 0 0 0 0 0 0 0 1 52 0 0 <1 | | | | | | | | | - | | - | | |
| Washington 0 0 0 0 0 0 <1 52 0 0 <1 52 | | | | | | | | | | | 0 | <1 | |
| | | | | | 0 | | | | | | 0 | | |
| | Wayne | <1 | 145 | <1 | 163 | 0 | 0 | 0 | 0 | 0 | 0 | <1 | 148 |
| Westchester 10 116 4 75 <1 67 <1 382 <1 44 14 104 | - | 10 | 116 | 4 | 75 | <1 | 67 | <1 | 382 | <1 | 44 | 14 | 104 |
| Wyoming <1 274 0 0 0 0 0 0 0 0 <1 274 | Wyoming | <1 | 274 | 0 | 0 | 0 | 0 | 0 | 0 | 0 | 0 | <1 | 274 |
| Yates 0 0 0 0 0 0 0 1 5 <1 5 | Yates | 0 | 0 | 0 | 0 | 0 | 0 | 0 | 0 | <1 | 5 | <1 | 5 |

Table 30: Monthly Average Number of Sanctioned Recipients Complying and the Average Number of Days until Compliance Safety Net Non-MOE 15

| July | 2014 | - June | 2015 |
|------|------|--------|------|

| | | | | | July 2 | 014 - Julie 20 | 515 | | | | | |
|-----------------------------|--------------------|---------------------------------|--------------------|---------------------------------|--------------------|---------------------------------|---------|---------------------------------|--------------------|---------------------------------|----------|---------------------------------|
| | Emp | loyment | Child | Support | Drug | /Alcohol | | nal Program | C | Other | 1 | otal |
| Local District | Number Complied | Avg Days Until Compliance | Number Complied | Avg Days Until Compliance | Number Complied | Avg Days Until Compliance | Number | Avg Days Until Compliance | Number Complied | Avg Days Until Compliance | Number | Avg Days Until Compliance |
| New York State ¹ | 190 | 209 | 1 | 62 | 131 | 262 | 1 | 519 | 18 | 174 | 341 | 228 |
| New York City ¹ | 86 | 125 | - | | 43 | 185 | <1 | 476 | 10 | 181 | 139 | 148 |
| Rest of State | 104 | 276 | 1 | 62 | 88 | 298 | 1 | 520 | 8 | 168 | 202 | 279 |
| | | | | | | | | | | | | |
| Albany | 1 | 369 | 0 | 0 | 2 | 418 | 0 | 0 | <1 | 290 | 3 | 389 |
| Allegany | <1 3 | 93 269 | 0 | 0 | 0 3 | 0 394 | 0 | 0 | <1 | 49 67 | <1 7 | 82 |
| Broome Cattaraugus | <1 | 209 | <1 0 | 85 0 | 1 | 203 | <1 | 234 849 | <1 0 | 07 | 1 | 300 252 |
| Cayuga | 1 | 353 | 0 | 0 | <1 | 132 | <1 | 807 | 0 | 0 | 1 | 329 |
| Chautauqua | 3 | 363 | <1 | 29 | 2 | 338 | <1 | 1,648 | 0 | 0 | 5 | 353 |
| Chemung | 1 | 313 | <1 | 61 | 1 | 112 | 0 | 0 | 0 | ů 0 | 2 | 180 |
| Chenango | 1 | 552 | 0 | 0 | <1 | 301 | 0 | 0 | 0 | 0 | 1 | 484 |
| Clinton | 1 | 100 | 0 | 0 | 1 | 64 | 0 | 0 | <1 | 11 | 2 | 77 |
| Columbia | 1 | 272 | 0 | 0 | 1 | 398 | 0 | 0 | 0 | 0 | 2 | 333 |
| Cortland | 1 | 777 | 0 | 0 | 1 | 193 | 0 | 0 | <1 | 1,739 | 2 | 603 |
| Delaware | <1 | 135 | 0 | 0 | 0 | 0 | 0 | 0 | 0 | 0 | <1 | 135 |
| Dutchess | <1 | 570 | 0 | 0 | 1 | 130 | 0 | 0 | <1 | 55 | 1 | 208 |
| Erie | 8 | 403 | <1 | 99 | 9 | 379 | <1 | 2,831 | <1 | 965 | 17 | 425 |
| Essex | 0 | 0 | 0 | 0 | 0 | 0 | 0 | 0 | <1 | 100 | <1 | 100 |
| Franklin | 1 | 400 | 0 | 0 | <1 | 299 | 0 | 0 | <1 | 83 | 1 | 308 |
| Fulton | <1 | 64 | 0 | 0 | <1 | 123 | 0 | 0 | <1 | 44 | <1 | 69 |
| Genesee | <1 | 135 | 0 | 0 | 1 | 139 | 0 | 0 | 0 | 0 | 1 | 139 |
| Greene | 1 | 343 | 0 | 0 | 1 | 217 | <1 | 401 | <1 | 119 | 2 | 283 |
| Hamilton Herkimer | 0 | 0 388 | 0 0 | 0 | <1 <1 | 86 249 | 0 | 0 0 | 0 0 | 0 | <1 1 | 86 330 |
| Jefferson | 3 | 422 | 0 | 0 | 5 | 484 | <1 | 507 | 1 | 47 | 9 | 403 |
| Lewis | 0 | | 0 | 0 | <1 | 34 | 0 | 0 | 0 | 0 | <1 | 34 |
| Livingston | <1 | 240 | 0 | 0 | <1 | 126 | <1 | 256 | 0 | 0 | <1 | 194 |
| Madison | 0 | 0 | 0 | 0 | <1 | 174 | 0 | 0 | 0 | 0 | <1 | 174 |
| Monroe | 16 | 295 | <1 | 140 | 19 | 281 | <1 | 322 | <1 | 62 | 35 | 284 |
| Montgomery | 0 | 0 | 0 | 0 | 0 | 0 | 0 | 0 | 0 | 0 | 0 | 0 |
| Nassau | 15 | 186 | 0 | 0 | 5 | 384 | 0 | 0 | <1 | 552 | 20 | 239 |
| Niagara | 3 | 232 | <1 | 62 | 3 | 330 | 0 | 0 | 1 | 32 | 7 | 243 |
| Oneida | 4 | 281 | 0 | 0 | 3 | 255 | <1 | 411 | 1 | 147 | 8 | 257 |
| Onondaga | 5 | 321 | <1 | 33 | 1 | 819 | <1 | 201 | 3 | 130 | 9 | 332 |
| Ontario | <1 | 835 | 0 | 0 | <1 | 106 | 0 | 0 | 0 | 0 | <1 | 438 |
| Orange | 2 | 179 | 0 | 0 | 2 | 113 | 0 | 0 | <1 | 6 | 4 | 149 |
| Orleans | 1 | 135 497 | 0 <1 | 0 48 | 1 | 169 382 | 0 <1 | 0 187 | 0 <1 | 0 130 | 2 2 | 153 361 |
| Oswego Otsego | <1 | 200 | <1 | 40 | <1 | 22 | <1 | 0 | <1 | 0 | <1 | 81 |
| Putnam | <1 | 200 | 0 | 0 | <1 | 24 | 0 | 0 | 0 | 0 | <1 | 104 |
| Rensselaer | 1 | 160 | <1 | 85 | 1 | 609 | 0 | 0 | <1 | 163 | 2 | 324 |
| Rockland | 2 | 217 | <1 | 18 | 2 | 333 | 0 | 0 | 1 | 79 | 5 | 239 |
| St.Lawrence | 3 | 358 | 0 | 0 | 2 | 317 | <1 | 490 | 0 | 0 | 5 | 347 |
| Saratoga | 0 | 0 | 0 | 0 | <1 | 74 | 0 | 0 | 0 | 0 | <1 | 74 |
| Schenectady | 4 | 128 | 0 | 0 | 2 | 245 | 0 | 0 | <1 | 58 | 6 | 161 |
| Schoharie | <1 | 117 | 0 | 0 | <1 | 239 | 0 | 0 | 0 | 0 | <1 | 157 |
| Schuyler | <1 | 136 | 0 | 0 | 0 | 0 | 0 | 0 | 0 | 0 | <1 | 136 |
| Seneca | 0 | 0 | 0 | 0 | <1 | 5 | 0 | 0 | 0 | 0 | <1 | 5 |
| Steuben | 1 | 473 | 0 | 0 | <1 | 125 | <1 | 212 | 0 | 0 | 1 | 373 |
| Suffolk Sullivan | 9 <1 | 94 204 | 1 0 | 57 0 | 7 | 59 224 | 0 0 | 0 | <1 0 | 6 0 | 17 <1 | 76 207 |
| Tioga | <1 <1 | 204 344 | 0 | 0 | <1 <1 | 1,255 | 0 | 0 | 0 | 0 | <1 <1 | 207 850 |
| Tompkins | 1 | 499 | 0 | 0 | 2 | 408 | 0 | 0 | <1 | 12 | <1 | 421 |
| Ulster | 1 | 499 198 | 0 | 0 | 2 | 408 | 0 | 0 | 0 | 0 | 3 | 361 |
| Warren | 0 | 0 | 0 | 0 | <1 | 134 | <1 | 130 | 0 | 0 | <1 | 132 |
| Washington | <1 | 130 | 0 | 0 | <1 | 29 | 0 | 0 | 0 | 0 | <1 | 80 |
| Wayne | <1 | 986 | 0 | 0 | <1 | 301 | 0 | 0 | <1 | 81 | <1 | 702 |
| Westchester | 8 | 251 | 0 | 0 | 6 | 194 | 0 | 0 | 1 | 15 | 15 | 208 |
| Wyoming | <1 | 88 | 0 | 0 | 0 | 0 | 0 | 0 | 0 | 0 | <1 | 88 |
| Yates | <1 | 62 | 0 | 0 | 0 | 0 | 0 | 0 | 0 | 0 | <1 | 62 |

Table 31: Administrative Hearings - Hearings Requested Total Public Assistance July 2014 - June 2015

| | r | July 20 | 014 - June 2015 | | | |
|-------------------------|-------------|------------------|-----------------|--------------------------------|---------------------------------------|-----------------------------|
| | | Sanction Related | | k Activities Re | | emptions |
| Local District | Eligibility | Drug/ Alcohol | Work General | Work Supportive Services | Disability Screening Exemptions | Other Work Exemptions |
| New York State | 3,602 | 6,195 | 39,278 | 7,520 | 8,140 | 1,968 |
| New York City | 3,321 | 4,620 | 34,018 | 7,078 | 6,946 | 1,827 |
| Rest of State | 281 | 1,575 | 5,260 | 442 | 1,194 | 141 |
| Albany | 3 | 31 | 136 | 26 | 48 | 7 |
| Allegany | 0 | 0 | 10 | 1 | 3 | 0 |
| Broome Cattaraugus | 16 0 | 48 2 | 114 7 | 2 0 | 10 3 | 2 0 |
| Cayuga | 0 | 1 | 7 | 0 | 8 | 0 |
| Chautauqua | 0 | 7 | 68 | 3 | 22 | 5 |
| Chemung Chenango | 1 0 | 27 0 | 36 10 | 0 0 | 7 3 | 0 1 |
| Clinton | 1 | 1 | 13 | 0 | 4 | 0 |
| Columbia | 0 | 10 | 15 | 1 | 5 | 0 |
| Cortland Delaware | 0 0 | 7 2 | 8 5 | 0 0 | 3 2 | 0 0 |
| Dutchess | 6 | 6 | 82 | 3 | 40 | 4 |
| Erie | 14 | 108 | 239 | 19 | 53 | 6 |
| Essex | 0 | 0 | 6 | 0 | 0 | 0 |
| Franklin Fulton | 1 | 1 2 | 12 20 | 0 0 | 5 5 | 0 0 |
| Genesee | 1 | 4 | 25 | 1 | 3 | 0 |
| Greene | 0 | 8 | 12 | 1 | 7 | 0 |
| Hamilton Herkimer | 0 0 | 1 1 | 0 7 | 0 1 | 0 2 | 0 0 |
| Jefferson | 0 | 11 | 30 | 0 | 2 | 1 |
| Lewis | 0 | 0 | 1 | 0 | 1 | 0 |
| Livingston Madison | 0 0 | 0 1 | 4 10 | 0 0 | 1 2 | 0 0 |
| Monroe | 76 | 861 | 1,697 | 241 | 298 | 42 |
| Montgomery | 1 | 2 | 19 | 0 | 8 | 1 |
| Nassau | 10 | 27 | 518 | 34 | 117 | 16 |
| Niagara Oneida | 16 10 | 73 8 | 130 110 | 1 5 | 31 14 | 8 1 |
| Onondaga | 24 | 9 | 222 | 6 | 83 | 9 |
| Ontario | 0 | 3 | 11 | 0 | 2 | 0 |
| Orange Orleans | 12 0 | 20 2 | 94 17 | 12 0 | 23 2 | 1 |
| Oswego | 4 | 10 | 16 | 1 | 19 | 0 |
| Otsego | 2 | 1 | 12 | 1 | 1 | 0 |
| Putnam Rensselaer | 0 1 | 4 2 | 8 30 | 0 3 | 8 2 | 0 1 |
| Rockland | 2 | 0 | 21 | 4 | 5 | 0 |
| St.Lawrence | 0 | 0 | 87 | 1 | 16 | 1 |
| Saratoga Schenectady | 0 9 | 2 18 | 5 226 | 0 2 | 4 17 | 0 |
| Schoharie | 0 | 0 | 5 | 0 | 1 | 0 |
| Schuyler | 0 | 1 | 1 | 0 0 | 1 | 0 |
| Seneca | 0 | 1 | 6 | 1 | 0 | 0 |
| Steuben Suffolk | 2 16 | 3 143 | 23 747 | 1 34 | 1 221 | 1 25 |
| Sullivan | 0 | 4 | 19 | 1 | 9 | 0 |
| Tioga | 0 | 2 | 6 | 0 | 1 | 0 |
| Tompkins Ulster | 1 0 | 5 7 | 10 16 | 2 1 | 1 5 | 0 0 |
| Warren | 0 | 2 | 7 | 0 | 1 | 0 |
| Washington | 1 | 4 | 15 | 0 | 0 | 0 |
| Wayne Westchester | 1 47 | 5 77 | 7 290 | 0 33 | 2 59 | 0 8 |
| Wyoming | 2 | 0 | 6 | 0 | 3 | 0 |
| Yates | 0 | 0 | 2 | 0 | 0 | 0 |

Table 32: Administrative Hearings - Hearings Held Total Public Assistance July 2014 - June 2015

| | | July 20 | 14 - June 2015 | | - tl | |
|-------------------------|-------------|------------------|-----------------|--------------------------------|---------------------------------------|-----------------------------|
| | | Sanction Related | Wor | k Activities Rel | | emptions |
| Local District | Eligibility | Drug/ Alcohol | Work General | Work Supportive Services | Disability Screening Exemptions | Other Work Exemptions |
| New York State | 1,944 | 5,524 | 34,861 | 4,030 | 7,444 | 975 |
| New York City | 1,877 | 4,966 | 32,567 | 3,909 | 7,065 | 940 |
| Rest of State | 67 | 558 | 2,294 | 121 | 379 | 35 |
| Albany | 0 | 14 | 71 | 14 | 27 | 1 |
| Allegany | 0 | 0 | 3 | 1 | 2 | 0 |
| Broome Cattaraugus | 7 0 | 14 1 | 53 3 | 0 0 | 5 1 | 1 0 |
| Cayuga | 0 | 0 | 7 | 0 | 4 | 0 |
| Chautauqua | 0 | 1 | 11 | 0 | 9 | 1 |
| Chemung Chenango | 0 0 | 5 0 | 10 6 | 0 0 | 4 0 | 0 0 |
| Clinton | 0 | 0 | 1 | 0 | 2 | 0 |
| Columbia Cortland | 0 0 | 5 0 | 9 2 | 1 0 | 1 0 | 0 0 |
| Delaware | 0 | 0 | 2 4 | 0 | 1 | 0 |
| Dutchess | 2 | 0 | 50 | 3 | 26 | 1 |
| Erie | 1 | 42 | 65 | 3 | 9 | 0 |
| Essex Franklin | 0 0 | 0 1 | 3 7 | 0 0 | 0 0 | 0 0 |
| Fulton | 1 | 0 | 7 | 0 | 1 | 0 |
| Genesee | 0 | 2 | 8 | 0 | 0 | 0 |
| Greene Hamilton | 0 0 | 2 0 | 5 0 | 0 0 | 0 0 | 0 0 |
| Herkimer | 0 | ů 0 | 1 | 0 | 0 | 0 |
| Jefferson | 0 | 3 | 14 | 0 | 0 | 1 |
| Lewis Livingston | 0 0 | 0 0 | 0 1 | 0 0 | 0 0 | 0 0 |
| Madison | 0 | 1 | 0 | 0 | 1 | 0 |
| Monroe | 16 | 339 0 | 761 | 51 0 | 77 4 | 7 0 |
| Montgomery Nassau | 1 2 | 11 | 9 305 | 13 | 4 27 | 2 |
| Niagara | 1 | 29 | 41 | 1 | 10 | 4 |
| Oneida | 6 | 4 | 54 | 3 | 6 | 0 |
| Onondaga Ontario | 10 0 | 4 0 | 116 6 | 1 0 | 40 0 | 5 0 |
| Orange | 2 | 8 | 42 | 3 | 9 | 0 |
| Orleans | 0 | 0 | 2 | 0 | 1 | 0 |
| Oswego Otsego | 0 1 | 0 1 | 2 5 | 0 0 | 0 0 | 0 0 |
| Putnam | 0 | 1 | 2 | 0 | 4 | 0 |
| Rensselaer | 0 1 | 0 | 10 | 0 | 1 | 1 |
| Rockland St.Lawrence | 0 | 0 0 | 8 55 | 1 0 | 0 5 | 0 1 |
| Saratoga | 0 | 3 | 5 | 0 | 3 | 0 |
| Schenectady | 3 | 9 | 109 | 2 | 8 | 0 |
| Schoharie Schuyler | 0 0 | 0 0 | 1 | 0 0 | 0 1 | 0 0 |
| Seneca | 0 | 0 | 0 | 0 | 0 | 0 |
| Steuben | 0 | 0 | 6 | 0 | 0 | 0 |
| Suffolk Sullivan | 2 0 | 27 0 | 254 8 | 13 0 | 62 2 | 5 0 |
| Tioga | 0 | 0 | 0 | 0 | 0 | 0 |
| Tompkins | 0 | 0 | 3 | 1 | 0 | 0 |
| Ulster Warren | 0 0 | 0 0 | 2 2 | 0 0 | 0 0 | 0 0 |
| Washington | 1 | 2 | 2 | 0 | 0 | 0 |
| Wayne Westshester | 0 | 1 | 0 | 0 | 0 | 0 |
| Westchester Wyoming | 10 0 | 28 0 | 142 0 | 10 0 | 25 1 | 5 0 |
| Yates | 0 | 0 | 0 | 0 | 0 | 0 |

Table 33: Administrative Hearings - Issues Affirmed Total Public Assistance July 2014 - June 2015

| - | July 20 | | | | |
|---|--|--|---|---|---|
| | Sanction Polatod | Wor | k Activities Rel | | omptions |
| | Drug/ | Work General | Work Supportive Services | Disability Screening | Other Work Exemptions |
| | | | | - | 77 |
| | | | _ | | 65 |
| | | - | | | 12 |
| | | | | | 1 |
| 0 | 0 | 0 | 0 | 1 | 0 |
| | | | | | 1 |
| | | | | | 0 0 |
| 0 | 1 | 2 | 0 | 3 | 1 |
| | | | | | 0 0 |
| 0 | 0 | 1 | 0 | 2 | 0 |
| 0 | 3 | 5 | 0 | 0 | 1 |
| | | | | | 0 0 |
| 0 | 0 | 32 | 1 | 10 | 0 |
| 0 | 32 | 40 | 1 | 6 | 0 |
| 0 | 0 | 2 | 0 | 0 | 0 |
| | | | | | 0 0 |
| 0 | 2 | 5 | 0 | 0 | 0 |
| 0 | 2 | 1 | 0 | 0 | 0 |
| | - | | | | 0 0 |
| 0 | 0 | 11 | 0 | 0 | 0 |
| 0 | 0 | 0 | 0 | 0 | 0 |
| | | 0 | | | 0 |
| 2 | 140 | 242 | 16 | 16 | 0 |
| | | | | | 0 1 |
| | | | | - | 1 |
| 2 | | 25 | 3 | 4 | 0 |
| 2 | 3 | 61 | 0 | 22 | 3 |
| | | | | | 0 0 |
| 0 | 0 | 1 | 0 | 0 | 0 |
| 0 | 0 | 2 | 0 | 0 | 0 |
| | - | - | | | 0 0 |
| 0 | 1 | 7 | 0 | 0 | 0 |
| | | | | | 0 0 |
| 0 | 3 | 34 | 0 | 2 1 | 0 |
| 1 | 3 | 63 | 0 | 1 | 0 |
| 0 | 0 | 0 | 0 | 0 | 0 |
| | | - | | - | 0 0 |
| 0 | 0 | 1 | 0 | 0 | 0 |
| 0 | 14 | 147 | 3 | 18 | 1 |
| | | | | | 0 0 |
| 0 | 0 | 1 | 0 | 0 | 0 |
| 0 | 0 | 2 | 0 | 0 | 0 |
| | | | | | 0 0 |
| 0 | 1 | 0 | 0 | 0 | 0 |
| 0 | 12 | 43 | 1 | 10 | 2 |
| 0 | | 0 | 0 | 0 | 0 0 |
| | Eligibility 158 144 14 0 0 2 0 0 0 0 0 0 0 0 0 0 0 0 0 0 0 0 | Juna Eligibility Drug/ Alcohol 158 323 144 56 14 267 0 7 0 0 2 11 0 0 2 11 0 0 2 11 0 0 0 | Sanction Related Work General Eligibility Drug/ Alcohol Work General 158 323 1,639 144 56 614 14 267 1,025 0 7 37 0 0 0 2 11 31 0 0 1 0 0 1 0 0 1 0 0 1 0 0 3 0 0 3 0 0 3 0 0 3 0 0 3 0 0 3 0 0 1 0 0 2 0 0 2 0 0 2 0 0 2 0 0 1 0 0 1 0 0 1 < | Sanction Related Work General Work Supportive Services 158 323 1,639 254 144 56 614 221 14 267 1,025 33 0 7 37 3 0 7 37 3 0 0 1 0 0 0 3 0 0 0 3 0 0 0 3 0 0 1 2 0 0 1 3 0 0 1 3 0 0 1 3 0 0 0 2 0 0 0 32 1 0 0 2 0 0 0 2 0 0 0 1 0 0 0 1 0 0 0 1 0 | Vork Vork Vork Sanction Related Work Supportive Disability Screening Eligibility Alcohol General 254 408 144 56 614 221 276 144 267 1,025 33 132 0 7 37 3 11 2 11 31 0 2 0 0 1 0 0 1 2 11 31 0 2 2 0 0 1 2 0 3 1 0 0 1 2 0 3 1 0 0 1 2 0 3 0 1 0 0 3 5 0 0 0 2 0 0 2 40 1 6 0 0 0 0 2 5 0 <t< td=""></t<> |

Table 34: Administrative Hearings - Issues Reversed Total Public Assistance July 2014 - June 2015

| | | July 20 | 014 - June 2015 | | | |
|-------------------------|-------------|------------------|-----------------|--------------------------------|---------------------------------------|-----------------------------|
| | | Sanction Related | Wor | k Activities Rel | | emptions |
| Local District | Eligibility | Drug/ Alcohol | Work General | Work Supportive Services | Disability Screening Exemptions | Other Work Exemptions |
| New York State | 272 | 179 | 1,600 | 1,006 | 932 | 126 |
| New York City | 269 | 131 | 1,334 | 992 | 907 | 125 |
| Rest of State | 3 | 48 | 266 | 14 | 25 | 1 |
| Albany | 0 | 2 | 10 | 4 | 1 | 0 |
| Allegany | 0 | 0 | 0 | 0 | 0 | 0 |
| Broome | 1 0 | 0 1 | 4 | 0 0 | 0 | 0 0 |
| Cattaraugus Cayuga | 0 | 0 | 1 5 | 0 | 0 0 | 0 |
| Chautauqua | 0 | 0 | 3 | 0 | 1 | 0 |
| Chemung Chenango | 0 0 | 1 0 | 0 1 | 0 0 | 0 0 | 0 0 |
| Clinton | 0 | 0 | 0 | 0 | 0 | 0 |
| Columbia | 0 | 2 | 3 | 0 | 0 | 0 |
| Cortland Delaware | 0 0 | 0 0 | 0 2 | 0 0 | 0 0 | 0 0 |
| Dutchess | 0 | 0 | 9 | 2 | 5 | 0 |
| Erie | 1 | 1 | 7 | 0 | 0 | 0 |
| Essex | 0 | 0 | 0 | 0 | 0 | 0 |
| Franklin Fulton | 0 0 | 0 0 | 1 1 | 0 0 | 0 0 | 0 0 |
| Genesee | 0 | 0 | 0 | 0 | 0 | 0 |
| Greene | 0 | 0 | 3 | 0 | 0 | 0 |
| Hamilton Herkimer | 0 | 0 0 | 0 0 | 0 0 | 0 0 | 0 0 |
| Jefferson | 0 | 1 | 2 | 0 | 0 | 0 |
| Lewis | 0 | 0 | 0 | 0 | 0 | 0 |
| Livingston Madison | 0 0 | 0 0 | 0 0 | 0 0 | 0 1 | 0 0 |
| Monroe | 0 | 22 | 61 | 4 | 3 | 0 |
| Montgomery Nassau | 0 | 0 0 | 6 28 | 0 1 | 0 0 | 0 0 |
| Niagara | 0 | 1 | 20 | 0 | 0 | 0 |
| Oneida | 0 | 1 | 3 | 0 | 1 | 0 |
| Onondaga | 0 | 0 | 19 | 0 | 3 | 0 |
| Ontario Orange | 0 | 0 1 | 0 12 | 0 0 | 0 0 | 0 0 |
| Orleans | 0 | 0 | 0 | 0 | 0 | 0 |
| Oswego | 0 | 0 | 1 | 0 | 0 | 0 |
| Otsego Putnam | 0 0 | 1 0 | 0 1 | 0 0 | 0 0 | 0 0 |
| Rensselaer | 0 | 0 | 6 | 0 | 1 | 1 |
| Rockland | 0 | 0 | 1 | 0 | 0 | 0 |
| St.Lawrence Saratoga | 0 0 | 0 1 | 7 1 | 0 0 | 1 0 | 0 0 |
| Schenectady | 0 | 3 | 17 | 0 | 2 | 0 |
| Schoharie | 0 | 0 | 1 | 0 | 0 | 0 |
| Schuyler Seneca | 0 0 | 0 0 | 0 0 | 0 0 | 0 0 | 0 0 |
| Steuben | 0 | 0 | 1 | 0 | 0 | 0 |
| Suffolk | 0 | 2 | 12 | 2 | 4 | 0 |
| Sullivan Tioga | 0 0 | 0 0 | 0 0 | 0 0 | 0 0 | 0 0 |
| Tompkins | 0 | 0 | 0 | 0 | 0 | 0 |
| Ulster | 0 | 0 | 0 | 0 | 0 | 0 |
| Warren Washington | 0 1 | 0 2 | 0 1 | 0 0 | 0 0 | 0 0 |
| Wayne | 0 | 0 | 0 | 0 | 0 | 0 |
| Westchester | 0 | 6 | 29 | 1 | 2 | 0 |
| Wyoming Yates | 0 0 | 0 0 | 0 0 | 0 0 | 0 0 | 0 0 |
| 1000 | U | U | U | U | U | U |

Table 35: Administrative Hearings - Issues Withdrawn Total Public Assistance July 2014 - June 2015

| | r | July 20 | 014 - June 2015 | | | |
|-------------------------|-------------|------------------|-----------------|--------------------|-------------------------|---------------|
| | | Sanction Related | Wor | k Activities Rel | | emptions |
| | | Drug/ | Work | Work Supportive | Disability Screening | Other Work |
| Local District | Eligibility | Alcohol | General | Services | Exemptions | Exemptions |
| New York State | 842 | 1,095 | 6,071 | 1,157 | 1,472 | 176 |
| New York City | 804 | 884 | 5,356 | 1,099 | 1,338 | 163 |
| Rest of State | 38 | 211 | 715 | 58 | 134 | 13 |
| Albany Allegany | 0 0 | 4 0 | 20 1 | 4 0 | 5 0 | 0 0 |
| Broome | 0 | 0 | 8 | 0 | 1 | 0 |
| Cattaraugus | 0 | 0 | 1 | 0 | 1 | 0 |
| Cayuga Chautauqua | 0 0 | 0 0 | 0 3 | 0 0 | 1 5 | 0 0 |
| Chemung | 0 | 4 | 5 | 0 | 2 | 0 |
| Chenango | 0 | 0 | 0 | 0 | 0 | 0 |
| Clinton Columbia | 0 0 | 0 0 | 0 2 | 0 1 | 0 1 | 0 0 |
| Cortland | 0 | 0 | 0 | 0 | 0 | 0 |
| Delaware | 0 | 0 | 0 | 0 | 0 | 0 |
| Dutchess Erie | 0 0 | 0 3 | 3 2 | 0 1 | 0 0 | 0 0 |
| Essex | 0 | 0 | 0 | 0 | 0 | 0 |
| Franklin | 0 | 0 | 0 | 0 | 0 | 0 |
| Fulton | 0 | 0 | 0 | 0 | 0 | 0 |
| Genesee Greene | 0 0 | 0 0 | 1 0 | 0 0 | 0 0 | 0 0 |
| Hamilton | 0 | 0 | 0 | 0 | 0 | 0 |
| Herkimer | 0 | 0 | 0 | 0 | 0 | 0 |
| Jefferson Lewis | 0 0 | 1 0 | 0 0 | 0 0 | 0 0 | 1 0 |
| Livingston | 0 | 0 | 1 | 0 | 0 | 0 |
| Madison | 0 | 0 | 0 | 0 | 0 | 0 |
| Monroe Montgomery | 11 1 | 163 0 | 381 2 | 31 0 | 58 1 | 5 0 |
| Nassau | 1 | 9 | 94 | 9 | 11 | 1 |
| Niagara | 0 | 6 | 12 | 0 | 4 | 1 |
| Oneida | 4 | 2 | 13 | 0 | 0 | 0 |
| Onondaga Ontario | 8 0 | 2 0 | 32 0 | 0 0 | 15 0 | 1 0 |
| Orange | 1 | 0 | 10 | 1 | 4 | 0 |
| Orleans | 0 | 0 | 0 | 0 | 1 | 0 |
| Oswego Otsego | 0 1 | 0 0 | 0 0 | 0 0 | 0 0 | 0 0 |
| Putnam | 0 | 0 | 1 | 0 | 1 | 0 |
| Rensselaer | 0 | 0 | 1 | 0 | 0 | 0 |
| Rockland St.Lawrence | 0 0 | 0 0 | 0 1 | 0 0 | 0 0 | 0 0 |
| Saratoga | 0 | Ő | 0 0 | 0 | Ő | Ő |
| Schenectady | 2 | 3 | 27 | 0 | 0 | 0 |
| Schoharie | 0 | 0 | 0 | 0 | 0 | 0 |
| Schuyler Seneca | 0 0 | 0 0 | 1 0 | 0 0 | 1 0 | 0 0 |
| Steuben | 0 | 0 | 3 | 0 | 0 | 0 |
| Suffolk | 1 | 7 | 31 | 3 | 12 | 1 |
| Sullivan Tioga | 0 0 | 0 0 | 5 0 | 0 0 | 2 0 | 0 0 |
| Tompkins | 0 | 0 | 1 | 1 | 0 | 0 |
| Ulster | 0 | 0 | 0 | 0 | 0 | 0 |
| Warren Washington | 0 0 | 0 0 | 0 0 | 0 0 | 0 0 | 0 0 |
| Wayne | 0 | 0 | 0 | 0 | 0 | 0 |
| Westchester | 8 | 7 | 53 | 7 | 8 | 3 0 |
| Wyoming Yates | 0 0 | 0 0 | 0 0 | 0 0 | 0 0 | 0 |

Table 36: Administrative Hearings - Agency Correct When Made Total Public Assistance July 2014 - June 2015

| | | July 20 | 014 - June 2015 | o k Activities Re | lated | |
|-------------------------|-------------|------------------|-----------------|--------------------------------|---------------------------------------|-----------------------------|
| | | Sanction Related | | K ACIIVIIIES NE | Work Ex | emptions |
| Local District | Eligibility | Drug/ Alcohol | Work General | Work Supportive Services | Disability Screening Exemptions | Other Work Exemptions |
| New York State | 46 | 53 | 461 | 15 | 63 | 6 |
| New York City | 45 | 17 | 230 | 14 | 42 | 6 |
| Rest of State | 1 | 36 | 231 | 1 | 21 | 0 |
| Albany | 0 | 1 | 5 | 1 | 3 | 0 |
| Allegany | 0 | 0 | 0 | 0 | 1 | 0 |
| Broome Cattaraugus | 0 0 | 2 0 | 4 0 | 0 0 | 0 0 | 0 0 |
| Cayuga | 0 | 0 | 0 | 0 | 0 | 0 |
| Chautauqua | 0 | 0 | 3 | 0 | 0 | 0 |
| Chemung Chenango | 0 0 | 0 0 | 0 1 | 0 0 | 0 0 | 0 0 |
| Clinton | 0 | 0 | 0 | 0 | 0 | 0 |
| Columbia | 0 | 0 | 0 | 0 | 0 | 0 |
| Cortland Delaware | 0 0 | 0 0 | 0 0 | 0 0 | 0 0 | 0 0 |
| Dutchess | 0 | 0 | 1 | 0 | 4 | 0 |
| Erie | 0 | 7 | 7 | 0 | 2 | 0 |
| Essex | 0 | 0 | 0 | 0 | 0 | 0 |
| Franklin Fulton | 0 0 | 0 0 | 0 0 | 0 0 | 0 0 | 0 0 |
| Genesee | 0 | 0 | 2 | 0 | 0 | 0 |
| Greene | 0 | 0 | 0 | 0 | 0 | 0 |
| Hamilton Herkimer | 0 0 | 0 1 | 0 0 | 0 0 | 0 0 | 0 0 |
| Jefferson | 0 | 0 | 1 | 0 | 0 | 0 |
| Lewis | 0 | 0 | 0 | 0 | 0 | 0 |
| Livingston Madison | 0 0 | 0 0 | 0 0 | 0 0 | 0 0 | 0 0 |
| Monroe | 0 | 18 | 82 | 0 | 1 | 0 |
| Montgomery | 0 | 0 | 0 | 0 | 0 | 0 |
| Nassau | 0 | 1 | 23 | 0 | 0 | 0 |
| Niagara Oneida | 0 0 | 1 0 | 6 3 | 0 0 | 0 0 | 0 0 |
| Onondaga | 0 | 1 | 13 | 0 | 3 | 0 |
| Ontario | 0 | 0 | 2 | 0 | 0 | 0 |
| Orange Orleans | 0 0 | 0 0 | 1 2 | 0 0 | 1 0 | 0 0 |
| Oswego | 0 | 1 | 1 | 0 | 0 | 0 |
| Otsego | 0 | 0 | 0 | 0 | 0 | 0 |
| Putnam Rensselaer | 0 0 | 0 0 | 0 0 | 0 0 | 1 0 | 0 0 |
| Rockland | 0 | 0 | 0 | 0 | 0 | 0 |
| St.Lawrence | 0 | 0 | 4 | 0 | 0 | 0 |
| Saratoga Schenectady | 0 0 | 0 0 | 2 6 | 0 0 | 1 0 | 0 0 |
| Schoharie | 0 | 0 | 0 | 0 | 0 | 0 |
| Schuyler | 0 | 0 | 0 | 0 | 0 | 0 |
| Seneca | 0 | 0 | 0 | 0 | 0 | 0 |
| Steuben Suffolk | 0 0 | 0 2 | 1 36 | 0 0 | 0 2 | 0 0 |
| Sullivan | 0 | 0 | 0 | 0 | 0 | 0 |
| Tioga | 0 | 0 | 0 | 0 | 0 | 0 |
| Tompkins Ulster | 0 0 | 0 0 | 0 0 | 0 0 | 0 0 | 0 0 |
| Warren | 0 | 0 | 0 | 0 | 0 | 0 |
| Washington | 0 | 0 | 0 | 0 | 0 | 0 |
| Wayne Westchester | 0 1 | 0 1 | 0 25 | 0 0 | 0 1 | 0 0 |
| Wyoming | 0 | 0 | 0 | 0 | 1 | 0 |
| Yates | 0 | 0 | 0 | 0 | 0 | 0 |

Table 37: Administrative Hearings - Agency Settled Total Public Assistance July 2014 - June 2015

| | | July 20 | 014 - June 2015 | | | |
|-------------------------|-------------|--------------------------------------|-----------------|--------------------------------|--|-----------------------------|
| | | Constian Deleted | | k Activities Re | | |
| Local District | Eligibility | Sanction Related Drug/ Alcohol | Work General | Work Supportive Services | Work Ex Disability Screening Exemptions | Other Work Exemptions |
| New York State | 550 | 3,858 | 24,338 | 806 | 3,965 | 160 |
| New York City | 550 | 3,856 | 24,324 | 804 | 3,951 | 160 |
| Rest of State | 0 | 2 | 14 | 2 | 14 | 0 |
| Albany | 0 | 0 | 0 | 0 | 0 | 0 |
| Allegany | 0 | 0 | 0 | 0 | 0 | 0 |
| Broome | 0 | 0 | 0 | 0 | 0 | 0 |
| Cattaraugus Cayuga | 0 | 0 0 | 0 0 | 0 0 | 0 0 | 0 0 |
| Chautauqua | 0 | Ő | 0 | Ő | Ő | 0 |
| Chemung | 0 | 0 | 0 | 0 | 0 | 0 |
| Chenango Clinton | 0 | 0 0 | 0 0 | 0 0 | 0 0 | 0 0 |
| Columbia | 0 | 0 | 0 | 0 | 0 | 0 |
| Cortland | 0 | 0 | 0 | 0 | 0 | 0 |
| Delaware | 0 | 0 | 0 | 0 | 0 | 0 |
| Dutchess Erie | 0 | 0 0 | 0 0 | 0 0 | 0 0 | 0 0 |
| Essex | 0 | 0 | 0 | 0 | 0 | 0 |
| Franklin | 0 | 0 | 0 | 0 | 0 | 0 |
| Fulton | 0 | 0 | 0 | 0 | 0 | 0 |
| Genesee | 0 | 0 | 0 | 0 | 0 | 0 |
| Greene Hamilton | 0 | 0 0 | 0 0 | 0 0 | 0 0 | 0 0 |
| Herkimer | 0 | 0 | 0 | 0 | 0 | 0 |
| Jefferson | 0 | 0 | 0 | 0 | 0 | 0 |
| Lewis | 0 | 0 | 0 | 0 | 0 | 0 |
| Livingston Madison | 0 | 0 0 | 0 0 | 0 0 | 0 0 | 0 0 |
| Monroe | 0 | 0 | 0 | 0 | 0 | 0 |
| Montgomery | 0 | 0 | 0 | 0 | 0 | 0 |
| Nassau | 0 | 0 | 0 | 0 | 0 | 0 |
| Niagara | 0 | 0 | 0 | 0 | 0 | 0 |
| Oneida Onondaga | 0 | 0 0 | 0 0 | 0 0 | 0 0 | 0 0 |
| Ontario | 0 | 0 | 0 | 0 | 0 | 0 |
| Orange | 0 | 0 | 0 | 0 | 0 | 0 |
| Orleans | 0 0 | 0 | 0 0 | 0 0 | 0 0 | 0 |
| Oswego Otsego | 0 | 0 0 | 0 | 0 | 0 | 0 0 |
| Putnam | 0 | 0 | 0 | 0 | 0 | 0 |
| Rensselaer | 0 | 0 | 0 | 0 | 0 | 0 |
| Rockland St.Lawrence | 0 | 0 0 | 0 0 | 0 0 | 0 0 | 0 0 |
| Saratoga | 0 | 0 | 0 | 0 | 0 | 0 |
| Schenectady | 0 | 0 | 0 | 0 | 0 | 0 |
| Schoharie | 0 | 0 | 0 | 0 | 0 | 0 |
| Schuyler | 0 | 0 | 0 | 0 | 0 | 0 |
| Seneca Steuben | 0 | 0 0 | 0 0 | 0 0 | 0 0 | 0 0 |
| Suffolk | 0 | 2 | 14 | 2 | 14 | 0 |
| Sullivan | 0 | 0 | 0 | 0 | 0 | 0 |
| Tioga Tompking | 0 | 0 | 0 | 0 | 0 | 0 |
| Tompkins Ulster | 0 | 0 0 | 0 0 | 0 0 | 0 0 | 0 0 |
| Warren | 0 | 0 | 0 | 0 | 0 | 0 |
| Washington | 0 | 0 | 0 | 0 | 0 | 0 |
| Wayne Westchester | 0 | 0 0 | 0 0 | 0 0 | 0 0 | 0 0 |
| Wyoming | 0 | 0 | 0 | 0 | 0 | 0 |
| Yates | 0 | 0 | 0 | 0 | 0 | 0 |

Table 38: Administrative Hearings - Other Disposition Total Public Assistance July 2014 - June 2015

| | | July 20 | 014 - June 2015 | | | | |
|-------------------------|--|------------------|-----------------|--------------------------------|---------------------------------------|-----------------------------|--|
| | Work Activities Related Sanction Related Work Exemptions | | | | | | |
| Local District | Eligibility | Drug/ Alcohol | Work General | Work Supportive Services | Disability Screening Exemptions | Other Work Exemptions | |
| New York State | 70 | 62 | 996 | 759 | 735 | 448 | |
| New York City | 63 | 49 | 899 | 745 | 680 | 439 | |
| Rest of State | 7 | 13 | 97 | 14 | 55 | 9 | |
| Albany | 1 | 0 | 3 | 2 | 6 | 0 | |
| Allegany | 0 | 0 | 1 | 1 | 0 | 0 | |
| Broome Cattaraugus | 1 0 | 1 0 | 3 0 | 0 0 | 0 0 | 0 0 | |
| Cayuga | 0 | 0 | 1 | 0 | 1 | 0 | |
| Chautauqua | 0 | 0 | 1 | 0 | 0 | 0 | |
| Chemung Chenango | 0 0 | 0 0 | 0 0 | 0 0 | 0 0 | 0 0 | |
| Clinton | 0 | 0 | 0 | 0 | 0 | 0 | |
| Columbia | 0 | 0 | 1 | 0 | 0 | 0 | |
| Cortland Delaware | 0 | 0 | 1 | 0 | 0 | 0 | |
| Dutchess | 0 2 | 0 0 | 0 4 | 0 0 | 0 2 | 0 0 | |
| Erie | 0 | 1 | 8 | 0 | 0 | 0 | |
| Essex | 0 | 0 | 0 | 0 | 0 | 0 | |
| Franklin | 0 | 0 | 0 | 0 | 0 | 0 | |
| Fulton Genesee | 0 0 | 0 0 | 1 0 | 0 0 | 1 0 | 0 0 | |
| Greene | 0 | 0 | 1 | 0 | 0 | 0 | |
| Hamilton | 0 | 0 | 0 | 0 | 0 | 0 | |
| Herkimer Jefferson | 0 0 | 0 0 | 0 1 | 0 0 | 0 0 | 0 0 | |
| Lewis | 0 | 0 | 0 | 0 | 0 | 0 | |
| Livingston | 0 | 0 | 0 | 0 | 0 | 0 | |
| Madison | 0 1 | 0 | 0 | 0 | 0 | 1 | |
| Monroe Montgomery | 0 | 7 0 | 18 0 | 5 0 | 4 2 | 2 0 | |
| Nassau | 0 | 0 | 10 | 0 | 8 | 0 | |
| Niagara | 0 | 0 | 0 | 0 | 1 | 2 | |
| Oneida | 0 | 0 | 2 | 0 | 2 | 0 | |
| Onondaga Ontario | 0 0 | 0 0 | 6 0 | 1 0 | 4 0 | 2 0 | |
| Orange | 0 | 0 0 | 3 | 0 | 2 | 0 | |
| Orleans | 0 | 0 | 0 | 0 | 0 | 0 | |
| Oswego Otsego | 0 0 | 0 0 | 0 0 | 0 0 | 0 0 | 0 0 | |
| Putnam | 0 | 0 0 | 0 | 0 | 1 | 0 | |
| Rensselaer | 0 | 0 | 0 | 0 | 0 | 0 | |
| Rockland St.Lawrence | 0 0 | 0 0 | 1 | 0 0 | 0 0 | 0 0 | |
| Saratoga | 0 | Ő | O | 0 | 2 | Ő | |
| Schenectady | 0 | 0 | 8 | 2 | 4 | 0 | |
| Schoharie | 0 | 0 | 0 | 0 | 0 | 0 | |
| Schuyler Seneca | 0 0 | 0 0 | 0 0 | 0 0 | 0 0 | 0 0 | |
| Steuben | 0 | 0 | 0 | 0 | 0 | 0 | |
| Suffolk | 1 | 0 | 11 | 2 | 11 | 2 | |
| Sullivan Tioga | 0 0 | 0 0 | 1 0 | 0 0 | 0 0 | 0 0 | |
| Tompkins | 0 | 0 | 0 | 0 | 0 | 0 | |
| Ulster | 0 | 0 | 0 | 0 | 0 | 0 | |
| Warren | 0 | 0 | 0 | 0 | 0 | 0 | |
| Washington Wayne | 0 0 | 0 0 | 0 0 | 0 0 | 0 0 | 0 0 | |
| Westchester | 1 | 4 | 10 | 1 | 4 | 0 | |
| Wyoming | 0 | 0 | 0 | 0 | 0 | 0 | |
| Yates | 0 | 0 | 0 | 0 | 0 | 0 | |

Table 39: Administrative Hearings - Hearings Requested Family Assistance Program July 2014 - June 2015

| | r | July 20 | 14 - June 2015 | | | |
|-------------------------|-------------|------------------|-----------------|--------------------------------|---------------------------------------|-----------------------------|
| | | Sanction Related | Wor | k Activities Rel | | emptions |
| Local District | Eligibility | Drug/ Alcohol | Work General | Work Supportive Services | Disability Screening Exemptions | Other Work Exemptions |
| New York State | 3,270 | 2,952 | 26,557 | 7,001 | 3,578 | 1,352 |
| New York City | 3,043 | 1,760 | 23,382 | 6,588 | 3,000 | 1,244 |
| Rest of State | 227 | 1,192 | 3,175 | 413 | 578 | 108 |
| Albany | 2 | 8 | 67 | 24 | 29 | 6 |
| Allegany | 0 | 0 | 10 | 1 | 3 | 0 |
| Broome Cattaraugus | 11 0 | 46 1 | 83 1 | 2 0 | 6 0 | 2 0 |
| Cayuga | 0 | 1 | 5 | 0 | 5 | 0 |
| Chautauqua | 0 0 | 7 22 | 43 20 | 3 0 | 10 | 4 0 |
| Chemung Chenango | 0 | 0 | 20 5 | 0 | 5 2 | 1 |
| Clinton | 1 | 1 | 5 | 0 | 2 | 0 |
| Columbia Cortland | 0 0 | 7 6 | 2 1 | 0 0 | 2 1 | 0 0 |
| Delaware | 0 | 2 | 1 | 0 | 1 | 0 |
| Dutchess | 5 | 3 | 35 | 3 | 18 | 2 |
| Erie | 12 | 83 | 164 | 18 | 26 | 5 |
| Essex Franklin | 0 1 | 0 1 | 1 7 | 0 0 | 0 2 | 0 0 |
| Fulton | 1 | 0 | 12 | 0 | 2 | 0 |
| Genesee Greene | 1 0 | 2 3 | 19 6 | 1 1 | 2 6 | 0 0 |
| Hamilton | 0 | 1 | 0 | 0 | 0 | 0 |
| Herkimer | 0 | 1 | 3 | 1 | 2 | 0 |
| Jefferson Lewis | 0 0 | 8 0 | 11 1 | 0 0 | 0 1 | 1 0 |
| Livingston | 0 | 0 | 1 | 0 | 0 | 0 |
| Madison Monroe | 0 61 | 1 679 | 5 | 0 228 | 2 146 | 0 34 |
| Montgomery | 1 | 0 | 1,106 12 | 220 | 4 | 34 1 |
| Nassau | 9 | 16 | 267 | 30 | 43 | 10 |
| Niagara | 12 | 48 | 96 | 1 | 15 | 6 |
| Oneida Onondaga | 9 14 | 5 7 | 57 134 | 4 6 | 7 45 | 0 8 |
| Ontario | 0 | 0 | 3 | 0 | 0 | 0 |
| Orange Orleans | 12 0 | 14 1 | 56 12 | 11 0 | 7 0 | 0 |
| Oswego | 3 | 6 | 8 | 1 | 6 | 0 |
| Otsego | 1 | 1 | 2 | 1 | 0 | 0 |
| Putnam Rensselaer | 0 1 | 4 1 | 2 23 | 0 3 | 3 2 | 0 1 |
| Rockland | 1 | 0 | 13 | 3 | 1 | 0 |
| St.Lawrence Saratoga | 0 0 | 0 2 | 60 0 | 1 0 | 7 0 | 0 0 |
| Schenectady | 6 | 12 | 140 | 2 | 9 | 0 |
| Schoharie | 0 | 0 | 1 | 0 | 0 | 0 |
| Schuyler | 0 | 0 | 0 | 0 | 0 | 0 |
| Seneca Steuben | 0 2 | 1 3 | 4 18 | 1 1 | 0 0 | 0 1 |
| Suffolk | 14 | 118 | 418 | 30 | 110 | 17 |
| Sullivan Tioga | 0 0 | 2 1 | 9 4 | 1 0 | 2 1 | 0 0 |
| Tompkins | 1 | 5 | 4 5 | 0 2 | 0 | 0 |
| Ulster | 0 | 3 | 11 | 1 | 4 | 0 |
| Warren Washington | 0 0 | 0 2 | 2 7 | 0 0 | 1 0 | 0 0 |
| Wayne | 1 | 4 | 6 | 0 | 1 | 0 |
| Westchester | 43 | 53 | 187 | 32 | 36 | 8 |
| Wyoming Yates | 2 0 | 0 0 | 4 0 | 0 0 | 1 0 | 0 0 |
| | | - | • | - | • | - |

Table 40: Administrative Hearings - Hearings Held Family Assistance Program July 2014 - June 2015

| | r | July 20 | 014 - June 2015 | | loto d | |
|--------------------------|-------------|------------------|-----------------|--------------------------------|---------------------------------------|-----------------------------|
| | | Sanction Related | | k Activities Rel | | emptions |
| Local District | Eligibility | Drug/ Alcohol | Work General | Work Supportive Services | Disability Screening Exemptions | Other Work Exemptions |
| New York State | 1,740 | 2,355 | 23,380 | 3,718 | 3,131 | 668 |
| New York City | 1,692 | 1,914 | 22,054 | 3,612 | 2,966 | 641 |
| Rest of State | 48 | 441 | 1,326 | 106 | 165 | 27 |
| Albany | 0 | 4 | 38 | 12 | 12 | 1 |
| Allegany | 0 | 0 | 3 | 1 | 1 | 0 |
| Broome Cattaraugus | 5 0 | 14 0 | 40 1 | 0 0 | 2 0 | 1 0 |
| Cayuga | 0 | 0 | 5 | 0 | 3 | 0 |
| Chautauqua | 0 0 | 1 4 | 6 6 | 0 0 | 6 3 | 1 0 |
| Chemung Chenango | 0 | 4 0 | 2 | 0 | 3 | 0 |
| Clinton | 0 | 0 | 1 | 0 | 0 | 0 |
| Columbia | 0 | 2 | 2 | 0 | 0 | 0 |
| Cortland Delaware | 0 0 | 0 0 | 0 1 | 0 0 | 0 0 | 0 0 |
| Dutchess | 1 | 0 | 21 | 3 | 10 | 1 |
| Erie | 1 | 39 | 46 | 2 | 5 | 0 |
| Essex | 0 | 0 | 1 | 0 | 0 | 0 |
| Franklin Fulton | 0 1 | 1 0 | 3 4 | 0 0 | 0 0 | 0 0 |
| Genesee | 0 | 0 0 | 5 | 0 | 0 | 0 |
| Greene | 0 | 1 | 2 | 0 | 0 | 0 |
| Hamilton Herkimer | 0 0 | 0 0 | 0 0 | 0 0 | 0 0 | 0 0 |
| Jefferson | 0 | 3 | 7 | 0 | 0 | 1 |
| Lewis | 0 | 0 | 0 | 0 | 0 | 0 |
| Livingston Madison | 0 0 | 0 1 | 0 0 | 0 | 0 1 | 0 0 |
| Monroe | 13 | 280 | 462 | 49 | 36 | 5 |
| Montgomery | 1 | 0 | 5 | 0 | 2 | 0 |
| Nassau | 2 | 6 | 161 | 11 | 9 | 1 |
| Niagara Oneida | 1 5 | 22 2 | 30 30 | 1 2 | 5 4 | 4 0 |
| Onondaga | 4 | 2 | 66 | 2 1 | 21 | 3 |
| Ontario | 0 | 0 | 1 | 0 | 0 | 0 |
| Orange Orleans | 2 0 | 4 0 | 25 2 | 2 0 | 3 0 | 0 0 |
| Oswego | 0 | 0 | 1 | 0 | 0 | 0 |
| Otsego | 1 | 1 | 1 | 0 | 0 | 0 |
| Putnam Rensselaer | 0 0 | 0 0 | 1 7 | 0 0 | 2 1 | 0 1 |
| Rockland | 0 | 0 | 2 | 1 | 0 | 0 |
| St.Lawrence | 0 | 0 | 32 | 0 | 0 | 0 |
| Saratoga | 0 1 | 2 7 | 0 62 | 0 2 | 0 3 | 0 0 |
| Schenectady Schoharie | 0 | 0 | 02 | 0 | 0 | 0 |
| Schuyler | 0 | 0 | 0 | 0 | 0 | 0 |
| Seneca | 0 | 0 | 0 | 0 | 0 | 0 |
| Steuben | 0 2 | 0 | 4 | 0 | 0 | 0 |
| Suffolk Sullivan | 2 0 | 21 0 | 150 3 | 9 0 | 22 0 | 4 0 |
| Tioga | 0 | 0 | 0 | 0 | 0 | 0 |
| Tompkins | 0 | 0 | 1 | 1 | 0 | 0 |
| Ulster Warren | 0 0 | 0 0 | 2 1 | 0 0 | 0 0 | 0 0 |
| Washington | 0 | 2 | 2 | 0 | 0 | 0 |
| Wayne | 0 | 1 | 0 | 0 | 0 | 0 |
| Westchester Wyoming | 8 0 | 21 0 | 81 0 | 9 0 | 13 1 | 4 0 |
| Yates | 0 | 0 0 | 0 | 0 | 0 | 0 |

Table 41: Administrative Hearings - Issues Affirmed Family Assistance Program July 2014 - June 2015

| | | July 20 | 014 - June 2015 | | | |
|-------------------------|-------------|------------------|-----------------|--------------------------------|---------------------------------------|-----------------------------|
| | | Sanction Related | | k Activities Re | | emptions |
| Local District | Eligibility | Drug/ Alcohol | Work General | Work Supportive Services | Disability Screening Exemptions | Other Work Exemptions |
| New York State | 144 | 231 | 1,004 | 229 | 147 | 47 |
| New York City | 136 | 19 | 411 | 198 | 98 | 37 |
| Rest of State | 8 | 212 | 593 | 31 | 49 | 10 |
| Albany | 0 | 2 | 17 | 3 | 5 | 1 |
| Allegany | 0 | 0 | 0 | 0 | 1 | 0 |
| Broome Cattaraugus | 1 0 | 11 0 | 23 0 | 0 0 | 1 0 | 1 0 |
| Cayuga | 0 | 0 | 2 | 0 | 1 | 0 |
| Chautauqua | 0 | 1 | 1 | 0 | 2 | 1 |
| Chemung Chenango | 0 0 | 1 0 | 3 0 | 0 0 | 1 0 | 0 0 |
| Clinton | 0 | 0 | 1 | 0 | 0 | 0 |
| Columbia | 0 | 1 | 2 | 0 | 0 | 0 |
| Cortland Delaware | 0 0 | 0 0 | 0 0 | 0 0 | 0 0 | 0 0 |
| Dutchess | 0 | 0 | 17 | 1 | 3 | 0 |
| Erie | 0 | 29 | 26 | 1 | 4 | 0 |
| Essex | 0 | 0 | 1 | 0 | 0 | 0 |
| Franklin Fulton | 0 1 | 1 0 | 2 4 | 0 0 | 0 0 | 0 0 |
| Genesee | 0 | 0 | 2 | 0 | 0 | 0 |
| Greene | 0 | 1 | 1 | 0 | 0 | 0 |
| Hamilton Herkimer | 0 0 | 0 0 | 0 0 | 0 0 | 0 0 | 0 0 |
| Jefferson | 0 | 0 0 | 6 | 0 | 0 | 0 |
| Lewis | 0 | 0 | 0 | 0 | 0 | 0 |
| Livingston Madison | 0 0 | 0 1 | 0 1 | 0 0 | 0 0 | 0 0 |
| Monroe | 2 | 116 | 151 | 16 | 9 | 0 |
| Montgomery | 0 | 0 | 1 | 0 | 0 | 0 |
| Nassau | 1 | 0 | 68 | 4 | 2 | 1 |
| Niagara Oneida | 1 | 16 1 | 10 15 | 0 2 | 1 2 | 1 0 |
| Onondaga | 0 | 2 | 32 | 0 | 9 | 2 |
| Ontario | 0 1 | 0 | 1 | 0 | 0 | 0 |
| Orange Orleans | 0 | 2 0 | 12 1 | 0 0 | 0 0 | 0 0 |
| Oswego | 0 | 0 | 1 | 0 | 0 | 0 |
| Otsego Putnam | 0 0 | 0 0 | 1 0 | 0 0 | 0 1 | 0 0 |
| Rensselaer | 0 | 0 | 4 | 0 | 0 | 0 |
| Rockland | 0 | 0 | 2 | 1 | 0 | 0 |
| St.Lawrence Saratoga | 0 0 | 0 1 | 24 0 | 0 0 | 0 0 | 0 0 |
| Schenectady | 0 | 3 | 39 | 0 | 0 | 0 |
| Schoharie | 0 | 0 | 0 | 0 | 0 | 0 |
| Schuyler | 0 | 0 | 0 | 0 | 0 | 0 |
| Seneca Steuben | 0 0 | 0 0 | 0 1 | 0 0 | 0 0 | 0 0 |
| Suffolk | 0 | 10 | 89 | 2 | 4 | 1 |
| Sullivan | 0 | 0 | 2 | 0 | 0 | 0 |
| Tioga Tompkins | 0 0 | 0 0 | 0 0 | 0 0 | 0 0 | 0 0 |
| Ulster | 0 | 0 | 2 | 0 | 0 | 0 |
| Warren | 0 | 0 | 1 | 0 | 0 | 0 |
| Washington Wayne | 0 0 | 0 1 | 1 0 | 0 0 | 0 0 | 0 0 |
| Westchester | 0 | 12 | 26 | 1 | 3 | 2 |
| Wyoming | 0 | 0 | 0 | 0 | 0 | 0 |
| Yates | 0 | 0 | 0 | 0 | 0 | 0 |

Table 42: Administrative Hearings - Issues Reversed Family Assistance Program July 2014 - June 2015

| | r | July 20 | 014 - June 2015 | | | |
|-------------------------|-------------|------------------|-----------------|--------------------------------|---------------------------------------|-----------------------------|
| | | Sanction Related | VVor | k Activities Re | | emptions |
| Local District | Eligibility | Drug/ Alcohol | Work General | Work Supportive Services | Disability Screening Exemptions | Other Work Exemptions |
| New York State | 238 | 79 | 1,059 | 927 | 363 | 84 |
| New York City | 236 | 41 | 901 | 916 | 354 | 83 |
| Rest of State | 2 | 38 | 158 | 11 | 9 | 1 |
| Albany | 0 | 1 | 7 | 4 | 0 | 0 |
| Allegany | 0 | 0 | 0 | 0 | 0 | 0 |
| Broome Cattaraugus | 1 0 | 0 0 | 4 1 | 0 0 | 0 0 | 0 0 |
| Cayuga | 0 | 0 | 2 | 0 | 0 | 0 |
| Chautauqua | 0 | 0 | 2 | 0 | 1 | 0 |
| Chemung Chenango | 0 0 | 1 0 | 0 1 | 0 0 | 0 0 | 0 0 |
| Clinton | 0 | 0 | 0 | 0 | 0 | 0 |
| Columbia | 0 | 1 | 2 | 0 | 0 | 0 |
| Cortland | 0 | 0 | 0 | 0 | 0 | 0 |
| Delaware Dutchess | 0 0 | 0 0 | 1 3 | 0 2 | 0 1 | 0 0 |
| Erie | 1 | 1 | 6 | 0 | 0 | 0 |
| Essex | 0 | 0 | 0 | 0 | 0 | 0 |
| Franklin | 0 | 0 | 1 | 0 | 0 | 0 |
| Fulton Genesee | 0 | 0 | 0 | 0 | 0 | 0 |
| Greene | 0 0 | 0 0 | 0 0 | 0 0 | 0 0 | 0 0 |
| Hamilton | 0 | 0 | 0 | 0 | 0 | 0 |
| Herkimer | 0 | 0 | 0 | 0 | 0 | 0 |
| Jefferson Lewis | 0 0 | 1 0 | 1 0 | 0 0 | 0 0 | 0 0 |
| Livingston | 0 | 0 | 0 | 0 | 0 | 0 |
| Madison | 0 | 0 | 0 | 0 | 1 | 0 |
| Monroe | 0 0 | 20 | 31 3 | 3 | 2 0 | 0 |
| Montgomery Nassau | 0 | 0 0 | | 0 1 | 0 | 0 0 |
| Niagara | 0 | 0 | 4 | 0 | 0 | 0 |
| Oneida | 0 0 | 1 | 2 | 0 0 | 0 | 0 |
| Onondaga | 0 | 0 | 11 | 0 | 1 | 0 |
| Ontario Orange | 0 0 | 0 0 | 0 8 | 0 0 | 0 0 | 0 0 |
| Orleans | 0 | 0 | 0 | 0 | 0 | 0 |
| Oswego | 0 | 0 | 1 | 0 | 0 | 0 |
| Otsego Putnam | 0 0 | 1 0 | 0 0 | 0 0 | 0 0 | 0 0 |
| Rensselaer | 0 | 0 | 6 | 0 | 1 | 1 |
| Rockland | 0 | 0 | 0 | 0 | 0 | 0 |
| St.Lawrence | 0 | 0 | 4 | 0 | 0 | 0 |
| Saratoga Schenectady | 0 0 | 1 2 | 0 12 | 0 0 | 0 0 | 0 0 |
| Schoharie | 0 | 0 | 0 | 0 | 0 | 0 |
| Schuyler | 0 | 0 | ů 0 | 0 | 0 | 0 |
| Seneca | 0 | 0 | 0 | 0 | 0 | 0 |
| Steuben Suffolk | 0 0 | 0 1 | 0 7 | 0 0 | 0 2 | 0 0 |
| Sullivan | 0 | 0 | 0 | 0 | 2 | 0 |
| Tioga | 0 | 0 | 0 | 0 | 0 | 0 |
| Tompkins | 0 | 0 | 0 | 0 | 0 | 0 |
| Ulster Warren | 0 0 | 0 0 | 0 0 | 0 0 | 0 0 | 0 0 |
| Washington | 0 | 2 | 1 | 0 | 0 | 0 |
| Wayne | 0 | 0 | 0 | 0 | 0 | 0 |
| Westchester Wyoming | 0 0 | 5 0 | 18 0 | 1 0 | 0 0 | 0 0 |
| Yates | 0 | 0 | 0 | 0 | 0 | 0 |

Table 43: Administrative Hearings - Issues Withdrawn Family Assistance Program July 2014 - June 2015

| | | July 20 | 014 - June 2015 | | | |
|-------------------------|---|------------------|-----------------|------------|------------|------------|
| | Work Activities Related Sanction Related Work Exemption | | | | | emptions |
| | | Sanction Related | | Work | Disability | Other |
| | | Drug/ | Work | Supportive | Screening | Work |
| Local District | Eligibility | Alcohol | General | Services | Exemptions | Exemptions |
| New York State | 757 | 455 | 4,081 | 1,082 | 583 | 114 |
| New York City | 726 | 287 | 3,663 | 1,029 | 522 | 105 |
| Rest of State | 31 | 168 | 418 | 53 | 61 | 9 |
| Albany | 0 | 1 | 13 | 3 | 3 | 0 |
| Allegany | 0 | 0 | 1 | 0 | 0 | 0 |
| Broome | 0 | 0 | 5 | 0 | 1 | 0 |
| Cattaraugus | 0 | 0 | 0 | 0 | 0 | 0 |
| Cayuga Chautauqua | 0 0 | 0 0 | 0 1 | 0 0 | 1 3 | 0 0 |
| Chemung | 0 | 3 | 2 | 0 | 1 | 0 |
| Chenango | 0 | 0 | 0 | 0 | 0 | 0 |
| Clinton | 0 | 0 | 0 | 0 | 0 | 0 |
| Columbia Cortland | 0 | 0 0 | 0 0 | 0 0 | 0 0 | 0 0 |
| Delaware | 0 | 0 | 0 | 0 | 0 | 0 |
| Dutchess | 0 | 0 | 2 | 0 | 0 | 0 |
| Erie | 0 | 3 | 2 | 1 | 0 | 0 |
| Essex | 0 | 0 | 0 | 0 | 0 | 0 |
| Franklin | 0 | 0 | 0 | 0 | 0 | 0 |
| Fulton Genesee | 0 | 0 0 | 0 1 | 0 0 | 0 0 | 0 |
| Greene | 0 | 0 | 0 | 0 | 0 | 0 |
| Hamilton | 0 | 0 | 0 | 0 | 0 | 0 |
| Herkimer | 0 | 0 | 0 | 0 | 0 | 0 |
| Jefferson Lewis | 0 | 1 0 | 0 0 | 0 0 | 0 0 | 1 0 |
| Livingston | 0 | 0 | 0 | 0 | 0 | 0 |
| Madison | 0 | 0 | 0 | 0 | 0 | 0 |
| Monroe | 10 | 135 | 240 | 30 | 25 | 3 |
| Montgomery Nassau | 1 | 0 5 | 1 53 | 0 7 | 1 4 | 0 0 |
| | | | | | | |
| Niagara Oneida | 0 4 | 5 1 | 9 3 | 0 0 | 3 0 | 1 0 |
| Onondaga | 4 | 1 | 17 | 0 | 6 | 1 |
| Ontario | 0 | 0 | 0 | 0 | 0 | 0 |
| Orange | 1 | 0 | 5 | 1 | 2 | 0 |
| Orleans Oswego | 0 0 | 0 0 | 0 0 | 0 0 | 0 0 | 0 0 |
| Otsego | 1 | 0 | 0 | 0 | 0 | 0 |
| Putnam | 0 | 0 | 1 | 0 | 0 | 0 |
| Rensselaer | 0 | 0 | 1 | 0 | 0 | 0 |
| Rockland St.Lawrence | 0 | 0 0 | 0 1 | 0 0 | 0 0 | 0 0 |
| Saratoga | 0 | 0 | 0 | 0 | 0 | 0 |
| Schenectady | 1 | 2 | 12 | 0 | 0 | 0 |
| Schoharie | 0 | 0 | 0 | 0 | 0 | 0 |
| Schuyler | 0 | 0 | 0 | 0 | 0 | 0 |
| Seneca | 0 | 0 | 0 | 0 | 0 | 0 |
| Steuben Suffolk | 0 | 0 7 | 2 16 | 0 3 | 0 4 | 0 1 |
| Sullivan | 0 | 0 | 0 | 0 | 0 | 0 |
| Tioga | 0 | 0 | 0 | 0 | 0 | 0 |
| Tompkins | 0 | 0 | 0 | 1 | 0 | 0 |
| Ulster Warren | 0 | 0 0 | 0 0 | 0 0 | 0 0 | 0 0 |
| Washington | 0 | 0 | 0 | 0 | 0 | 0 |
| Wayne | 0 | 0 | 0 | 0 | 0 | 0 |
| Westchester | 7 | 4 | 30 | 7 | 7 | 2 |
| Wyoming Yates | 0 | 0 0 | 0 0 | 0 0 | 0 0 | 0 0 |
| I dles | U | U | U | U | U | U |

Table 44: Administrative Hearings - Agency Correct When MadeFamily Assistance ProgramJuly 2014 - June 2015

| | r | July 20 | 014 - June 2015 | | ata d | |
|------------------------|-------------|------------------|-----------------|--------------------------------|---------------------------------------|-----------------------------|
| | 1 | Sanction Related | | k Activities Re | | emptions |
| Local District | Eligibility | Drug/ Alcohol | Work General | Work Supportive Services | Disability Screening Exemptions | Other Work Exemptions |
| New York State | 43 | 38 | 303 | 13 | 26 | 3 |
| New York City | 43 | 10 | 177 | 12 | 17 | 3 |
| Rest of State | 0 | 28 | 126 | 1 | 9 | 0 |
| Albany | 0 | 0 | 1 | 1 | 1 | 0 |
| Allegany | 0 | 0 | 0 | 0 | 0 | 0 |
| Broome Cattaraugus | 0 0 | 2 0 | 3 0 | 0 0 | 0 0 | 0 0 |
| Cayuga | 0 | 0 | 0 | 0 | 0 | 0 |
| Chautauqua | 0 | 0 | 1 | 0 | 0 | 0 |
| Chemung Chenango | 0 0 | 0 0 | 0 1 | 0 0 | 0 0 | 0 0 |
| Clinton | 0 | 0 | 0 | 0 | 0 | 0 |
| Columbia | 0 | 0 | 0 | 0 | 0 | 0 |
| Cortland Delaware | 0 0 | 0 0 | 0 0 | 0 0 | 0 0 | 0 0 |
| Dutchess | 0 | 0 | 0 | 0 | 4 | 0 |
| Erie | 0 | 6 | 5 | 0 | 0 | 0 |
| Essex | 0 | 0 | 0 | 0 | 0 | 0 |
| Franklin Fulton | 0 0 | 0 0 | 0 0 | 0 0 | 0 0 | 0 0 |
| Genesee | 0 | 0 | 2 | 0 | 0 | 0 |
| Greene | 0 | 0 | 0 | 0 | 0 | 0 |
| Hamilton Herkimer | 0 0 | 0 1 | 0 | 0 0 | 0 0 | 0 0 |
| Jefferson | 0 | 0 | 0 0 | 0 | 0 | 0 |
| Lewis | 0 | 0 | 0 | 0 | 0 | 0 |
| Livingston | 0 | 0 | 0 | 0 | 0 | 0 |
| Madison Monroe | 0 0 | 0 14 | 0 46 | 0 0 | 0 0 | 0 0 |
| Montgomery | 0 | 0 | 0 | 0 | 0 | 0 |
| Nassau | 0 | 1 | 12 | 0 | 0 | 0 |
| Niagara | 0 | 1 | 6 | 0 | 0 | 0 |
| Oneida Onondaga | 0 0 | 0 0 | 2 5 | 0 0 | 0 2 | 0 0 |
| Ontario | 0 0 | Ő | 0 | Ő | 0 | 0 |
| Orange | 0 | 0 | 0 | 0 | 0 | 0 |
| Orleans Oswego | 0 0 | 0 1 | 1 0 | 0 0 | 0 0 | 0 0 |
| Otsego | 0 | 0 | 0 | 0 | 0 | 0 |
| Putnam | 0 | 0 | 0 | 0 | 1 | 0 |
| Rensselaer Rockland | 0 0 | 0 0 | 0 0 | 0 0 | 0 0 | 0 0 |
| St.Lawrence | 0 | 0 | 1 | 0 | 0 | 0 |
| Saratoga | 0 | 0 | 0 | 0 0 | 0 | 0 |
| Schenectady | 0 | 0 | 3 | - | 0 | 0 |
| Schoharie Schuyler | 0 0 | 0 0 | 0 0 | 0 0 | 0 0 | 0 0 |
| Seneca | 0 | 0 | 0 | 0 | 0 | 0 |
| Steuben | 0 | 0 | 1 | 0 | 0 | 0 |
| Suffolk Sullivan | 0 0 | 1 0 | 20 0 | 0 0 | 0 0 | 0 0 |
| Tioga | 0 | 0 | 0 | 0 | 0 | 0 |
| Tompkins | 0 | 0 | 0 | 0 | 0 | 0 |
| Ulster Warren | 0 0 | 0 0 | 0 0 | 0 0 | 0 0 | 0 0 |
| Washington | 0 | 0 | 0 | 0 | 0 | 0 |
| Wayne | 0 | 0 | 0 | 0 | 0 | 0 |
| Westchester Wyoming | 0 0 | 1 0 | 16 0 | 0 0 | 0 1 | 0 0 |
| Yates | 0 | 0 | 0 | 0 | 0 | 0 |

Table 45: Administrative Hearings - Agency Settled Family Assistance Program July 2014 - June 2015

| | r | July 20 | 014 - June 2015 | | | |
|-------------------------|-------------|------------------|-----------------|--------------------------------|---------------------------------------|-----------------------------|
| | | Sanction Related | | k Activities Re | | emptions |
| Local District | Eligibility | Drug/ Alcohol | Work General | Work Supportive Services | Disability Screening Exemptions | Other Work Exemptions |
| New York State | 497 | 1,545 | 16,458 | 767 | 1,705 | 108 |
| New York City | 497 | 1,543 | 16,449 | 766 | 1,700 | 108 |
| Rest of State | 0 | 2 | 9 | 1 | 5 | 0 |
| Albany | 0 | 0 | 0 | 0 | 0 | 0 |
| Allegany | 0 | 0 | 0 | 0 | 0 | 0 |
| Broome Cattaraugus | 0 0 | 0 0 | 0 0 | 0 0 | 0 0 | 0 0 |
| Cayuga | 0 | 0 | 0 | 0 | 0 | 0 |
| Chautauqua | 0 | 0 | 0 | 0 | 0 | 0 |
| Chemung Chenango | 0 0 | 0 0 | 0 0 | 0 0 | 0 0 | 0 0 |
| Clinton | 0 | 0 | 0 | 0 | 0 | 0 |
| Columbia | 0 | 0 | 0 | 0 | 0 | 0 |
| Cortland | 0 | 0 | 0 | 0 | 0 | 0 |
| Delaware Dutchess | 0 0 | 0 0 | 0 0 | 0 0 | 0 0 | 0 0 |
| Erie | 0 | 0 | 0 | 0 | 0 | 0 |
| Essex | 0 | 0 | 0 | 0 | 0 | 0 |
| Franklin | 0 | 0 | 0 | 0 | 0 | 0 |
| Fulton | 0 | 0 | 0 | 0 | 0 | 0 |
| Genesee Greene | 0 0 | 0 0 | 0 0 | 0 0 | 0 0 | 0 0 |
| Hamilton | 0 | 0 0 | 0 | 0 | 0 | 0 |
| Herkimer | 0 | 0 | 0 | 0 | 0 | 0 |
| Jefferson Lewis | 0 0 | 0 0 | 0 0 | 0 0 | 0 0 | 0 0 |
| Livingston | 0 | 0 | 0 | 0 | 0 | 0 |
| Madison | 0 | 0 | 0 | 0 | 0 | 0 |
| Monroe | 0 0 | 0 0 | 0 0 | 0 | 0 0 | 0 0 |
| Montgomery Nassau | 0 | 0 | 0 | 0 0 | 0 | 0 |
| Niagara | 0 | 0 | 0 | 0 | 0 | 0 |
| Oneida | 0 | 0 | 0 | 0 | 0 | 0 |
| Onondaga | 0 | 0 | 0 | 0 | 0 | 0 |
| Ontario Orange | 0 0 | 0 0 | 0 0 | 0 0 | 0 0 | 0 0 |
| Orleans | 0 | 0 | 0 | 0 | 0 | 0 |
| Oswego | 0 | 0 | 0 | 0 | 0 | 0 |
| Otsego Putnam | 0 0 | 0 0 | 0 0 | 0 0 | 0 0 | 0 0 |
| Rensselaer | 0 | 0 | 0 | 0 | 0 | 0 |
| Rockland | 0 | 0 | 0 | 0 | 0 | 0 |
| St.Lawrence Saratoga | 0 | 0 | 0 0 | 0 0 | 0 0 | 0 |
| Schenectady | 0 0 | 0 0 | 0 | 0 | 0 | 0 0 |
| Schoharie | 0 | 0 | 0 | 0 | 0 | 0 |
| Schuyler | 0 | 0 | 0 | 0 | 0 | 0 |
| Seneca | 0 | 0 | 0 | 0 | 0 | 0 |
| Steuben Suffolk | 0 0 | 0 2 | 0 9 | 0 | 0 5 | 0 0 |
| Sullivan | 0 | 2 | 9 | 0 | 5 0 | 0 |
| Tioga | 0 | 0 | 0 | 0 | 0 | 0 |
| Tompkins | 0 | 0 | 0 | 0 | 0 | 0 |
| Ulster Warren | 0 0 | 0 0 | 0 0 | 0 0 | 0 0 | 0 0 |
| Washington | 0 | 0 | 0 | 0 | 0 | 0 |
| Wayne | 0 | 0 | 0 | 0 | 0 | 0 |
| Westchester Wyoming | 0 0 | 0 0 | 0 0 | 0 0 | 0 0 | 0 0 |
| Yates | 0 | 0 | 0 | 0 | 0 | 0 |

Table 46: Administrative Hearings - Other Disposition Family Assistance Program July 2014 - June 2015

| | | July 20 | 14 - June 2015 | | | | |
|-------------------------|-------------|------------------|---|--------------------------------|---------------------------------------|-----------------------------|--|
| | | Sanction Related | Work Activities Related ction Related Work Exemptions | | | | |
| Local District | Eligibility | Drug/ Alcohol | Work General | Work Supportive Services | Disability Screening Exemptions | Other Work Exemptions | |
| New York State | 60 | 21 | 649 | 676 | 362 | 318 | |
| New York City | 56 | 12 | 588 | 663 | 334 | 311 | |
| Rest of State | 4 | 9 | 61 | 13 | 28 | 7 | |
| Albany | 0 | 0 | 2 | 2 | 2 | 0 | |
| Allegany Broome | 0 1 | 0 1 | 1 3 | 1 0 | 0 0 | 0 0 | |
| Cattaraugus | 0 | 0 | 0 | 0 | 0 | 0 | |
| Cayuga | 0 0 | 0 0 | 1 1 | 0 0 | 1 0 | 0 | |
| Chautauqua Chemung | 0 | 0 | 0 | 0 | 0 | 0 0 | |
| Chenango | 0 | 0 | 0 | 0 | 0 | 0 | |
| Clinton Columbia | 0 0 | 0 0 | 0 0 | 0 0 | 0 0 | 0 0 | |
| Cortland | 0 | 0 | 0 | 0 | 0 | 0 | |
| Delaware | 0 | 0 | 0 | 0 | 0 | 0 | |
| Dutchess Erie | 1 0 | 0 1 | 2 7 | 0 0 | 1 0 | 0 0 | |
| Essex | 0 | 0 | 0 | 0 | 0 | 0 | |
| Franklin | 0 | 0 | 0 | 0 | 0 | 0 | |
| Fulton Genesee | 0 0 | 0 0 | 0 0 | 0 0 | 0 0 | 0 0 | |
| Greene | 0 | Ő | 1 | 0 | 0 | 0 | |
| Hamilton Herkimer | 0 0 | 0 0 | 0 0 | 0 0 | 0 0 | 0 | |
| Jefferson | 0 | 0 | 1 | 0 | 0 | 0 0 | |
| Lewis | 0 | 0 | 0 | 0 | 0 | 0 | |
| Livingston Madison | 0 0 | 0 0 | 0 0 | 0 0 | 0 0 | 0 1 | |
| Monroe | 0 | 5 | 9 | 5 | 1 | 2 | |
| Montgomery Nassau | 0 0 | 0 0 | 0 7 | 0 0 | 1 4 | 0 0 | |
| Niagara | 0 | 0 | 0 | 0 | 4 | 2 | |
| Oneida | 0 | 0 | 2 | 0 | 2 | 0 | |
| Onondaga | 0 | 0 | 4 | 1 | 4 | 1 | |
| Ontario Orange | 0 0 | 0 0 | 0 3 | 0 0 | 0 1 | 0 0 | |
| Orleans | 0 | 0 | 0 | 0 | 0 | 0 | |
| Oswego Otsego | 0 0 | 0 0 | 0 0 | 0 0 | 0 0 | 0 0 | |
| Putnam | 0 | 0 | 0 | 0 | 0 | 0 | |
| Rensselaer | 0 | 0 | 0 | 0 | 0 | 0 | |
| Rockland St.Lawrence | 0 0 | 0 0 | 0 0 | 0 0 | 0 0 | 0 0 | |
| Saratoga | 0 | 0 | 0 | 0 | 0 | 0 | |
| Schenectady | 0 | 0 | 4 | 2 | 3 | 0 | |
| Schoharie Schuyler | 0 0 | 0 0 | 0 0 | 0 0 | 0 0 | 0 0 | |
| Seneca | 0 | 0 | 0 | 0 | 0 | 0 | |
| Steuben | 0 1 | 0 | 0 | 0 | 0 | 0 | |
| Suffolk Sullivan | 0 | 0 0 | 7 1 | 2 0 | 6 0 | 1 0 | |
| Tioga | 0 | 0 | 0 | 0 | 0 | 0 | |
| Tompkins Ulster | 0 0 | 0 0 | 0 0 | 0 0 | 0 0 | 0 0 | |
| Warren | 0 | 0 | 0 | 0 | 0 | 0 | |
| Washington | 0 | 0 | 0 | 0 | 0 | 0 | |
| Wayne Westchester | 0 1 | 0 2 | 0 5 | 0 0 | 0 1 | 0 0 | |
| Wyoming | 0 | 0 | 0 | 0 | 0 | 0 | |
| Yates | 0 | 0 | 0 | 0 | 0 | 0 | |

Table 47: Administrative Hearings - Hearings Requested Safety Net Assistance Program July 2014 - June 2015

| | r | July 20 |)14 - June 2015 | | | |
|-----------------------|-------------|------------------|-----------------|--------------------------------|---------------------------------------|-----------------------------|
| | | Sanction Related | Wor | k Activities Rel | ated Work Ex | omotions |
| Local District | Eligibility | Drug/ Alcohol | Work General | Work Supportive Services | Disability Screening Exemptions | Other Work Exemptions |
| New York State | 332 | 3,243 | 12,721 | 519 | 4,562 | 616 |
| New York City | 278 | 2,860 | 10,636 | 490 | 3,946 | 583 |
| Rest of State | 54 | 383 | 2,085 | 29 | 616 | 33 |
| Albany | 1 | 23 | 69 | 2 | 19 | 1 |
| Allegany | 0 | 0 | 0 | 0 | 0 | 0 |
| Broome | 5 | 2 | 31 | 0 | 4 | 0 |
| Cattaraugus Cayuga | 0 0 | 1 0 | 6 2 | 0 0 | 3 3 | 0 0 |
| Chautauqua | 0 0 | 0 0 | 25 | Ő | 12 | 1 |
| Chemung | 1 | 5 | 16 | 0 | 2 | 0 |
| Chenango Clinton | 0 0 | 0 0 | 5 8 | 0 0 | 1 2 | 0 0 |
| Columbia | 0 | 3 | 13 | 1 | 3 | 0 |
| Cortland | 0 | 1 | 7 | 0 | 2 | 0 |
| Delaware | 0 | 0 | 4 | 0 | 1 | 0 |
| Dutchess Erie | 1 2 | 3 25 | 47 75 | 0 1 | 22 27 | 2 1 |
| Essex | 0 | 0 | 5 | 0 | 0 | 0 |
| Franklin | 0 | 0 | 5 | 0 | 3 | 0 |
| Fulton | 0 | 2 | 8 | 0 | 3 | 0 |
| Genesee Greene | 0 0 | 2 5 | 6 6 | 0 0 | 1 | 0 0 |
| Hamilton | 0 | 0 | 0 | 0 | 0 | 0 |
| Herkimer | 0 | 0 | 4 | 0 | 0 | 0 |
| Jefferson | 0 | 3 | 19 | 0 | 2 | 0 |
| Lewis Livingston | 0 0 | 0 0 | 0 3 | 0 0 | 0 1 | 0 0 |
| Madison | 0 | 0 | 5 | 0 0 | 0 | 0 |
| Monroe | 15 | 182 | 591 | 13 | 152 | 8 |
| Montgomery Nassau | 0 1 | 2 11 | 7 251 | 0 4 | 4 74 | 0 6 |
| | | | 231 | | | |
| Niagara Oneida | 4 | 25 3 | 34 53 | 0 1 | 16 7 | 2 1 |
| Onondaga | 10 | 2 | 88 | 0 | 38 | 1 |
| Ontario | 0 | 3 | 8 | 0 | 2 | 0 |
| Orange Orleans | 0 0 | 6 1 | 38 5 | 1 0 | 16 2 | 1 0 |
| Oswego | 1 | 4 | 8 | 0 0 | 13 | 0 |
| Otsego | 1 | 0 | 10 | 0 | 1 | 0 |
| Putnam Rensselaer | 0 0 | 0 1 | 6 7 | 0 0 | 5 0 | 0 0 |
| Rockland | 1 | 0 | 8 | 1 | 4 | 0 |
| St.Lawrence | 0 | 0 | 27 | 0 | 9 | 1 |
| Saratoga | 0 3 | 0 6 | 5 86 | 0 0 | 4 8 | 0 0 |
| Schenectady | _ | | | - | | |
| Schoharie Schuyler | 0 0 | 0 1 | 4 1 | 0 0 | 1 | 0 0 |
| Seneca | 0 | 0 | 2 | 0 0 | 0 | 0 0 |
| Steuben | 0 | 0 | 5 | 0 | 1 | 0 |
| Suffolk Sullivan | 2 0 | 25 2 | 329 10 | 4 0 | 111 7 | 8 0 |
| Tioga | 0 | 2 1 | 10 | 0 | 7 0 | 0 |
| Tompkins | 0 | 0 | 5 | 0 | 1 | 0 |
| Ulster | 0 | 4 | 5 | 0 | 1 | 0 |
| Warren Washington | 0 1 | 2 2 | 5 8 | 0 0 | 0 0 | 0 0 |
| Wayne | 0 | 2 1 | o 1 | 0 | 1 | 0 |
| Westchester | 4 | 24 | 103 | 1 | 23 | 0 |
| Wyoming | 0 | 0 | 2 | 0 | 2 | 0 |
| Yates | 0 | 0 | 2 | 0 | 0 | 0 |

Table 48: Administrative Hearings - Hearings Held Safety Net Assistance Program July 2014 - June 2015

| | | July 20 | 14 - June 2015 | k Activities Rel | atad | |
|------------------------|-------------|------------------|-----------------|--------------------------------|---------------------------------------|-----------------------------|
| | | Sanction Related | VVOI | K ACIIVILIES REI | | emptions |
| Local District | Eligibility | Drug/ Alcohol | Work General | Work Supportive Services | Disability Screening Exemptions | Other Work Exemptions |
| New York State | 204 | 3,169 | 11,481 | 312 | 4,313 | 307 |
| New York City | 185 | 3,052 | 10,513 | 297 | 4,099 | 299 |
| Rest of State | 19 | 117 | 968 | 15 | 214 | 8 |
| Albany | 0 | 10 | 33 | 2 | 15 | 0 |
| Allegany | 0 | 0 | 0 | 0 | 1 | 0 |
| Broome Cattaraugus | 2 0 | 0 1 | 13 2 | 0 0 | 3 1 | 0 0 |
| Cayuga | 0 | 0 | 2 | 0 | 1 | 0 |
| Chautauqua Chemung | 0 0 | 0 1 | 5 4 | 0 0 | 3 1 | 0 0 |
| Chenango | 0 | 0 | 4 | 0 | 0 | 0 |
| Clinton | 0 | 0 | 0 | 0 | 2 | 0 |
| Columbia Cortland | 0 0 | 3 0 | 7 2 | 1 0 | 1 0 | 0 0 |
| Delaware | 0 | 0 | 3 | 0 | 1 | 0 |
| Dutchess | 1 | 0 | 29 | 0 | 16 | 0 |
| Erie | 0 | 3 | 19 | 1 | 4 | 0 |
| Essex Franklin | 0 0 | 0 0 | 2 4 | 0 0 | 0 0 | 0 0 |
| Fulton | 0 | 0 | 3 | 0 | 1 | 0 |
| Genesee | 0 | 2 | 3 | 0 | 0 | 0 |
| Greene Hamilton | 0 0 | 1 0 | 3 0 | 0 0 | 0 0 | 0 0 |
| Herkimer | 0 | 0 | 1 | 0 | 0 | 0 |
| Jefferson | 0 | 0 | 7 | 0 | 0 | 0 |
| Lewis Livingston | 0 0 | 0 0 | 0 1 | 0 0 | 0 0 | 0 0 |
| Madison | 0 | 0 | 0 | 0 | 0 | 0 |
| Monroe Montgomery | 3 0 | 59 0 | 299 4 | 2 0 | 41 2 | 2 0 |
| Nassau | 0 | 5 | 144 | 2 | 18 | 1 |
| Niagara | 0 | 7 | 11 | 0 | 5 | 0 |
| Oneida | 1 | 2 | 24 | 1 | 2 | 0 |
| Onondaga Ontario | 6 0 | 2 0 | 50 5 | 0 0 | 19 0 | 2 0 |
| Orange | 0 | 4 | 17 | 1 | 6 | 0 |
| Orleans | 0 | 0 | 0 | 0 | 1 | 0 |
| Oswego Otsego | 0 | 0 0 | 1 4 | 0 0 | 0 0 | 0 0 |
| Putnam | 0 | 1 | 1 | 0 | 2 | 0 |
| Rensselaer Rockland | 0 1 | 0 0 | 3 6 | 0 0 | 0 0 | 0 0 |
| St.Lawrence | 0 | 0 | 23 | 0 | 5 | 1 |
| Saratoga | 0 | 1 | 5 | 0 | 3 | 0 |
| Schenectady | 2 | 2 | 47 | 0 | 5 | 0 |
| Schoharie Schuyler | 0 | 0 0 | 1 | 0 0 | 0 1 | 0 0 |
| Seneca | 0 | 0 | 0 | 0 | 0 | 0 |
| Steuben | 0 | 0 | 2 | 0 | 0 | 0 |
| Suffolk Sullivan | 0 0 | 6 0 | 104 5 | 4 0 | 40 2 | 1 0 |
| Tioga | 0 | 0 | 0 | 0 | 0 | 0 |
| Tompkins | 0 | 0 | 2 | 0 | 0 | 0 |
| Ulster Warren | 0 0 | 0 0 | 0 1 | 0 0 | 0 0 | 0 0 |
| Washington | 1 | 0 | 0 | 0 | 0 | 0 |
| Wayne | 0 | 0 | 0 | 0 | 0 | 0 |
| Westchester Wyoming | 2 0 | 7 0 | 61 0 | 1 0 | 12 0 | 1 0 |
| Yates | 0 | 0 | 0 | 0 | 0 | 0 |

Table 49: Administrative Hearings - Issues Affirmed Safety Net Assistance Program July 2014 - June 2015

| | | July 20 | 014 - June 2015 | | | |
|------------------------|-------------|------------------|-----------------|--------------------------------|---------------------------------------|-----------------------------|
| | I | Sanction Related | Wor | k Activities Re | | emptions |
| Local District | Eligibility | Drug/ Alcohol | Work General | Work Supportive Services | Disability Screening Exemptions | Other Work Exemptions |
| New York State | 14 | 92 | 635 | 25 | 261 | 30 |
| New York City | 8 | 37 | 203 | 23 | 178 | 28 |
| Rest of State | 6 | 55 | 432 | 2 | 83 | 2 |
| Albany | 0 | 5 | 20 | 0 | 6 | 0 |
| Allegany | 0 | 0 | 0 | 0 | 0 | 0 |
| Broome Cattaraugus | 1 0 | 0 0 | 8 1 | 0 0 | 2 0 | 0 0 |
| Cayuga | 0 | 0 | 1 | 0 | 1 | 0 |
| Chautauqua | 0 | 0 | 1 | 0 | 1 | 0 |
| Chemung Chenango | 0 0 | 0 0 | 0 4 | 0 0 | 0 0 | 0 0 |
| Clinton | 0 | 0 | 4 | 0 | 2 | 0 |
| Columbia | 0 | 2 | 3 | 0 | 0 | 1 |
| Cortland | 0 | 0 | 0 | 0 | 0 | 0 |
| Delaware Dutchess | 0 0 | 0 0 | 2 15 | 0 0 | 1 7 | 0 0 |
| Erie | 0 | 3 | 14 | 0 | 2 | 0 |
| Essex | 0 | 0 | 1 | 0 | 0 | 0 |
| Franklin | 0 | 0 | 4 | 0 | 0 | 0 |
| Fulton Genesee | 0 0 | 0 2 | 1 3 | 0 0 | 0 0 | 0 0 |
| Greene | 0 | 1 | 0 | 0 | 0 | 0 |
| Hamilton | 0 | 0 | 0 | 0 | 0 | 0 |
| Herkimer Jefferson | 0 0 | 0 0 | 1 5 | 0 0 | 0 0 | 0 0 |
| Lewis | 0 | 0 | 0 | 0 | 0 | 0 |
| Livingston | 0 | 0 | 0 | 0 | 0 | 0 |
| Madison Monroe | 0 0 | 0 24 | 0 91 | 0 0 | 0 7 | 0 |
| Montgomery | 0 | 24 | 0 | 0 | 1 | 0 0 |
| Nassau | 0 | 1 | 74 | 0 | 7 | 0 |
| Niagara | 0 | 4 | 5 | 0 | 4 | 0 |
| Oneida | 1 | 1 | 10 | 1 | 2 | 0 |
| Onondaga Ontario | 2 0 | 1 0 | 29 4 | 0 0 | 13 0 | 1 0 |
| Orange | 0 | 3 | 8 | 0 | 2 | 0 |
| Orleans | 0 | 0 | 0 | 0 | 0 | 0 |
| Oswego Otsego | 0 0 | 0 0 | 1 5 | 0 0 | 0 0 | 0 0 |
| Putnam | 0 | 1 | 0 | 0 | 0 | 0 |
| Rensselaer Rockland | 0 1 | 1 0 | 3 4 | 0 | 0 0 | 0 0 |
| St.Lawrence | 0 | 0 | 4 10 | 0 0 | 2 | 0 |
| Saratoga | 0 | 2 | 3 | 0 | 1 | 0 |
| Schenectady | 1 | 0 | 24 | 0 | 1 | 0 |
| Schoharie | 0 | 0 | 0 | 0 | 0 | 0 |
| Schuyler Seneca | 0 0 | 0 0 | 0 0 | 0 0 | 0 0 | 0 0 |
| Steuben | 0 | 0 | 0 | 0 | 0 | 0 |
| Suffolk | 0 | 4 | 58 | 1 | 14 | 0 |
| Sullivan Tioga | 0 0 | 0 0 | 0 0 | 0 0 | 0 0 | 0 0 |
| Tompkins | 0 | 0 | 1 | 0 | 0 | 0 |
| Ulster | 0 | 0 | 0 | 0 | 0 | 0 |
| Warren Washington | 0 0 | 0 0 | 1 0 | 0 0 | 0 0 | 0 0 |
| Wayne | 0 | 0 | 0 | 0 | 0 | 0 |
| Westchester | 0 | 0 | 17 | 0 | 7 | 0 |
| Wyoming Yates | 0 0 | 0 0 | 0 0 | 0 0 | 0 0 | 0 0 |
| 1 0165 | U | U | U | U | U | U |

Table 50: Administrative Hearings - Issues Reversed Safety Net Assistance Program July 2014 - June 2015

| | | July 20 | 014 - June 2015 | | - +l | | |
|-------------------------|-------------|------------------|-----------------|--|---------------------------------------|-----------------------------|--|
| | | Sanction Related | | ork Activities Related Work Exemptions | | | |
| Local District | Eligibility | Drug/ Alcohol | Work General | Work Supportive Services | Disability Screening Exemptions | Other Work Exemptions | |
| New York State | 34 | 100 | 541 | 79 | | 42 | |
| New York City | 33 | 90 | 433 | 76 | 553 | 42 | |
| Rest of State | 1 | 10 | 108 | 3 | 16 | 0 | |
| Albany | 0 | 1 | 3 | 0 | 1 | 0 | |
| Allegany | 0 | 0 | 0 | 0 | 0 | 0 | |
| Broome Cattaraugus | 0 0 | 0 1 | 0 0 | 0 0 | 0 0 | 0 0 | |
| Cayuga | 0 | 0 | 3 | 0 | 0 | 0 | |
| Chautauqua | 0 | 0 | 1 | 0 | 0 | 0 | |
| Chemung Chenango | 0 0 | 0 0 | 0 0 | 0 0 | 0 0 | 0 0 | |
| Clinton | 0 | 0 | 0 | 0 | 0 | 0 | |
| Columbia Cortland | 0 0 | 1 0 | 1 0 | 0 0 | 0 0 | 0 0 | |
| Delaware | 0 | 0 | 1 | 0 | 0 | 0 | |
| Dutchess | 0 | 0 | 6 | 0 | 4 | 0 | |
| Erie | 0 | 0 | 1 | 0 | 0 | 0 | |
| Essex Franklin | 0 0 | 0 0 | 0 0 | 0 0 | 0 0 | 0 0 | |
| Fulton | 0 | 0 | 1 | 0 | 0 | 0 | |
| Genesee Greene | 0 0 | 0 0 | 0 3 | 0 0 | 0 0 | 0 0 | |
| Hamilton | 0 | 0 | 0 | 0 | 0 | 0 | |
| Herkimer | 0 | 0 | 0 | 0 | 0 | 0 | |
| Jefferson Lewis | 0 0 | 0 0 | 1 0 | 0 0 | 0 0 | 0 0 | |
| Livingston | 0 | 0 | 0 | 0 | 0 | 0 | |
| Madison | 0 | 0 | 0 | 0 | 0 | 0 | |
| Monroe Montgomery | 0 0 | 2 0 | 30 3 | 1 0 | 1 0 | 0 0 | |
| Nassau | 0 | 0 | 9 | 0 | 0 | 0 | |
| Niagara | 0 | 1 | 3 | 0 | 0 | 0 | |
| Oneida Onondaga | 0 0 | 0 0 | 1 8 | 0 0 | 1 2 | 0 0 | |
| Ontario | 0 | Ő | 0 | 0 | 0 | 0 | |
| Orange Orleans | 0 | 1 0 | 4 | 0 | 0 | 0 | |
| Oswego | 0 0 | 0 | 0 0 | 0 0 | 0 0 | 0 0 | |
| Otsego | 0 | 0 | 0 | 0 | 0 | 0 | |
| Putnam Rensselaer | 0 0 | 0 0 | 1 0 | 0 0 | 0 0 | 0 0 | |
| Rockland | 0 | 0 0 | 1 | 0 | 0 | 0 | |
| St.Lawrence | 0 0 | 0 0 | 3 1 | 0 0 | 1 0 | 0 | |
| Saratoga Schenectady | 0 | 1 | 5 | 0 | 2 | 0 0 | |
| Schoharie | 0 | 0 | 1 | 0 | 0 | 0 | |
| Schuyler | 0 | 0 | 0 | 0 | 0 | 0 | |
| Seneca Steuben | 0 0 | 0 0 | 0 1 | 0 0 | 0 0 | 0 0 | |
| Suffolk | 0 | 1 | 5 | 2 | 2 | 0 | |
| Sullivan | 0 | 0 | 0 | 0 0 | 0 | 0 | |
| Tioga Tompkins | 0 0 | 0 0 | 0 0 | 0 | 0 0 | 0 0 | |
| Ulster | 0 | 0 | 0 | 0 | 0 | 0 | |
| Warren Washington | 0 1 | 0 0 | 0 0 | 0 0 | 0 0 | 0 0 | |
| Wayne | 0 | 0 | 0 | 0 | 0 | 0 | |
| Westchester | 0 | 1 | 11 | 0 | 2 | 0 | |
| Wyoming Yates | 0 0 | 0 0 | 0 0 | 0 0 | 0 0 | 0 0 | |
| | 9 | Č – | <u> </u> | Ť | | | |

Table 51: Administrative Hearings - Issues Withdrawn Safety Net Assistance Program July 2014 - June 2015

| | r | July 20 | 014 - June 2015 Wor | Activities Rel | ated | |
|-------------------------|----------------------------|------------------|------------------------|--------------------------------|---------------------------------------|-----------------------------|
| | Sanction Related Work Exer | | | | | emptions |
| Local District | Eligibility | Drug/ Alcohol | Work General | Work Supportive Services | Disability Screening Exemptions | Other Work Exemptions |
| New York State | 85 | 640 | 1,990 | 75 | 889 | 62 |
| New York City | 78 | 597 | 1,693 | 70 | 816 | 58 |
| Rest of State | 7 | 43 | 297 | 5 | 73 | 4 |
| Albany | 0 | 3 | 7 | 1 | 2 | 0 |
| Allegany Broome | 0 0 | 0 0 | 0 3 | 0 0 | 0 0 | 0 0 |
| Cattaraugus | 0 | ů 0 | 1 | 0 | 1 | 0 |
| Cayuga | 0 | 0 | 0 | 0 | 0 | 0 |
| Chautauqua Chemung | 0 0 | 0 1 | 2 3 | 0 0 | 2 1 | 0 0 |
| Chenango | 0 | 0 | 0 | 0 | 0 | 0 |
| Clinton Columbia | 0 0 | 0 0 | 0 2 | 0 1 | 0 1 | 0 0 |
| Cortland | 0 | 0 | 0 | 0 | 0 | 0 |
| Delaware | 0 | 0 | 0 | 0 | 0 | 0 |
| Dutchess Erie | 0 0 | 0 0 | 1 0 | 0 0 | 0 0 | 0 0 |
| Essex | 0 | 0 | 0 | 0 | 0 | 0 |
| Franklin | 0 | 0 | 0 | 0 | 0 | 0 |
| Fulton | 0 | 0 | 0 | 0 | 0 | 0 |
| Genesee Greene | 0 0 | 0 0 | 0 0 | 0 0 | 0 0 | 0 0 |
| Hamilton | 0 | 0 | 0 | 0 | 0 | 0 |
| Herkimer Jefferson | 0 0 | 0 0 | 0 0 | 0 0 | 0 0 | 0 0 |
| Lewis | 0 | 0 | 0 | 0 | 0 | 0 |
| Livingston | 0 | 0 | 1 | 0 | 0 | 0 |
| Madison Monroe | 0 1 | 0 28 | 0 141 | 0 1 | 0 33 | 0 2 |
| Montgomery | 0 | 0 | 1 | 0 | 0 | 0 |
| Nassau | 0 | 4 | 41 | 2 | 7 | 1 |
| Niagara | 0 | 1 | 3 | 0 | 1 | 0 |
| Oneida Onondaga | 0 4 | 1 1 | 10 15 | 0 0 | 0 9 | 0 0 |
| Ontario | 0 | 0 | 0 | 0 | 0 | 0 |
| Orange Orleans | 0 0 | 0 0 | 5 0 | 0 0 | 2 1 | 0 0 |
| Oswego | 0 | 0 | 0 | 0 | 0 | 0 |
| Otsego | 0 | 0 | 0 | 0 | 0 | 0 |
| Putnam Rensselaer | 0 0 | 0 0 | 0 0 | 0 0 | 1 0 | 0 0 |
| Rockland | 0 | 0 | 0 | 0 | 0 | 0 |
| St.Lawrence Saratoga | 0 0 | 0 0 | 0 0 | 0 0 | 0 0 | 0 0 |
| Schenectady | 1 | 1 | 15 | 0 | 0 | 0 |
| Schoharie | 0 | 0 | 0 | 0 | 0 | 0 |
| Schuyler | 0 | 0 | 1 | 0 | 1 | 0 |
| Seneca Steuben | 0 0 | 0 0 | 0 1 | 0 0 | 0 0 | 0 0 |
| Suffolk | 0 | 0 | 15 | 0 | 8 | 0 |
| Sullivan | 0 | 0 | 5 | 0 | 2 | 0 |
| Tioga Tompkins | 0 0 | 0 0 | 0 1 | 0 0 | 0 0 | 0 0 |
| Ulster | 0 | 0 | 0 | 0 | 0 | 0 |
| Warren Washington | 0 0 | 0 0 | 0 0 | 0 0 | 0 0 | 0 0 |
| Wayne | 0 | 0 | 0 | 0 | 0 | 0 |
| Westchester | 1 | 3 | 23 | 0 | 1 | 1 |
| Wyoming Yates | 0 0 | 0 0 | 0 0 | 0 0 | 0 0 | 0 0 |

Table 52: Administrative Hearings - Agency Correct When MadeSafety Net Assistance ProgramJuly 2014 - June 2015

| | | July 20 | 014 - June 2015 |) k Activities Re | latad | |
|-------------------------|-------------|------------------|-----------------|--------------------------------|---------------------------------------|-----------------------------|
| | | Sanction Related | | k Activities Re | | emptions |
| Local District | Eligibility | Drug/ Alcohol | Work General | Work Supportive Services | Disability Screening Exemptions | Other Work Exemptions |
| New York State | 3 | 15 | 158 | 2 | 37 | 3 |
| New York City | 2 | 7 | 53 | 2 | 25 | 3 |
| Rest of State | 1 | 8 | 105 | 0 | 12 | 0 |
| Albany | 0 | 1 | 4 | 0 | 2 | 0 |
| Allegany | 0 | 0 | 0 | 0 | 1 | 0 |
| Broome | 0 | 0 | 1 | 0 | 0 | 0 |
| Cattaraugus Cayuga | 0 | 0 0 | 0 0 | 0 0 | 0 | 0 0 |
| Chautauqua | 0 | 0 | 2 | 0 | 0 | 0 |
| Chemung | 0 | 0 | 0 | 0 | 0 | 0 |
| Chenango Clinton | 0 | 0 0 | 0 0 | 0 0 | 0 | 0 0 |
| Columbia | 0 | 0 | 0 | 0 | 0 | 0 |
| Cortland | 0 | 0 | 0 | 0 | 0 | 0 |
| Delaware Dutchess | 0 | 0 0 | 0 1 | 0 0 | 0 | 0 0 |
| Erie | 0 | 1 | 2 | 0 | 2 | 0 |
| Essex | 0 | 0 | 0 | 0 | 0 | 0 |
| Franklin | 0 | 0 | 0 | 0 | 0 | 0 |
| Fulton | 0 | 0 | 0 | 0 | 0 | 0 |
| Genesee Greene | 0 | 0 0 | 0 0 | 0 0 | 0 0 | 0 0 |
| Hamilton | 0 | 0 | 0 | 0 | 0 | 0 |
| Herkimer | 0 | 0 | 0 | 0 | 0 | 0 |
| Jefferson Lewis | 0 | 0 0 | 1 0 | 0 0 | 0 | 0 0 |
| Livingston | 0 | 0 | 0 | 0 | 0 | 0 |
| Madison | 0 | 0 | 0 | 0 | 0 | 0 |
| Monroe Montgomery | 0 | 4 0 | 36 0 | 0 0 | 1 0 | 0 0 |
| Nassau | 0 | 0 | 11 | 0 | 0 | 0 |
| Niagara | 0 | 0 | 0 | 0 | 0 | 0 |
| Oneida | 0 | 0 | 1 | 0 | 0 | 0 |
| Onondaga Ontario | 0 0 | 1 0 | 8 2 | 0 0 | 1 0 | 0 0 |
| Orange | 0 | 0 | 1 | 0 | 1 | 0 |
| Orleans | 0 | 0 | 1 | 0 | 0 | 0 |
| Oswego Otsego | 0 | 0 0 | 1 0 | 0 0 | 0 0 | 0 0 |
| Putnam | 0 | 0 | 0 | 0 | 0 | 0 |
| Rensselaer | 0 | 0 | 0 | 0 | 0 | 0 |
| Rockland St.Lawrence | 0 | 0 | 0 | 0 0 | 0 0 | 0 0 |
| Saratoga | 0 | 0 0 | 3 2 | 0 | 1 | 0 |
| Schenectady | 0 | 0 | 3 | 0 | 0 | 0 |
| Schoharie | 0 | 0 | 0 | 0 | 0 | 0 |
| Schuyler | 0 | 0 | 0 | 0 | 0 | 0 |
| Seneca Steuben | 0 | 0 0 | 0 0 | 0 0 | 0 0 | 0 0 |
| Suffolk | 0 | 1 | 16 | 0 | 2 | 0 |
| Sullivan | 0 | 0 | 0 | 0 | 0 | 0 |
| Tioga Tompkins | 0 | 0 0 | 0 0 | 0 0 | 0 0 | 0 0 |
| Ulster | 0 | 0 | 0 | 0 | 0 | 0 |
| Warren | 0 | 0 | 0 | 0 | 0 | 0 |
| Washington Wayne | 0 | 0 0 | 0 0 | 0 0 | 0 0 | 0 0 |
| Westchester | 1 | 0 | 9 | 0 | 1 | 0 |
| Wyoming | 0 | 0 | 0 | 0 | 0 | 0 |
| Yates | 0 | 0 | 0 | 0 | 0 | 0 |

Table 53: Administrative Hearings - Agency Settled Safety Net Assistance Program July 2014 - June 2015

| | | July 20 | 014 - June 2015 | | | |
|-------------------------|-------------|------------------|-----------------|--------------------------------|---------------------------------------|-----------------------------|
| | | Sanction Related | Wor | k Activities Rel | | emptions |
| Local District | Eligibility | Drug/ Alcohol | Work General | Work Supportive Services | Disability Screening Exemptions | Other Work Exemptions |
| New York State | 53 | 2,313 | 7,880 | 39 | 2,260 | 52 |
| New York City | 53 | 2,313 | 7,875 | 38 | 2,251 | 52 |
| Rest of State | 0 | 0 | 5 | 1 | 9 | 0 |
| Albany | 0 | 0 | 0 | 0 | 0 | 0 |
| Allegany | 0 | 0 | 0 | 0 | 0 | 0 |
| Broome Cattaraugus | 0 0 | 0 0 | 0 0 | 0 0 | 0 0 | 0 0 |
| Cayuga | 0 | 0 | 0 | 0 | 0 | 0 |
| Chautauqua | 0 | 0 | 0 | 0 | 0 | 0 |
| Chemung | 0 0 | 0 0 | 0 0 | 0 0 | 0 0 | 0 0 |
| Chenango Clinton | 0 | 0 | 0 | 0 | 0 | 0 |
| Columbia | 0 | 0 0 | 0 | 0 | 0 | 0 |
| Cortland | 0 | 0 | 0 | 0 | 0 | 0 |
| Delaware Dutchess | 0 0 | 0 0 | 0 0 | 0 0 | 0 0 | 0 0 |
| Erie | 0 | 0 | 0 | 0 | 0 | 0 |
| Essex | 0 | 0 | 0 | 0 | 0 | 0 |
| Franklin | 0 | 0 | 0 | 0 | 0 | 0 |
| Fulton | 0 | 0 | 0 | 0 | 0 | 0 |
| Genesee Greene | 0 0 | 0 0 | 0 0 | 0 0 | 0 0 | 0 0 |
| Hamilton | 0 | 0 | 0 | 0 | 0 | 0 |
| Herkimer | 0 | 0 | 0 | 0 | 0 | 0 |
| Jefferson Lewis | 0 0 | 0 0 | 0 0 | 0 0 | 0 0 | 0 0 |
| Livingston | 0 | 0 | 0 | 0 | 0 | 0 |
| Madison | 0 | 0 | 0 | 0 | 0 | 0 |
| Monroe | 0 | 0 | 0 | 0 | 0 | 0 |
| Montgomery Nassau | 0 0 | 0 0 | 0 0 | 0 0 | 0 0 | 0 0 |
| Niagara | 0 | 0 | 0 | 0 | 0 | 0 |
| Oneida | 0 | 0 | 0 | 0 0 | 0 | 0 |
| Onondaga | 0 | 0 | 0 | 0 | 0 | 0 |
| Ontario Orange | 0 0 | 0 0 | 0 0 | 0 0 | 0 0 | 0 0 |
| Orleans | 0 | 0 | 0 | 0 | 0 | 0 |
| Oswego | 0 | 0 | 0 | 0 | 0 | 0 |
| Otsego Putnam | 0 0 | 0 0 | 0 0 | 0 0 | 0 0 | 0 0 |
| Rensselaer | 0 | 0 | 0 | 0 | 0 | 0 |
| Rockland | 0 | 0 | 0 | 0 | 0 | 0 |
| St.Lawrence | 0 | 0 | 0 | 0 | 0 | 0 |
| Saratoga Schenectady | 0 0 | 0 0 | 0 0 | 0 0 | 0 0 | 0 0 |
| Schoharie | 0 | 0 | 0 | 0 | 0 | 0 |
| Schuyler | 0 | 0 | 0 | 0 0 | 0 | 0 |
| Seneca | 0 | 0 | 0 | 0 | 0 | 0 |
| Steuben Suffolk | 0 0 | 0 0 | 0 5 | 0 1 | 0 9 | 0 0 |
| Sullivan | 0 | 0 | 5 0 | 0 | 0 | 0 |
| Tioga | 0 | 0 | 0 | 0 | 0 | 0 |
| Tompkins | 0 | 0 | 0 | 0 | 0 | 0 |
| Ulster Warren | 0 0 | 0 0 | 0 0 | 0 0 | 0 0 | 0 0 |
| Washington | 0 | 0 | 0 | 0 | 0 | 0 |
| Wayne | 0 | 0 | 0 | 0 | 0 | 0 |
| Westchester Wyoming | 0 0 | 0 0 | 0 0 | 0 0 | 0 0 | 0 0 |
| Yates | 0 | 0 | 0 | 0 | 0 | 0 |

Table 54: Administrative Hearings - Other Disposition Safety Net Assistance Program July 2014 - June 2015

| | | July 20 | 014 - June 2015 | | | |
|-------------------------|---|------------------|-----------------|--------------------------------|---------------------------------------|-----------------------------|
| | Work Activities Related Sanction Related Work Exemp | | | | | omotions |
| Local District | Eligibility | Drug/ Alcohol | Work General | Work Supportive Services | Disability Screening Exemptions | Other Work Exemptions |
| New York State | 10 | 41 | 347 | 83 | 373 | 130 |
| New York City | 7 | 37 | 311 | 82 | 346 | 128 |
| Rest of State | 3 | 4 | 36 | 1 | 27 | 2 |
| Albany | 1 | 0 | 1 | 0 | 4 | 0 |
| Allegany | 0 | 0 | 0 | 0 | 0 | 0 |
| Broome Cattaraugus | 0 0 | 0 0 | 0 0 | 0 0 | 0 0 | 0 0 |
| Cayuga | 0 | 0 | 0 | 0 | 0 | 0 |
| Chautauqua | 0 | 0 | 0 | 0 | 0 | 0 |
| Chemung Chenango | 0 | 0 0 | 0 0 | 0 0 | 0 0 | 0 0 |
| Clinton | 0 | 0 | 0 | 0 | 0 | 0 |
| Columbia | 0 | 0 | 1 | 0 | 0 | 0 |
| Cortland | 0 | 0 | 1 | 0 | 0 | 0 |
| Delaware Dutchess | 0 1 | 0 0 | 0 2 | 0 0 | 0 1 | 0 0 |
| Erie | 0 | 0 0 | 1 | 0 | 0 | 0 0 |
| Essex | 0 | 0 | 0 | 0 | 0 | 0 |
| Franklin | 0 | 0 | 0 | 0 | 0 | 0 |
| Fulton Genesee | 0 0 | 0 0 | 1 0 | 0 0 | 1 0 | 0 0 |
| Greene | 0 | 0 | 0 | 0 | 0 | 0 |
| Hamilton | 0 | 0 | 0 | 0 | 0 | 0 |
| Herkimer Jefferson | 0 0 | 0 0 | 0 0 | 0 0 | 0 0 | 0 0 |
| Lewis | 0 | 0 | 0 | 0 | 0 | 0 |
| Livingston | 0 | 0 | 0 | 0 | 0 | 0 |
| Madison Monroe | 0 1 | 0 | 0 | 0 | 0 3 | 0 |
| Montgomery | 0 | 2 0 | 9 0 | 0 0 | 3 1 | 0 0 |
| Nassau | 0 | 0 | 3 | 0 | 4 | 0 |
| Niagara | 0 | 0 | 0 | 0 | 0 | 0 |
| Oneida | 0 | 0 | 0 | 0 | 0 | 0 |
| Onondaga Ontario | 0 0 | 0 0 | 2 0 | 0 0 | 0 0 | 1 0 |
| Orange | 0 | 0 | 0 | 0 | 1 | 0 |
| Orleans | 0 | 0 | 0 | 0 | 0 | 0 |
| Oswego Otsego | 0 0 | 0 0 | 0 0 | 0 0 | 0 0 | 0 0 |
| Putnam | 0 | 0 | 0 | 0 | 1 | 0 |
| Rensselaer | 0 | 0 | 0 | 0 | 0 | 0 |
| Rockland St.Lawrence | 0 | 0 0 | 1 | 0 0 | 0 0 | 0 0 |
| Saratoga | 0 0 | 0 0 | 0 | 0 | 2 | 0 |
| Schenectady | 0 | 0 | 4 | 0 | 1 | 0 |
| Schoharie | 0 | 0 | 0 | 0 | 0 | 0 |
| Schuyler Seneca | 0 | 0 0 | 0 0 | 0 0 | 0 0 | 0 0 |
| Steuben | 0 | 0 | 0 | 0 | 0 | 0 |
| Suffolk | 0 | 0 | 4 | 0 | 5 | 1 |
| Sullivan Tioga | 0 0 | 0 0 | 0 0 | 0 0 | 0 0 | 0 0 |
| Tompkins | 0 | 0 | 0 | 0 | 0 | 0 |
| Ulster | 0 | 0 | 0 | 0 | 0 | 0 |
| Warren Washington | 0 0 | 0 0 | 0 0 | 0 0 | 0 0 | 0 0 |
| Wayne | 0 | 0 | 0 | 0 | 0 | 0 |
| Westchester | 0 | 2 | 5 | 1 | 3 | 0 |
| Wyoming Yates | 0 0 | 0 0 | 0 0 | 0 0 | 0 0 | 0 0 |
| 1 0100 | U | U | U | U | U | U |

Table 55: Administrative Disqualification HearingsEligibility Hearings Requested and DispositonsJuly 2014 - June 2015

| | | | July 20 | 14 - June 20' | 15 | | | |
|-----------------------|-----------------------|------------------|--------------------|--------------------|---------------------|--------------------------------|-------------------|----------------------|
| Local District | Hearings Requested | Hearings Held | Issues Affirmed | lssues Reversed | lssues Withdrawn | Agency Correct When Made | Agency Settled | Other Disposition |
| New York State | 447 | 347 | 253 | 30 | 51 | 2 | 0 | 0 |
| New York City | 221 | 173 | 103 | 17 | 41 | 0 | 0 | 0 |
| Rest of State | 226 | 174 | 150 | 13 | 10 | 2 | 0 | 0 |
| Albany | 0 | 0 | 0 | 0 | 0 | 0 | 0 | 0 |
| Allegany | 0 | 0 | 0 | 0 | 0 | 0 | 0 | 0 |
| Broome | 0 | 0 | 0 | 0 | 0 | 0 | 0 | 0 |
| Cattaraugus Cayuga | 0 3 | 0 3 | 0 4 | 0 0 | 0 0 | 0 0 | 0 0 | 0 0 |
| Chautauqua | 0 | 0 | 4 | 0 | 0 | 0 | 0 | 0 |
| Chemung | 0 | 0 | 0 | 0 | 0 | 0 | 0 | 0 |
| Chenango | 0 | 0 | 0 | 0 | 0 | 0 | 0 | 0 |
| Clinton Columbia | 0 | 0 2 | 0 1 | 0 | 0 | 0 0 | 0 0 | 0 |
| Cortland | 0 0 | 2 | 0 | 1 0 | 0 0 | 0 | 0 | 0 0 |
| Delaware | 0 | 0 | 0 | 0 | 0 | 0 | 0 | 0 |
| Dutchess | 16 | 12 | 9 | 1 | 0 | 0 | 0 | 0 |
| Erie | 40 | 30 | 20 | 0 | 8 | 2 | 0 | 0 |
| Essex Franklin | 0 | 0 | 0 | 0 | 0 | 0 | 0 | 0 |
| Fulton | 0 0 | 0 0 | 0 0 | 0 0 | 0 0 | 0 0 | 0 0 | 0 0 |
| Genesee | 0 | 0 | 0 | 0 | 0 | 0 | 0 | 0 |
| Greene | 0 | 0 | 0 | 0 | 0 | 0 | 0 | 0 |
| Hamilton | 0 | 0 | 0 | 0 | 0 | 0 | 0 | 0 |
| Herkimer Jefferson | 0 0 | 0 0 | 0 0 | 0 0 | 0 0 | 0 0 | 0 0 | 0 0 |
| Lewis | 0 | 0 | 0 | 0 | 0 | 0 | 0 | 0 |
| Livingston | 0 | 0 | 0 | 0 | 0 | 0 | 0 | 0 |
| Madison | 0 | 0 | 0 | 0 | 0 | 0 | 0 | 0 |
| Monroe | 90 | 47 | 52 | 0 | 2 | 0 | 0 | 0 |
| Montgomery Nassau | 0 0 | 0 12 | 0 12 | 0 0 | 0 0 | 0 0 | 0 0 | 0 0 |
| Niagara | 0 | 0 | 0 | 0 | 0 | 0 | 0 | 0 |
| Oneida | 0 | 0 | 0 | 0 | 0 | 0 | 0 | 0 |
| Onondaga | 51 | 45 | 31 | 8 | 0 | 0 | 0 | 0 |
| Ontario Orange | 0 3 | 0 0 | 0 0 | 0 0 | 0 0 | 0 0 | 0 0 | 0 0 |
| Orleans | 0 | 0 | 0 | 0 | 0 | 0 | 0 | 0 |
| Oswego | 1 | 3 | 3 | 0 | 0 | 0 | 0 | 0 |
| Otsego | 0 | 0 | 0 | 0 | 0 | 0 | 0 | 0 |
| Putnam Rensselaer | 0 0 | 0 0 | 0 0 | 0 0 | 0 0 | 0 0 | 0 0 | 0 0 |
| Rockland | 0 | 0 | 0 | 0 | 0 | 0 | 0 | 0 |
| St.Lawrence | 0 | 0 | 0 | 0 | 0 | 0 | 0 | 0 |
| Saratoga | 0 | 0 | 0 | 0 | 0 | 0 | 0 | 0 |
| Schenectady | 0 | 0 | 0 | 0 | 0 | 0 | 0 | 0 |
| Schoharie Schuyler | 0 0 | 0 0 | 0 0 | 0 0 | 0 0 | 0 0 | 0 0 | 0 0 |
| Seneca | 0 | 0 | 0 | 0 | 0 | 0 | 0 | 0 |
| Steuben | 0 | 0 | 0 0 | 0 | 0 | 0 | Ő | 0 |
| Suffolk | 18 | 16 | 16 | 0 | 0 | 0 | 0 | 0 |
| Sullivan | 0 | 0 | 0 | 0 | 0 | 0 | 0 | 0 |
| Tioga Tompkins | 0 0 | 0 0 | 0 0 | 0 0 | 0 0 | 0 0 | 0 0 | 0 0 |
| Ulster | 3 | 3 | 1 | 3 | 0 | 0 | 0 | 0 |
| Warren | 0 | 0 | 0 | 0 | 0 | 0 | 0 | 0 |
| Washington | 0 | 0 | 0 | 0 | 0 | 0 | 0 | 0 |
| Wayne Westchester | 0 1 | 0 1 | 0 1 | 0 0 | 0 0 | 0 | 0 0 | 0 0 |
| Wyoming | 0 | 0 | 0 | 0 | 0 | 0 | 0 | 0 |
| Yates | 0 | 0 | 0 | 0 | 0 | 0 | 0 | 0 |

Table 56: Administrative Disqualification Hearings Hearings Requested July 2014 - June 2015

| July 2014 - June 2015 Work Activities Related | | | | | | | | |
|--|-------------|------------------|-----------------|--------------------------------|---------------------------------------|-----------------------------|--|--|
| | | Sanction Related | | K ACIIVILIES RE | Work Ex | emptions | | |
| Local District | Eligibility | Drug/ Alcohol | Work General | Work Supportive Services | Disability Screening Exemptions | Other Work Exemptions | | |
| New York State | 447 | 0 | 0 | 0 | 0 | 0 | | |
| New York City | 221 | 0 | 0 | 0 | 0 | 0 | | |
| Rest of State | 226 | 0 | 0 | 0 | 0 | 0 | | |
| Albany | 0 | 0 | 0 | 0 | 0 | 0 | | |
| Allegany | 0 | 0 | 0 | 0 | 0 | 0 | | |
| Broome Cattaraugus | 0 0 | 0 0 | 0 0 | 0 0 | 0 0 | 0 0 | | |
| Cayuga | 3 | 0 | 0 | 0 | 0 | 0 | | |
| Chautauqua | 0 | 0 | 0 | 0 | 0 | 0 | | |
| Chemung Chenango | 0 0 | 0 0 | 0 0 | 0 0 | 0 0 | 0 0 | | |
| Clinton | 0 | 0 | 0 | 0 | 0 | 0 | | |
| Columbia | 0 | 0 | 0 | 0 | 0 | 0 | | |
| Cortland Delaware | 0 0 | 0 0 | 0 | 0 0 | 0 0 | 0 0 | | |
| Dutchess | 16 | 0 | 0 0 | 0 | 0 | 0 | | |
| Erie | 40 | 0 | 0 | 0 | 0 | 0 | | |
| Essex | 0 | 0 | 0 | 0 | 0 | 0 | | |
| Franklin | 0 | 0 | 0 | 0 | 0 | 0 | | |
| Fulton Genesee | 0 0 | 0 0 | 0 0 | 0 0 | 0 0 | 0 0 | | |
| Greene | 0 | 0 | 0 | Ő | 0 | 0 | | |
| Hamilton | 0 | 0 | 0 | 0 | 0 | 0 | | |
| Herkimer Jefferson | 0 0 | 0 0 | 0 0 | 0 0 | 0 0 | 0 0 | | |
| Lewis | 0 | 0 | 0 | 0 | 0 | 0 | | |
| Livingston | 0 | 0 | 0 | 0 | 0 | 0 | | |
| Madison Monroe | 0 90 | 0 0 | 0 0 | 0 0 | 0 0 | 0 0 | | |
| Montgomery | 0 | Ő | 0 | Ő | 0 | 0 | | |
| Nassau | 0 | 0 | 0 | 0 | 0 | 0 | | |
| Niagara | 0 | 0 | 0 | 0 | 0 | 0 | | |
| Oneida Onondaga | 0 51 | 0 0 | 0 0 | 0 0 | 0 0 | 0 0 | | |
| Ontario | 0 | 0 | 0 | 0 | 0 | 0 | | |
| Orange | 3 | 0 | 0 | 0 | 0 | 0 | | |
| Orleans Oswego | 0 1 | 0 0 | 0 0 | 0 0 | 0 0 | 0 0 | | |
| Otsego | 0 | 0 0 | 0 | 0 | 0 | 0 | | |
| Putnam | 0 | 0 | 0 | 0 | 0 | 0 | | |
| Rensselaer Rockland | 0 0 | 0 0 | 0 0 | 0 0 | 0 0 | 0 0 | | |
| St.Lawrence | 0 | 0 0 | 0 | 0 | 0 | 0 | | |
| Saratoga | 0 | 0 | 0 | 0 | 0 | 0 | | |
| Schenectady | 0 | 0 | 0 | 0 | 0 | 0 | | |
| Schoharie Schuyler | 0 0 | 0 0 | 0 0 | 0 0 | 0 0 | 0 0 | | |
| Seneca | 0 | 0 | 0 | 0 | 0 | 0 | | |
| Steuben | 0 | 0 | 0 | 0 | 0 | 0 | | |
| Suffolk Sullivan | 18 0 | 0 0 | 0 0 | 0 0 | 0 0 | 0 0 | | |
| Tioga | 0 | 0 | 0 | 0 | 0 | 0 | | |
| Tompkins | 0 | 0 | 0 | 0 | 0 | 0 | | |
| Ulster Warren | 3 0 | 0 0 | 0 0 | 0 0 | 0 0 | 0 0 | | |
| Washington | 0 | 0 | 0 | 0 | 0 | 0 | | |
| Wayne | 0 | 0 | 0 | 0 | 0 | 0 | | |
| Westchester Wyoming | 1 0 | 0 0 | 0 0 | 0 0 | 0 0 | 0 0 | | |
| Yates | 0 | 0 | 0 | 0 | 0 | 0 | | |

Table 57: Administrative Disqualification Hearings Hearings Held July 2014 - June 2015

| July 2014 - June 2015 Work Activities Related | | | | | | | | |
|--|-------------|------------------|---------|------------------|-----------------|------------|--|--|
| | | Sanction Related | Wor | k Activities Rel | Work Exemptions | | | |
| | | Sanction Related | | Work | Disability | Other | | |
| | | Drug/ | Work | Supportive | Screening | Work | | |
| Local District | Eligibility | Alcohol | General | Services | Exemptions | Exemptions | | |
| New York State | 347 | 0 | 0 | 0 | 0 | 0 | | |
| New York City | 173 | 0 | 0 | 0 | 0 | 0 | | |
| Rest of State | 174 | 0 | 0 | 0 | 0 | 0 | | |
| Albany | 0 | 0 | 0 | 0 | 0 | 0 | | |
| Allegany | 0 | 0 | ů 0 | 0 0 | 0 | 0 | | |
| Broome | 0 | 0 | 0 | 0 | 0 | 0 | | |
| Cattaraugus | 0 | 0 | 0 | 0 | 0 | 0 | | |
| Cayuga Chautauqua | 3 0 | 0 0 | 0 0 | 0 0 | 0 0 | 0 0 | | |
| Chemung | 0 | 0 | 0 | 0 | 0 | 0 | | |
| Chenango | 0 | 0 | 0 | 0 | 0 | 0 | | |
| Clinton | 0 | 0 | 0 | 0 | 0 | 0 | | |
| Columbia Cortland | 2 0 | 0 0 | 0 0 | 0 0 | 0 0 | 0 0 | | |
| Delaware | 0 | 0 | 0 | 0 | 0 | 0 | | |
| Dutchess | 12 | 0 | 0 | 0 | 0 | 0 | | |
| Erie | 30 | 0 | 0 | 0 | 0 | 0 | | |
| Essex | 0 | 0 | 0 | 0 | 0 | 0 | | |
| Franklin | 0 | 0 | 0 | 0 | 0 | 0 | | |
| Fulton Genesee | 0 | 0 0 | 0 0 | 0 0 | 0 0 | 0 0 | | |
| Greene | 0 | 0 | 0 | 0 | 0 | 0 | | |
| Hamilton | 0 | 0 | 0 | 0 | 0 | 0 | | |
| Herkimer | 0 | 0 | 0 | 0 | 0 | 0 | | |
| Jefferson Lewis | 0 | 0 0 | 0 0 | 0 0 | 0 0 | 0 0 | | |
| Livingston | 0 | 0 | 0 | 0 | 0 | 0 | | |
| Madison | 0 | 0 | 0 | 0 | 0 | 0 | | |
| Monroe | 47 | 0 | 0 | 0 | 0 | 0 | | |
| Montgomery Nassau | 0 12 | 0 0 | 0 0 | 0 0 | 0 0 | 0 0 | | |
| Niagara | 0 | | | - | 0 | | | |
| Oneida | 0 | 0 0 | 0 0 | 0 0 | 0 | 0 0 | | |
| Onondaga | 45 | 0 | 0 | 0 | 0 | 0 | | |
| Ontario | 0 | 0 | 0 | 0 | 0 | 0 | | |
| Orange Orleans | 0 | 0 | 0 | 0 | 0 | 0 0 | | |
| Oswego | 0 3 | 0 0 | 0 0 | 0 0 | 0 0 | 0 | | |
| Otsego | 0 | 0 | 0 | 0 | 0 | 0 | | |
| Putnam | 0 | 0 | 0 | 0 | 0 | 0 | | |
| Rensselaer Rockland | 0 0 | 0 0 | 0 0 | 0 0 | 0 0 | 0 0 | | |
| St.Lawrence | 0 | 0 | 0 | 0 | 0 | 0 | | |
| Saratoga | 0 0 | Ő | 0 0 | Ö | 0 | 0 | | |
| Schenectady | 0 | 0 | 0 | 0 | 0 | 0 | | |
| Schoharie | 0 | 0 | 0 | 0 | 0 | 0 | | |
| Schuyler | 0 | 0 | 0 | 0 | 0 | 0 | | |
| Seneca Steuben | 0 0 | 0 0 | 0 0 | 0 0 | 0 0 | 0 0 | | |
| Suffolk | 16 | 0 | 0 | 0 | 0 | 0 | | |
| Sullivan | 0 | 0 | 0 | 0 | 0 | 0 | | |
| Tioga | 0 | 0 | 0 | 0 | 0 | 0 | | |
| Tompkins Ulster | 0 3 | 0 0 | 0 0 | 0 0 | 0 0 | 0 | | |
| Warren | 3 0 | 0 | 0 | 0 | 0 | 0 0 | | |
| Washington | 0 | 0 0 | 0 0 | 0 | 0 | 0 | | |
| Wayne | 0 | 0 | 0 | 0 | 0 | 0 | | |
| Westchester | 1 | 0 | 0 | 0 | 0 | 0 | | |
| Wyoming Yates | 0 | 0 0 | 0 0 | 0 0 | 0 0 | 0 0 | | |
| | 5 | | ~ | v | Ŭ Ŭ | <u> </u> | | |

Table 58: Administrative Disqualification Hearings Issues Affirmed July 2014 - June 2015

| Work Activities Related Work Sumptions Local Districtate Eligibility Drug' Work Surcican Screening Exemptions Exemptions New York City 103 0 0 0 0 0 0 0 New York City 103 0 0 0 0 0 0 0 0 Albany 0 </th <th colspan="9">July 2014 - June 2015</th> | July 2014 - June 2015 | | | | | | | | |
|--|------------------------|-------------|------------------|---------|------------------|------------|------------|--|--|
| Local District Eligibility Drug/ Alcohol Work General Survices Disability Exemptions Disability Exemptions New York State 253 0 0 0 0 0 New York State 150 0 0 0 0 0 Allegany 0 0 0 0 0 0 0 Allegany 0 0 0 0 0 0 0 Stata 0 0 0 0 0 0 0 Gatatazagus 0 0 0 0 0 0 0 Gravitague 0 0 0 0 0 0 0 Columbia 1 0 0 0 0 0 0 Columbia 1 0 0 0 0 0 0 Columbia 1 0 0 0 0 0 0 0 <td< th=""><th></th><th></th><th>Sanction Related</th><th>Wor</th><th>k Activities Rel</th><th></th><th colspan="3"></th></td<> | | | Sanction Related | Wor | k Activities Rel | | | | |
| Drug/ Local Distric Drug/ Eligibility Work General Supportive Services Screening Exemptions Work Exemptions New York Chy 103 0 0 0 0 0 0 New York Chy 103 0 0 0 0 0 0 Rest of State 150 0 0 0 0 0 0 Allegary 0 0 0 0 0 0 0 0 Cattaraugus 0 0 0 0 0 0 0 0 0 Chandrayua 0 <td< th=""><th></th><th></th><th>Sanction Related</th><th></th><th>Work</th><th></th><th></th></td<> | | | Sanction Related | | Work | | | | |
| Local District Eligibility Alcohol General Services Exemptions Exemptions New York State 253 0 0 0 0 0 0 New York Chy 103 0 0 0 0 0 0 0 Albany 0 | | | Drug/ | Work | | | | | |
| New York City 103 0 0 0 0 0 Rest of State 150 0 0 0 0 0 Albany 0 0 0 0 0 0 0 Albergany 0 0 0 0 0 0 0 Caturaugus 0 0 0 0 0 0 0 Caturaugua 0 0 0 0 0 0 0 Chemango 0 0 0 0 0 0 0 Columbia 1 0 0 0 0 0 0 Columbia 0 0 0 0 </th <th>Local District</th> <th>Eligibility</th> <th>Alcohol</th> <th>General</th> <th>Services</th> <th>Exemptions</th> <th>Exemptions</th> | Local District | Eligibility | Alcohol | General | Services | Exemptions | Exemptions | | |
| Rest of State 150 0 0 0 0 0 Allegany 0 0 0 0 0 0 0 Broome 0 0 0 0 0 0 0 0 Caturaugus 0 | New York State | 253 | 0 | 0 | 0 | 0 | 0 | | |
| Albany 0 0 0 0 0 0 Allegary 0 0 0 0 0 0 0 Caturaugus 0 0 0 0 0 0 0 Caturauqua 0 0 0 0 0 0 0 Chenungo 0 0 0 0 0 0 0 Columbia 1 0 0 0 0 0 0 Columbia 0 0 0 0 0 0 0 Essex 0 0 0 0 0 0 0 Franklin 0 0 0 0< | New York City | 103 | 0 | 0 | 0 | 0 | 0 | | |
| Albany 0 0 0 0 0 0 Allegary 0 0 0 0 0 0 0 Caturaugus 0 0 0 0 0 0 0 Caturauqua 0 0 0 0 0 0 0 Chenungo 0 0 0 0 0 0 0 Columbia 1 0 0 0 0 0 0 Columbia 0 0 0 0 0 0 0 Essex 0 0 0 0 0 0 0 Franklin 0 0 0 0< | Rest of State | 150 | 0 | 0 | 0 | 0 | 0 | | |
| Allegray 0 0 0 0 0 0 0 Grayuga 4 0 0 0 0 0 0 Catuga 4 0 0 0 0 0 0 Chaulauqua 0 0 0 0 0 0 0 Chemung 0 0 0 0 0 0 0 Chemung 0 0 0 0 0 0 0 Columbia 1 0 0 0 0 0 0 Columbia 1 0 0 0 0 0 0 Columbia 1 0 0 0 0 0 0 Delaware 0 0 0 0 0 0 0 Cattand 0 0 0 0 0 0 0 Franklin 0 0 0 <td></td> <td></td> <td></td> <td></td> <td></td> <td></td> <td></td> | | | | | | | | | |
| Cataranguis 0 0 0 0 0 0 Cayuga 4 0 0 0 0 0 0 Chanuago 0 0 0 0 0 0 0 Chemango 0 0 0 0 0 0 0 Columbia 1 0 0 0 0 0 0 Columbia 1 0 0 0 0 0 0 Cortinad 0 0 0 0 0 0 0 Delaware 0 0 0 0 0 0 0 Erie 29 0 0 0 0 0 0 Funton 0 0 0 0 0 0 0 Greene 0 0 0 0 0 0 0 Hamilton 0 0 0 0 | | | | | | | | | |
| Cayuga 4 0 0 0 0 0 Chautaugua 0 0 0 0 0 0 0 Chenango 0 0 0 0 0 0 0 Chenango 0 0 0 0 0 0 0 Columbia 1 0 0 0 0 0 0 Columbia 1 0 0 0 0 0 0 Calumbia 1 0 0 0 0 0 0 Calumbia 1 0 0 0 0 0 0 Dutchess 9 0 0 0 0 0 0 Franklin 0 0 0 0 0 0 0 Genesee 0 0 0 0 0 0 0 Hamilton 0 0 0 0< | | | | | | | | | |
| Chámizuqua 0 0 0 0 0 0 0 Chemango 0 | | | | | | | | | |
| Chemung 0 </td <td></td> <td></td> <td></td> <td></td> <td></td> <td></td> <td></td> | | | | | | | | | |
| Clinton 0 0 0 0 0 0 0 Columbia 1 0 0 0 0 0 0 Columbia 0 0 0 0 0 0 0 Dutchess 9 0 0 0 0 0 0 Erie 20 0 0 0 0 0 0 Franklin 0 0 0 0 0 0 0 Genesse 0 0 0 0 0 0 0 Hamilton 0 0 0 0 0 0 0 Hamilton 0 0 0 0 0 0 0 Lewis 0 0 0 0 0 0 0 Madison 0 0 0 0 0 0 0 Nagara 0 0 0 | | | | | | | | | |
| Columbia 1 0 0 0 0 0 0 Cortland 0 0 0 0 0 0 0 Delaware 0 0 0 0 0 0 0 Erie 20 0 0 0 0 0 0 Essex 0 0 0 0 0 0 0 Fulton 0 0 0 0 0 0 0 Greene 0 0 0 0 0 0 0 Herkimer 0 0 0 0 0 0 0 Lewis 0 0 0 0 0 0 0 Montroe 52 0 0 0 0 0 0 Nassau 12 0 0 0 0 0 0 Nassau 0 0 0 <t< td=""><td></td><td></td><td></td><td></td><td></td><td></td><td></td></t<> | | | | | | | | | |
| Contland 0< | | | | | | | | | |
| Delaware 0 0 0 0 0 0 Dutchess 9 0 0 0 0 0 0 Essex 0 0 0 0 0 0 0 0 Franklin 0 0 0 0 0 0 0 0 Greene 0 0 0 0 0 0 0 0 0 Greene 0 | | | | | - | - | | | |
| Dutchess 9 0 0 0 0 0 0 Erie 20 0 0 0 0 0 0 0 Essex 0 0 0 0 0 0 0 0 Franklin 0 0 0 0 0 0 0 0 0 Genesee 0 0 0 0 0 0 0 0 0 Harnitton 0 | | | | | | | | | |
| Essex 0 0 0 0 0 0 Franklin 0 0 0 0 0 0 0 Genesee 0 0 0 0 0 0 0 0 Greene 0 0 0 0 0 0 0 0 Hamilton 0 0 0 0 0 0 0 0 Jefferson 0 0 0 0 0 0 0 0 Jagara 0 0 0 0 0 0 0 0 0 Orange 0 | | | | | - | - | 0 | | |
| Franklin 0< | Erie | 20 | 0 | 0 | 0 | 0 | 0 | | |
| Fulton 0 <td></td> <td></td> <td></td> <td></td> <td></td> <td></td> <td></td> | | | | | | | | | |
| Genesee 0 </td <td></td> <td></td> <td></td> <td></td> <td></td> <td></td> <td></td> | | | | | | | | | |
| Greene 0 0 0 0 0 0 0 Harnilton 0 | | | | | | | | | |
| Herkimer 0< | | - | | | - | - | | | |
| Jefferson 0 | | | | | | | | | |
| Lewis 0 <td></td> <td></td> <td></td> <td></td> <td>-</td> <td>-</td> <td></td> | | | | | - | - | | | |
| Livingston 0 | | | | | | | | | |
| Madison 0 0 0 0 0 0 0 Montgomery 0 0 0 0 0 0 0 0 Nassau 12 0 0 0 0 0 0 0 Niagara 0 0 0 0 0 0 0 0 0 Oneida 0 | | | | | | - | | | |
| Montgomery Nassau 0 | Madison | | | | | | 0 | | |
| Nassau 12 0 0 0 0 0 Niagara 0 0 0 0 0 0 0 0 Oneida 0 0 0 0 0 0 0 0 0 Oneida 0 | | | | | | - | | | |
| Niagara 0 0 0 0 0 0 0 Oneida 0 0 0 0 0 0 0 0 Onndaga 31 0 0 0 0 0 0 0 Ontario 0 0 0 0 0 0 0 0 Orange 0 0 0 0 0 0 0 0 Orleans 0 0 0 0 0 0 0 0 Otsego 3 0 0 0 0 0 0 0 Putnam 0< | | | | | | | | | |
| Oneida 0 <td></td> <td></td> <td></td> <td></td> <td>-</td> <td>_</td> <td></td> | | | | | - | _ | | | |
| Onondaga 31 0 0 0 0 0 0 Ontario 0 0 0 0 0 0 0 0 Orange 0 0 0 0 0 0 0 0 Orleans 0 0 0 0 0 0 0 0 Oswego 3 0 0 0 0 0 0 0 0 Otsego 0 0 0 0 0 0 0 0 Putnam 0 | | | | | | | | | |
| Orange 0 <td></td> <td></td> <td></td> <td></td> <td></td> <td></td> <td></td> | | | | | | | | | |
| Orleans 0 </td <td></td> <td></td> <td></td> <td></td> <td></td> <td></td> <td></td> | | | | | | | | | |
| Oswego 3 0 <td>Orange</td> <td></td> <td></td> <td></td> <td></td> <td></td> <td></td> | Orange | | | | | | | | |
| Otsego 0 <td></td> <td></td> <td></td> <td></td> <td></td> <td></td> <td></td> | | | | | | | | | |
| Rensselaer 0 | Otsego | | | | | 0 | 0 | | |
| Rockland 0< | | | | | | | | | |
| St.Lawrence 0 <th< td=""><td></td><td></td><td></td><td></td><td></td><td></td><td></td></th<> | | | | | | | | | |
| Saratoga 0< | | | | | | | | | |
| Schoharie 0 | | 0 | 0 | 0 | 0 | 0 | 0 | | |
| Schuyler 0< | Schenectady | 0 | 0 | 0 | 0 | 0 | 0 | | |
| Seneca 0 <td></td> <td></td> <td></td> <td></td> <td></td> <td></td> <td></td> | | | | | | | | | |
| Steuben 0 </td <td>Schuyler</td> <td></td> <td></td> <td></td> <td></td> <td></td> <td></td> | Schuyler | | | | | | | | |
| Suffolk 16 0< | | | | | | | | | |
| Tioga000000Tompkins000000Ulster100000Warren000000Washington000000Wayne000000 | | | | | | | | | |
| Tompkins000000Ulster100000Warren000000Washington000000Wayne000000 | Sullivan | 0 | | | | 0 | 0 | | |
| Ulster 1 0 0 0 0 0 Warren 0 0 0 0 0 0 0 Washington 0 0 0 0 0 0 0 Wayne 0 0 0 0 0 0 0 | | | | | | | | | |
| Warren 0 <td></td> <td>-</td> <td></td> <td></td> <td>-</td> <td>-</td> <td></td> | | - | | | - | - | | | |
| Washington 0 | | | | | | | | | |
| | Washington | 0 | 0 | 0 | 0 | 0 | 0 | | |
| | | | | | | | | | |
| Westchester I 0 <th< td=""><td>Westchester Wyoming</td><td>1</td><td>0</td><td>0</td><td>0</td><td>0</td><td>0</td></th<> | Westchester Wyoming | 1 | 0 | 0 | 0 | 0 | 0 | | |
| Yyoning 0 </td <td></td> <td></td> <td></td> <td></td> <td></td> <td></td> <td></td> | | | | | | | | | |

Table 59: Administrative Disqualification Hearings Issues Reversed July 2014 - June 2015

| July 2014 - June 2015 Work Activities Related | | | | | | | | |
|--|-------------|------------------|-----------------|--------------------------------|---------------------------------------|-----------------------------|--|--|
| | | Sanction Related | K ACTIVITIES RE | Work Exemptions | | | | |
| Local District | Eligibility | Drug/ Alcohol | Work General | Work Supportive Services | Disability Screening Exemptions | Other Work Exemptions | | |
| New York State | 30 | 0 | 0 | 0 | 0 | 0 | | |
| New York City | 17 | 0 | 0 | 0 | 0 | 0 | | |
| Rest of State | 13 | 0 | 0 | 0 | 0 | 0 | | |
| Albany | 0 | 0 | 0 | 0 | 0 | 0 | | |
| Allegany | 0 | 0 | 0 | 0 | 0 | 0 | | |
| Broome Cattaraugus | 0 | 0 0 | 0 0 | 0 0 | 0 0 | 0 0 | | |
| Cayuga | 0 | 0 | 0 | 0 | 0 | ů 0 | | |
| Chautauqua | 0 | 0 | 0 | 0 | 0 | 0 | | |
| Chemung Chenango | 0 | 0 0 | 0 0 | 0 0 | 0 0 | 0 0 | | |
| Clinton | 0 | 0 | 0 | 0 | 0 | 0 | | |
| Columbia | 1 | 0 | 0 | 0 | 0 | 0 | | |
| Cortland Delaware | 0 | 0 0 | 0 0 | 0 0 | 0 0 | 0 0 | | |
| Dutchess | 1 | 0 | 0 | 0 | 0 | 0 | | |
| Erie | 0 | 0 | 0 | 0 | 0 | 0 | | |
| Essex Franklin | 0 0 | 0 0 | 0 0 | 0 0 | 0 0 | 0 0 | | |
| Fulton | 0 | 0 | 0 | 0 | 0 | 0 | | |
| Genesee | 0 | 0 | 0 | 0 | 0 | 0 | | |
| Greene Hamilton | 0 0 | 0 0 | 0 0 | 0 0 | 0 0 | 0 0 | | |
| Herkimer | 0 | 0 | 0 | 0 | 0 | 0 | | |
| Jefferson | 0 | 0 | 0 | 0 | 0 | 0 | | |
| Lewis Livingston | 0 0 | 0 0 | 0 0 | 0 0 | 0 0 | 0 0 | | |
| Madison | 0 | 0 | 0 | 0 | 0 | 0 | | |
| Monroe | 0 | 0 | 0 | 0 | 0 | 0 | | |
| Montgomery Nassau | 0 | 0 0 | 0 0 | 0 0 | 0 0 | 0 0 | | |
| Niagara | 0 | 0 | 0 | 0 | 0 | 0 | | |
| Oneida | 0 | 0 | 0 | 0 | 0 | 0 | | |
| Onondaga Ontario | 8 0 | 0 0 | 0 0 | 0 0 | 0 0 | 0 0 | | |
| Orange | 0 | 0 | 0 | 0 | 0 | 0 | | |
| Orleans | 0 | 0 | 0 | 0 | 0 | 0 | | |
| Oswego Otsego | 0 0 | 0 0 | 0 0 | 0 0 | 0 0 | 0 0 | | |
| Putnam | 0 | 0 0 | 0 | 0 | 0 | 0 | | |
| Rensselaer | 0 | 0 | 0 | 0 | 0 | 0 | | |
| Rockland St.Lawrence | 0 0 | 0 0 | 0 0 | 0 0 | 0 0 | 0 0 | | |
| Saratoga | 0 | 0 | 0 | 0 | 0 | 0 | | |
| Schenectady | 0 | 0 | 0 | 0 | 0 | 0 | | |
| Schoharie | 0 | 0 0 | 0 0 | 0 0 | 0 0 | 0 0 | | |
| Schuyler Seneca | 0 | 0 | 0 | 0 | 0 | 0 | | |
| Steuben | 0 | 0 | 0 | 0 | 0 | 0 | | |
| Suffolk Sullivan | 0 0 | 0 0 | 0 0 | 0 0 | 0 0 | 0 0 | | |
| Tioga | 0 | 0 | 0 | 0 | 0 | 0 | | |
| Tompkins | 0 | 0 | 0 | 0 | 0 | 0 | | |
| Ulster Warren | 3 0 | 0 0 | 0 0 | 0 0 | 0 0 | 0 0 | | |
| Washington | 0 | 0 | 0 | 0 | 0 | 0 | | |
| Wayne | 0 | 0 | 0 | 0 | 0 | 0 | | |
| Westchester Wyoming | 0 0 | 0 0 | 0 0 | 0 0 | 0 0 | 0 0 | | |
| Yates | 0 | 0 | 0 | 0 | 0 | 0 | | |

Table 60: Administrative Disqualification Hearings Issues Withdrawn July 2014 - June 2015

| July 2014 - June 2015 Work Activities Related | | | | | | | | |
|--|-------------|------------------|---------|------------------|------------|------------|--|--|
| | | Sanction Related | Wor | < Activities Rel | | emptions | | |
| | | Sanction Related | | Work | Disability | Other | | |
| | | Drug/ | Work | Supportive | Screening | Work | | |
| Local District | Eligibility | Alcohol | General | Services | Exemptions | Exemptions | | |
| New York State | 51 | 0 | 0 | 0 | 0 | 0 | | |
| New York City | 41 | 0 | 0 | 0 | 0 | 0 | | |
| Rest of State | 10 | 0 | 0 | 0 | 0 | 0 | | |
| Albany | 0 | 0 | 0 | 0 | 0 | 0 | | |
| Allegany | 0 | 0 | 0 | 0 0 | 0 | 0 | | |
| Broome | 0 | 0 | 0 | 0 | 0 | 0 | | |
| Cattaraugus | 0 | 0 | 0 | 0 | 0 | 0 | | |
| Cayuga Chautauqua | 0 | 0 0 | 0 0 | 0 0 | 0 0 | 0 0 | | |
| Chemung | 0 | 0 | 0 | 0 0 | 0 | 0 | | |
| Chenango | 0 | 0 | 0 | 0 | 0 | 0 | | |
| Clinton | 0 | 0 | 0 | 0 | 0 | 0 | | |
| Columbia Cortland | 0 0 | 0 0 | 0 0 | 0 0 | 0 0 | 0 0 | | |
| Delaware | 0 | 0 | 0 | 0 | 0 | 0 | | |
| Dutchess | 0 | 0 | 0 | 0 | 0 | 0 | | |
| Erie | 8 | 0 | 0 | 0 | 0 | 0 | | |
| Essex | 0 | 0 | 0 | 0 | 0 | 0 | | |
| Franklin | 0 | 0 | 0 | 0 | 0 | 0 | | |
| Fulton Genesee | 0 | 0 0 | 0 0 | 0 0 | 0 0 | 0 0 | | |
| Greene | 0 | 0 0 | 0 0 | Ő | 0 0 | 0 | | |
| Hamilton | 0 | 0 | 0 | 0 | 0 | 0 | | |
| Herkimer | 0 | 0 | 0 | 0 | 0 | 0 | | |
| Jefferson Lewis | 0 | 0 0 | 0 0 | 0 0 | 0 0 | 0 0 | | |
| Livingston | 0 | 0 | 0 | 0 0 | 0 | 0 | | |
| Madison | 0 | 0 | 0 | 0 | 0 | 0 | | |
| Monroe | 2 | 0 | 0 | 0 | 0 | 0 | | |
| Montgomery Nassau | 0 | 0 0 | 0 0 | 0 0 | 0 0 | 0 0 | | |
| Niagara | 0 | 0 | 0 | 0 | 0 | 0 | | |
| Oneida | 0 | 0 | 0 | 0 | 0 | 0 | | |
| Onondaga | 0 | 0 | 0 | 0 | 0 | 0 | | |
| Ontario | 0 | 0 | 0 | 0 | 0 | 0 | | |
| Orange Orleans | 0 0 | 0 0 | 0 0 | 0 0 | 0 0 | 0 0 | | |
| Oswego | 0 | 0 | 0 | 0 | 0 | 0 | | |
| Otsego | 0 | 0 | 0 | 0 | 0 | 0 | | |
| Putnam | 0 | 0 | 0 | 0 | 0 | 0 | | |
| Rensselaer Rockland | 0 | 0 0 | 0 0 | 0 0 | 0 0 | 0 0 | | |
| St.Lawrence | 0 | 0 0 | 0 0 | 0 0 | ů 0 | 0 | | |
| Saratoga | 0 | 0 | 0 | 0 | 0 | 0 | | |
| Schenectady | 0 | 0 | 0 | 0 | 0 | 0 | | |
| Schoharie | 0 | 0 | 0 | 0 | 0 | 0 | | |
| Schuyler Seneca | 0 | 0 0 | 0 0 | 0 0 | 0 0 | 0 0 | | |
| Steuben | 0 | 0 | 0 | 0 | 0 | 0 | | |
| Suffolk | 0 | 0 | 0 | 0 | 0 | 0 | | |
| Sullivan | 0 | 0 | 0 | 0 | 0 | 0 | | |
| Tioga Tompkins | 0 | 0 0 | 0 0 | 0 0 | 0 0 | 0 0 | | |
| Ulster | 0 | 0 | 0 | 0 | 0 | 0 | | |
| Warren | 0 | 0 | 0 | 0 | 0 | 0 | | |
| Washington | 0 | 0 | 0 | 0 | 0 | 0 | | |
| Wayne | 0 | 0 | 0 | 0 | 0 | 0 | | |
| Westchester Wyoming | 0 | 0 0 | 0 0 | 0 0 | 0 0 | 0 0 | | |
| Yates | 0 | 0 | 0 | 0 | 0 | 0 | | |

Table 61: Administrative Disqualification Hearings Agency Correct When Made July 2014 - June 2015

| July 2014 - June 2015 Work Activities Related | | | | | | | | |
|--|-------------|--------------------------------|-----------------|--------------------------------|---------------------------------------|-----------------------------|--|--|
| | | Sanction Related Work Exemptic | | | | | | |
| Local District | Eligibility | Drug/ Alcohol | Work General | Work Supportive Services | Disability Screening Exemptions | Other Work Exemptions | | |
| New York State | 2 | 0 | 0 | 0 | 0 | 0 | | |
| New York City | 0 | 0 | 0 | 0 | 0 | 0 | | |
| Rest of State | 2 | 0 | 0 | 0 | 0 | 0 | | |
| Albany | 0 | 0 | 0 | 0 | 0 | 0 | | |
| Allegany Broome | 0 0 | 0 0 | 0 0 | 0 0 | 0 0 | 0 | | |
| Cattaraugus | 0 | 0 | 0 | 0 | 0 | 0 0 | | |
| Cayuga | 0 | 0 | 0 | 0 | 0 | 0 | | |
| Chautauqua Chemung | 0 0 | 0 0 | 0 0 | 0 0 | 0 0 | 0 0 | | |
| Chenango | 0 | 0 | 0 | 0 | 0 | 0 | | |
| Clinton | 0 | 0 | 0 | 0 | 0 | 0 | | |
| Columbia Cortland | 0 0 | 0 0 | 0 0 | 0 0 | 0 0 | 0 0 | | |
| Delaware | 0 | 0 | 0 | 0 | 0 | 0 | | |
| Dutchess | 0 | 0 | 0 | 0 | 0 | 0 | | |
| Erie | 2 | 0 | 0 | 0 | 0 | 0 | | |
| Essex Franklin | 0 0 | 0 0 | 0 0 | 0 0 | 0 0 | 0 0 | | |
| Fulton | 0 | 0 0 | 0 | 0 | 0 | 0 | | |
| Genesee | 0 | 0 | 0 | 0 | 0 | 0 | | |
| Greene Hamilton | 0 0 | 0 0 | 0 0 | 0 0 | 0 0 | 0 0 | | |
| Herkimer | 0 | 0 | 0 | 0 | 0 | 0 | | |
| Jefferson | 0 | 0 | 0 | 0 | 0 | 0 | | |
| Lewis Livingston | 0 0 | 0 0 | 0 0 | 0 0 | 0 0 | 0 0 | | |
| Madison | 0 | 0 | 0 | 0 | 0 | 0 | | |
| Monroe | 0 0 | 0 0 | 0 0 | 0 0 | 0 0 | 0 | | |
| Montgomery Nassau | 0 | 0 | 0 | 0 | 0 | 0 0 | | |
| Niagara | 0 | 0 | 0 | 0 | 0 | 0 | | |
| Oneida | 0 | 0 | 0 | 0 | 0 | 0 | | |
| Onondaga Ontario | 0 0 | 0 0 | 0 0 | 0 0 | 0 0 | 0 0 | | |
| Orange | 0 | 0 | 0 | 0 | 0 | 0 | | |
| Orleans | 0 | 0 | 0 | 0 | 0 | 0 | | |
| Oswego Otsego | 0 0 | 0 0 | 0 0 | 0 0 | 0 0 | 0 0 | | |
| Putnam | 0 | 0 0 | 0 | 0 | 0 | 0 | | |
| Rensselaer | 0 | 0 | 0 | 0 | 0 | 0 | | |
| Rockland St.Lawrence | 0 0 | 0 0 | 0 0 | 0 0 | 0 0 | 0 0 | | |
| Saratoga | 0 | 0 | 0 | 0 | 0 | 0 | | |
| Schenectady | 0 | 0 | 0 | 0 | 0 | 0 | | |
| Schoharie | 0 | 0 | 0 | 0 | 0 | 0 | | |
| Schuyler Seneca | 0 0 | 0 0 | 0 0 | 0 0 | 0 0 | 0 0 | | |
| Steuben | 0 | 0 | 0 | 0 | 0 | 0 | | |
| Suffolk Sullivan | 0 0 | 0 0 | 0 0 | 0 0 | 0 0 | 0 0 | | |
| Tioga | 0 | 0 | 0 | 0 | 0 | 0 | | |
| Tompkins | 0 | 0 | 0 | 0 | 0 | 0 | | |
| Ulster Warren | 0 0 | 0 0 | 0 0 | 0 0 | 0 0 | 0 0 | | |
| Washington | 0 | 0 | 0 | 0 | 0 | 0 | | |
| Wayne | 0 | 0 | 0 | 0 | 0 | 0 | | |
| Westchester Wyoming | 0 0 | 0 0 | 0 0 | 0 0 | 0 0 | 0 0 | | |
| Yates | 0 | 0 | 0 | 0 | 0 | 0 | | |

Table 62: Administrative Disqualification Hearings Agency Settled July 2014 - June 2015

| July 2014 - June 2015 Work Activities Related | | | | | | | | |
|--|-------------|------------------|-----------------|--------------------------------|---------------------------------------|-----------------------------|--|--|
| | T | Sanction Related | | K ACIIVILIES RE | | emptions | | |
| Local District | Eligibility | Drug/ Alcohol | Work General | Work Supportive Services | Disability Screening Exemptions | Other Work Exemptions | | |
| New York State | 0 | 0 | 0 | 0 | 0 | 0 | | |
| New York City | 0 | 0 | 0 | 0 | 0 | 0 | | |
| Rest of State | 0 | 0 | 0 | 0 | 0 | 0 | | |
| Albany | 0 | 0 | 0 | 0 | 0 | 0 | | |
| Allegany | 0 | 0 | 0 | 0 | 0 | 0 | | |
| Broome | 0 | 0 | 0 | 0 | 0 | 0 | | |
| Cattaraugus | 0 | 0 | 0 | 0 | 0 | 0 | | |
| Cayuga Chautauqua | 0 | 0 0 | 0 0 | 0 0 | 0 0 | 0 0 | | |
| Chemung | 0 | 0 | 0 | 0 | 0 | 0 | | |
| Chenango | 0 | 0 | 0 | 0 | 0 | 0 | | |
| Clinton Columbia | 0 0 | 0 0 | 0 0 | 0 0 | 0 0 | 0 0 | | |
| Cortland | 0 | 0 | 0 | 0 | 0 | 0 | | |
| Delaware | 0 | 0 | 0 | 0 | 0 | 0 | | |
| Dutchess | 0 | 0 | 0 | 0 | 0 | 0 | | |
| Erie | 0 | 0 | 0 | 0 | 0 | 0 | | |
| Essex Franklin | 0 0 | 0 0 | 0 0 | 0 0 | 0 0 | 0 0 | | |
| Fulton | 0 | 0 | 0 | 0 | 0 | 0 | | |
| Genesee | 0 | 0 | 0 | 0 | 0 | 0 | | |
| Greene | 0 | 0 | 0 | 0 | 0 | 0 | | |
| Hamilton Herkimer | 0 0 | 0 0 | 0 0 | 0 0 | 0 0 | 0 0 | | |
| Jefferson | 0 | 0 | 0 | 0 | 0 | 0 | | |
| Lewis | 0 | 0 | 0 | 0 | 0 | 0 | | |
| Livingston Madison | 0 0 | 0 0 | 0 0 | 0 0 | 0 0 | 0 0 | | |
| Monroe | 0 | 0 | 0 | 0 | 0 | 0 | | |
| Montgomery | 0 | 0 | 0 | 0 | 0 | 0 | | |
| Nassau | 0 | 0 | 0 | 0 | 0 | 0 | | |
| Niagara | 0 | 0 | 0 | 0 | 0 | 0 | | |
| Oneida Onondaga | 0 0 | 0 0 | 0 0 | 0 0 | 0 0 | 0 0 | | |
| Ontario | 0 | 0 | 0 | 0 | 0 | 0 | | |
| Orange | 0 | 0 | 0 | 0 | 0 | 0 | | |
| Orleans Oswego | 0 0 | 0 0 | 0 0 | 0 0 | 0 0 | 0 0 | | |
| Otsego | 0 | 0 | 0 | 0 | 0 | 0 | | |
| Putnam | 0 | 0 | 0 | 0 | 0 | 0 | | |
| Rensselaer | 0 | 0 | 0 | 0 | 0 | 0 | | |
| Rockland St.Lawrence | 0 0 | 0 0 | 0 0 | 0 0 | 0 0 | 0 0 | | |
| Saratoga | 0 | ů 0 | 0 | 0 | ů 0 | 0 | | |
| Schenectady | 0 | 0 | 0 | 0 | 0 | 0 | | |
| Schoharie | 0 | 0 | 0 | 0 | 0 | 0 | | |
| Schuyler | 0 | 0 | 0 | 0 | 0 | 0 | | |
| Seneca Steuben | 0 | 0 0 | 0 0 | 0 0 | 0 0 | 0 0 | | |
| Suffolk | 0 | 0 | 0 | 0 | 0 | 0 | | |
| Sullivan | 0 | 0 | 0 | 0 | 0 | 0 | | |
| Tioga Tompkins | 0 0 | 0 0 | 0 | 0 0 | 0 0 | 0 0 | | |
| Ulster | 0 | 0 | 0 | 0 | 0 | 0 | | |
| Warren | 0 | 0 | 0 | 0 | 0 | 0 | | |
| Washington | 0 | 0 | 0 | 0 | 0 | 0 | | |
| Wayne Westchester | 0 0 | 0 0 | 0 0 | 0 0 | 0 0 | 0 0 | | |
| Wyoming | 0 | 0 | 0 | 0 | 0 | 0 | | |
| Yates | 0 | 0 | 0 | 0 | 0 | 0 | | |

Table 63: Administrative Disqualification HearingsOther DispositionJuly 2014 - June 2015

| July 2014 - June 2015 Work Activities Related | | | | | | | | |
|--|-------------|------------------|-----------------|--------------------------------|---------------------------------------|-----------------------------|--|--|
| | | Sanction Related | | Work Exemptions | | | | |
| Local District | Eligibility | Drug/ Alcohol | Work General | Work Supportive Services | Disability Screening Exemptions | Other Work Exemptions | | |
| New York State | 0 | 0 | 0 | 0 | 0 | 0 | | |
| New York City | 0 | 0 | 0 | 0 | 0 | 0 | | |
| Rest of State | 0 | 0 | 0 | 0 | 0 | 0 | | |
| Albany | 0 | 0 | 0 | 0 | 0 | 0 | | |
| Allegany | 0 | 0 0 | 0 | 0 | 0 | 0 | | |
| Broome | 0 | 0 | 0 | 0 | 0 | 0 | | |
| Cattaraugus Cayuga | 0 | 0 0 | 0 0 | 0 0 | 0 0 | 0 0 | | |
| Chautauqua | 0 | 0 | 0 | 0 | 0 | 0 | | |
| Chemung | 0 | 0 0 | 0 0 | 0 0 | 0 0 | 0 | | |
| Chenango Clinton | 0 | 0 | 0 | 0 | 0 | 0 0 | | |
| Columbia | 0 | 0 | 0 | 0 | 0 | 0 | | |
| Cortland Delaware | 0 | 0 0 | 0 0 | 0 0 | 0 0 | 0 0 | | |
| Dutchess | 0 | 0 | 0 | 0 | 0 | 0 | | |
| Erie | 0 | 0 | 0 | 0 | 0 | 0 | | |
| Essex | 0 | 0 | 0 | 0 | 0 | 0 | | |
| Franklin Fulton | 0 | 0 0 | 0 0 | 0 0 | 0 0 | 0 0 | | |
| Genesee | 0 | 0 | 0 | 0 | 0 | 0 | | |
| Greene | 0 | 0 | 0 | 0 | 0 | 0 | | |
| Hamilton Herkimer | 0 | 0 0 | 0 0 | 0 0 | 0 0 | 0 0 | | |
| Jefferson | 0 | 0 | 0 | 0 | 0 | 0 | | |
| Lewis | 0 | 0 | 0 | 0 | 0 | 0 | | |
| Livingston Madison | 0 | 0 0 | 0 0 | 0 0 | 0 0 | 0 0 | | |
| Monroe | 0 | 0 | 0 | 0 | 0 | 0 | | |
| Montgomery | 0 | 0 | 0 | 0 | 0 | 0 | | |
| Nassau | 0 | 0 | 0 | 0 | 0 | 0 | | |
| Niagara Oneida | 0 0 | 0 0 | 0 0 | 0 0 | 0 0 | 0 0 | | |
| Onondaga | 0 | 0 0 | 0 | 0 | 0 | 0 | | |
| Ontario | 0 | 0 | 0 | 0 | 0 | 0 | | |
| Orange Orleans | 0 0 | 0 0 | 0 0 | 0 0 | 0 0 | 0 0 | | |
| Oswego | 0 | 0 | 0 | 0 | 0 | 0 | | |
| Otsego | 0 | 0 | 0 | 0 | 0 | 0 | | |
| Putnam Rensselaer | 0 | 0 0 | 0 0 | 0 0 | 0 0 | 0 0 | | |
| Rockland | 0 | 0 | 0 | 0 | 0 | 0 | | |
| St.Lawrence | 0 | 0 | 0 0 | 0 0 | 0 0 | 0 | | |
| Saratoga Schenectady | 0 | 0 0 | 0 | 0 | 0 | 0 0 | | |
| Schoharie | 0 | 0 | 0 | 0 | 0 | 0 | | |
| Schuyler | 0 | 0 | 0 | 0 | 0 | 0 | | |
| Seneca Steuben | 0 | 0 0 | 0 0 | 0 0 | 0 0 | 0 0 | | |
| Suffolk | 0 | 0 | 0 | 0 | 0 | 0 | | |
| Sullivan | 0 | 0 | 0 | 0 | 0 | 0 | | |
| Tioga Tompkins | 0 | 0 0 | 0 0 | 0 0 | 0 0 | 0 0 | | |
| Ulster | 0 | 0 | 0 | 0 | 0 | 0 | | |
| Warren | 0 | 0 | 0 | 0 | 0 | 0 | | |
| Washington Wayne | 0 0 | 0 0 | 0 0 | 0 0 | 0 0 | 0 0 | | |
| Wayne Westchester | 0 | 0 | 0 | 0 | 0 | 0 | | |
| Wyoming | 0 | 0 | 0 | 0 | 0 | 0 | | |
| Yates | 0 | 0 | 0 | 0 | 0 | 0 | | |

Section (g)

Case Closings

- See Section (b) for Closings and Transfers
- See Section (c) for Children Receiving Subsidized Childcare

Section (g) Referral Note

Data available to meet the remaining requirements of this section were reported in Sections (b) and (c).

Section (h)

Substance Abuse Programs

- Number of recipients served
- Duration of stay in residential treatment

Table 64: Monthly Average Number of Public Assistance Recipients in a Congregate Care Level II Drug/Alcohol Treatment Facility July 2014 - June 2015

| Local District Total TANF MOE Non-MOE New York State 5,781 128 32 5,621 New York City 3,115 64 17 3,035 Rest of State 2,665 64 15 2,586 Albapy 125 2 0 123 Allegary 13 0 0 12 Cattaraugus 13 0 0 12 Caturaugua 26 1 0 234 Chenango 7 0 0 7 Cilinton 26 0 0 27 Cortland 28 0 0 28 Deleware 6 0 0 3 Franklin 14 1 0 13 Fulton 18 0 0 13 Franklin 14 1 0 13 Franklin 14 1 0 13 | | July | 2014 - Julie 201 | 5 | |
|---|----------------|-------|------------------|----|-------|
| New York City 3,115 64 17 3,035 Rest of State 2,665 64 15 2,586 Allegany 13 0 0 13 Broome 78 3 2 74 Cattaraugus 13 0 0 12 Cayuga 10 0 0 12 Chemung 26 1 0 23 Chemango 7 0 0 7 Clinton 26 0 0 26 Columbia 28 1 0 27 Cortland 28 0 0 28 Delaware 6 0 0 3 Franklin 14 1 0 13 Fulton 18 0 0 23 Greene 23 1 0 22 Hamilton 0 16 3 11 Jerese 2 < | Local District | Total | TANF | | |
| Rest of State 2,665 64 15 2,586 Allegany 13 0 0 123 Allegany 13 0 0 123 Broome 78 3 2 74 Cataraugus 13 0 0 121 Cayuga 10 0 0 121 Cayuga 10 0 0 121 Cayuga 10 0 0 122 Chemung 266 1 0 262 Chenango 7 0 0 7 Colimbia 28 1 0 27 Cordiand 28 0 0 28 Delaware 6 0 0 3 Franklin 14 1 0 13 Funcin 18 0 0 18 Greenee 23 1 0 21 Hamilton 0 0 </td <td>New York State</td> <td>5,781</td> <td>128</td> <td>32</td> <td>5,621</td> | New York State | 5,781 | 128 | 32 | 5,621 |
| Albany 125 2 0 123 Alegany 13 0 0 13 Broome 78 3 2 74 Cataraugus 13 0 0 12 Cayuga 10 0 0 12 Cayuga 10 0 0 10 Chantaraugus 36 0 2 34 Chenango 7 0 0 7 Chinton 26 0 0 28 Delaware 6 0 0 6 Dutchess 96 1 0 95 Erie 248 4 1 244 Essex 4 0 0 3 Funklin 14 1 0 13 Fulton 18 0 0 18 Genesee 24 0 0 21 Jefferson 41 1 0 | New York City | 3,115 | 64 | 17 | 3,035 |
| Allegany 13 0 0 13 Broome 78 3 2 74 Cattaraugus 13 0 0 12 Cayuga 10 0 0 10 Chautauqua 36 0 2 34 Chemung 26 1 0 26 Chinton 26 0 0 26 Columbia 28 0 0 28 Delaware 6 0 0 6 Dutchess 96 1 0 95 Erie 248 4 1 244 Essex 4 0 0 33 Franklin 14 1 0 13 Genese 24 0 0 23 Greene 23 1 0 22 Hamiton 0 0 16 24 Jeferson 41 2 0 <td>Rest of State</td> <td>2,665</td> <td>64</td> <td>15</td> <td>2,586</td> | Rest of State | 2,665 | 64 | 15 | 2,586 |
| Brome 78 3 2 74 Cataraugus 13 0 0 12 Cayug 10 0 0 10 Chenung 26 1 0 26 Chenango 7 0 0 77 Clinton 26 0 0 26 Columbia 28 1 0 27 Cortand 28 0 0 28 Delaware 6 0 0 6 Dutchess 96 1 0 95 Erie 248 4 1 244 Essex 4 0 0 3 Funklin 14 1 0 13 Fution 18 0 0 16 Jefferson 41 2 0 33 Livingston 11 0 111 0 111 Marcon 0 4 | | | | | |
| Cataraugus 13 0 0 12 Cayuga 10 0 0 12 Chenangu 26 1 0 26 Chenango 7 0 0 76 Columbia 28 1 0 26 Columbia 28 0 0 28 Delaware 6 0 0 86 Dutchess 96 1 0 35 Franklin 14 1 0 13 Futon 18 0 0 18 Genesee 24 0 0 22 Hamilton 0 0 0 0 Herkimer 16 0 0 11 Madison 12 1 0 11 Madison 12 1 0 141 Madison 12 1 0 143 Nigara 62 3 2 | | | | | |
| Cayuga 10 0 0 11 Chautauqua 36 0 2 34 Chemango 7 0 0 7 Clinton 26 1 0 26 Chumbia 28 1 0 27 Cortland 28 0 0 28 Delaware 6 0 0 6 Dutchess 96 1 0 95 Erie 248 4 1 244 Essex 4 0 0 3 Franklin 14 1 0 13 Futon 18 0 0 16 Greenee 23 1 0 22 Hamilton 0 0 0 11 Magara 62 3 2 57 Oneida 77 2 1 74 Montogomery 4 0 0 | | | | | |
| Chaurauqua 36 0 2 34 Chemango 7 0 0 7 Cinton 26 0 0 26 Columbia 28 1 0 27 Cortland 28 0 0 28 Delaware 6 0 0 8 Dutchess 96 1 0 95 Erie 248 4 1 244 Essex 4 0 0 33 Franklin 14 1 0 13 Futon 18 0 0 23 Greene 23 1 0 22 Harmiton 0 0 0 16 Jefferson 41 2 0 39 Lewis 4 1 0 11 Macison 12 1 0 143 Niagara 62 3 2 | • | | | | |
| Chemung 26 1 0 26 Clinton 26 0 0 7 Cilinton 28 1 0 27 Cortland 28 0 0 28 Delaware 6 0 0 28 Delaware 6 0 0 6 Dutchess 96 1 0 95 Erie 248 4 1 244 Essex 4 0 0 3 Franklin 14 1 0 13 Furton 18 0 0 22 Hamilton 0 0 0 0 Jefferson 41 2 0 39 Lewis 4 1 0 11 Montgomery 4 0 0 4 Nassau 147 3 0 143 Niagara 62 3 2 | | | | | - |
| Chenango 7 0 0 7 Clinton 26 0 0 28 Columbia 28 1 0 27 Cortland 28 0 0 28 Delaware 6 0 0 6 Dutchess 96 1 0 95 Erie 248 4 1 244 Essex 4 0 0 3 Franklin 14 1 0 13 Futon 18 0 0 22 Harmition 0 0 0 0 Greene 23 1 0 22 Harmition 0 0 16 3 Jeferson 41 2 0 39 Lewis 4 1 0 11 Madison 12 1 0 11 Montgomery 4 0 0 | - | | | | |
| Clinton 26 0 0 26 Columbia 28 1 0 27 Cortland 28 0 0 28 Delaware 6 0 0 28 Deltchess 96 1 0 95 Erie 248 4 1 244 Essex 4 0 0 3 Franklin 14 1 0 13 Futton 18 0 0 23 Greene 23 1 0 22 Hamilton 0 0 0 0 Jefferson 41 2 0 39 Lewis 4 1 0 11 Marone 202 3 0 143 Niagara 62 3 2 57 Onerida 77 2 1 74 Onondaga 164 3 2 | 0 | | | | |
| Columbia 28 1 0 27 Cortland 28 0 0 28 Delaware 6 0 0 6 Dutchess 96 1 0 95 Erie 248 4 1 244 Essex 4 0 0 3 Franklin 14 1 0 13 Futon 18 0 0 23 Greene 23 1 0 22 Hamilton 0 0 0 16 Jefferson 41 2 0 39 Lewis 4 1 0 11 Madison 12 1 0 11 Massau 147 3 0 143 Niagara 62 3 2 57 Oneida 77 2 1 74 Oneida 77 2 1 | | | | | |
| Delaware 6 0 0 6 Dutchess 96 1 0 95 Erie 248 4 1 244 Essex 4 0 0 3 Franklin 14 1 0 13 Futton 18 0 0 18 Genesee 24 0 0 23 Greene 23 1 0 23 Greene 23 1 0 33 Lewis 4 1 0 33 Lewis 4 1 0 3 Livingston 11 0 0 11 Madison 12 1 0 143 Niagara 62 3 2 57 Oneida 77 2 1 74 Onondaga 164 3 2 159 Ontario 55 1 0 | | | | | |
| Dutchess 96 1 0 95 Erie 248 4 1 244 Essex 4 0 0 3 Franklin 14 1 0 13 Futon 18 0 0 23 Genesee 24 0 0 22 Hamilton 0 0 0 0 Jefferson 41 2 0 39 Lewis 4 1 0 11 Marison 12 1 0 11 Monroe 202 3 0 143 Niagara 62 3 2 159 Ontario 55 1 0 54 Orange 111 1 10 110 Orteans 17 0 0 16 Oswego 35 2 1 31 Otsego 6 0 0 | Cortland | 28 | 0 | 0 | 28 |
| Erie 248 4 1 244 Essex 4 0 0 3 Franklin 14 1 0 13 Franklin 14 1 0 13 Franklin 14 1 0 13 Greenee 23 1 0 22 Hamilton 0 0 0 0 Jefferson 41 2 0 39 Lewis 4 1 0 3 11 Montgomery 4 0 0 143 Niagara 62 3 2 57 Oneida 77 2 1 74 Onondaga 164 3 2 159 Ontario 55 1 0 54 Orange 111 1 0 110 Orleans 17 0 0 16 Oswego 35 2 | Delaware | | 0 | | |
| Essex4003Franklin141013Futton180013Genesee240023Greene231022Hamilton0000Herkimer1600Jefferson4120Jefferson1100Livingston1100Montgomery400Mongomery400Massau14730Nassau14730Nagara6232Oneida7721Onadaga16432Ontario551010Orleans1700Onsego3521Otsego600Schular7600Schenectady5110Schoharie900Schoharie900Schoharie900Schoharie900Stuben4530Stuben4530Stuben4530Stuben1300Stuben14017Uster3820Stuben1500Stuben1500 <td></td> <td></td> <td></td> <td></td> <td></td> | | | | | |
| Franklin 14 1 0 13 Futton 18 0 0 18 Genesee 24 0 0 23 Greene 23 1 0 22 Hamilton 0 0 0 0 Jefferson 41 2 0 39 Lewis 4 1 0 11 Matison 12 1 0 11 Moroe 202 3 0 143 Niagara 62 3 2 57 Oneida 77 2 1 74 Onondaga 164 3 2 159 Ontario 55 1 0 54 Orange 111 1 0 110 Orleans 17 0 0 16 Oswego 35 2 1 31 Otsego 6 0 0 | Erie | 248 | 4 | 1 | 244 |
| Fulton 18 0 0 18 Genesee 24 0 0 23 Greene 23 1 0 22 Hamilton 0 0 0 0 Jefferson 41 2 0 39 Lewis 4 1 0 31 Mation 12 1 0 11 Mation 22 3 0 199 Montgomery 4 0 0 4 Nassau 147 3 0 143 Niagara 62 3 2 57 Oneida 77 2 1 74 Orondaga 164 3 2 159 Ontario 55 1 0 54 Orange 111 1 0 110 Otesego 6 0 0 7 Rockland 76 0 0 | Essex | 4 | 0 | 0 | 3 |
| Genesee 24 0 0 23 Greene 23 1 0 22 Hamilton 0 0 0 0 Herkimer 16 0 0 16 Jefferson 41 2 0 39 Lewis 4 1 0 31 Livingston 11 0 0 11 Montore 202 3 0 199 Montgomery 4 0 0 4 Nassau 147 3 0 143 Niagara 62 3 2 57 Oneida 77 2 1 74 Onondaga 164 3 2 159 Orange 111 1 0 110 Orleans 17 0 0 16 Oswego 35 2 1 31 Otseego 6 0 0 | | | | | |
| Greene 23 1 0 22 Hamilton 0 0 0 0 0 Herkimer 16 0 0 16 0 39 Lewis 4 1 0 31 11 0 31 Maison 12 1 0 11 Maison 12 1 0 11 Massau 147 3 0 143 144 144 144 144 144 144 | | - | | | |
| Hamilton 0 0 0 0 Herkimer 16 0 0 16 Jefferson 41 2 0 39 Lewis 4 1 0 31 Livingston 11 0 0 11 Madison 12 1 0 11 Montgomery 4 0 0 4 Niagara 62 3 2 57 Oneida 77 2 1 74 Onondaga 164 3 2 159 Ontario 55 1 0 110 Orleans 17 0 0 16 Oswego 35 2 1 31 Otsego 6 0 0 19 Rensselaer 39 3 0 37 Rockland 76 0 0 29 Schenectady 51 1 | | | | | |
| Herkimer 16 0 0 16 Jefferson 41 2 0 39 Lewis 4 1 0 3 Livingston 11 0 0 11 Madison 12 1 0 11 Monroe 202 3 0 199 Montgomery 4 0 0 4 Nassau 147 3 0 143 Niagara 62 3 2 57 Oneida 77 2 1 74 Onondaga 164 3 2 159 Ontario 55 1 0 54 Orange 111 1 0 110 Orleans 17 0 0 16 Oswego 35 2 1 31 Otsego 6 0 0 76 Stutawrence 40 2 <t< td=""><td></td><td></td><td></td><td></td><td></td></t<> | | | | | |
| Jefferson 41 2 0 39 Lewis 4 1 0 3 Livingston 11 0 0 11 Madison 12 1 0 11 Monroe 202 3 0 199 Montgomery 4 0 0 4 Nassau 147 3 0 143 Niagara 62 3 2 57 Oneida 77 2 1 74 Onondaga 164 3 2 159 Ontario 55 1 0 54 Orange 111 1 0 110 Orleans 17 0 0 16 Oswego 35 2 1 31 Otsego 6 0 0 5 Putnam 20 0 38 Saratoga 30 17 Schenectady | | | | | |
| Lewis 4 1 0 3 Livingston 11 0 0 11 Madison 12 1 0 11 Montgomery 4 0 0 4 Nassau 147 3 0 143 Niagara 62 3 2 57 Oneida 77 2 1 74 Onondaga 164 3 2 159 Ontario 55 1 0 54 Orange 111 1 0 110 Orleans 17 0 0 16 Oswego 35 2 1 31 Otsego 6 0 0 19 Rensselaer 39 3 0 37 Rockland 76 0 0 1 Schenectady 51 1 0 50 Schoharie 9 0 <t< td=""><td></td><td></td><td></td><td></td><td></td></t<> | | | | | |
| Livingston 11 0 0 11 Madison 12 1 0 11 Monroe 202 3 0 199 Montgomery 4 0 0 4 Nassau 147 3 0 143 Niagara 62 3 2 57 Oneida 77 2 1 74 Onondaga 164 3 2 159 Ontario 55 1 0 54 Orange 111 1 0 110 Orleans 17 0 0 16 Oswego 35 2 1 31 Otsego 6 0 0 5 Putnam 20 0 38 37 Rockland 76 0 0 29 Schenectady 51 1 0 50 Schoharie 9 0 | | | | | |
| Madison 12 1 0 11 Monroe 202 3 0 199 Montgomery 4 0 0 4 Nassau 147 3 0 143 Niagara 62 3 2 57 Oneida 77 2 1 74 Onondaga 164 3 2 159 Ontario 55 1 0 54 Orange 111 1 0 110 Orleans 17 0 0 16 Oswego 35 2 1 31 Otsego 6 0 0 5 Putnam 20 0 38 37 Rockland 76 0 0 29 Schenectady 51 1 0 50 Schoharie 9 0 0 17 Stuffolk 255 13 | | - | | | |
| Montgomery Nassau 4 0 0 4 Nassau 147 3 0 143 Niagara 62 3 2 57 Oneida 77 2 1 74 Onondaga 164 3 2 159 Ontario 55 1 0 54 Orange 1111 1 0 110 Orleans 17 0 0 16 Oswego 35 2 1 31 Otsego 6 0 0 5 Putnam 20 0 0 19 Rensselaer 39 3 0 37 Rockland 76 0 0 29 Schenectady 51 1 0 29 Schoharie 9 0 0 17 Steuben 45 3 0 43 Suffolk 255 13 | | 12 | | 0 | 11 |
| Nassau 147 3 0 143 Niagara 62 3 2 57 Oneida 77 2 1 74 Onondaga 164 3 2 159 Ontario 55 1 0 54 Orange 111 1 0 110 Orleans 17 0 0 16 Oswego 35 2 1 31 Otsego 6 0 0 19 Rensselaer 39 3 0 37 Rockland 76 0 0 76 St.Lawrence 40 2 0 38 Saratoga 30 1 0 29 Schenectady 51 1 0 50 Schoharie 9 0 0 17 Steuben 45 3 0 43 Suffolk 255 13 | | 202 | | | 199 |
| Niagara 62 3 2 57 Oneida 77 2 1 74 Onondaga 164 3 2 159 Ontario 55 1 0 54 Orange 111 1 0 110 Orleans 17 0 0 16 Oswego 35 2 1 31 Otsego 6 0 0 5 Putnam 20 0 0 19 Rensselaer 39 3 0 37 Rockland 76 0 0 29 Schenectady 51 1 0 50 Schoharie 9 0 0 17 Steuben 45 3 0 43 Suffolk 255 13 2 240 Sullivan 47 1 0 46 Tioga 24 1 <t< td=""><td></td><td></td><td></td><td></td><td></td></t<> | | | | | |
| Oneida 77 2 1 74 Onondaga 164 3 2 159 Ontario 55 1 0 54 Orange 111 1 0 110 Orleans 17 0 0 16 Oswego 35 2 1 31 Otsego 6 0 0 5 Putnam 20 0 0 19 Rensselaer 39 3 0 37 Rockland 76 0 0 29 Schenectady 51 1 0 50 Schoharie 9 0 0 9 Schoharie 9 0 0 17 Steuben 45 3 0 43 Suffolk 255 13 2 240 Sullivan 47 1 0 46 Tioga 24 1 <t< td=""><td>Nassau</td><td>147</td><td>3</td><td>0</td><td>143</td></t<> | Nassau | 147 | 3 | 0 | 143 |
| Onondaga 164 3 2 159 Ontario 55 1 0 54 Orange 111 1 0 110 Orleans 17 0 0 16 Oswego 35 2 1 31 Otsego 6 0 0 5 Putnam 20 0 0 19 Rensselaer 39 3 0 37 Rockland 76 0 0 76 St.Lawrence 40 2 0 38 Saratoga 30 1 0 29 Schenectady 51 1 0 20 Schoharie 9 0 0 9 Schoharie 17 0 0 17 Steuben 45 3 0 43 Suffolk 255 13 2 240 Sullivan 47 1 0< | | 62 | | | |
| Ontario 55 1 0 54 Orange 111 1 0 110 Orleans 17 0 0 16 Oswego 35 2 1 31 Otsego 6 0 0 5 Putnam 20 0 0 19 Rensselaer 39 3 0 37 Rockland 76 0 0 76 St.Lawrence 40 2 0 38 Saratoga 30 1 0 29 Schenectady 51 1 0 50 Schoharie 9 0 0 9 Schuyler 5 0 0 17 Steuben 45 3 0 43 Suffolk 255 13 2 240 Sullivan 47 1 0 17 Ulster 38 2 | | | | | |
| Orange 111 1 0 110 Orleans 17 0 0 16 Oswego 35 2 1 31 Otsego 6 0 0 5 Putnam 20 0 0 19 Rensselaer 39 3 0 37 Rockland 76 0 0 76 St.Lawrence 40 2 0 38 Saratoga 30 1 0 29 Schenectady 51 1 0 50 Schoharie 9 0 0 9 Schuyler 5 0 0 17 Steuben 45 3 0 43 Suffolk 255 13 2 240 Sullivan 47 1 0 46 Tioga 24 1 0 17 Ulster 38 2 < | • | | | | |
| Orleans 17 0 0 16 Oswego 35 2 1 31 Otsego 6 0 0 5 Putnam 20 0 0 19 Rensselaer 39 3 0 37 Rockland 76 0 0 76 St.Lawrence 40 2 0 38 Saratoga 30 1 0 29 Schenectady 51 1 0 50 Schoharie 9 0 0 9 Schuyler 5 0 0 17 Steuben 45 3 0 43 Suffolk 255 13 2 240 Sullivan 47 1 0 23 Tompkins 18 1 0 17 Ulster 38 2 0 37 Warren 18 0 | | | | | - |
| Oswego 35 2 1 31 Otsego 6 0 0 5 Putnam 20 0 0 19 Rensselaer 39 3 0 37 Rockland 76 0 0 76 St.Lawrence 40 2 0 38 Saratoga 30 1 0 29 Schenectady 51 1 0 50 Schoharie 9 0 0 9 Schoharie 9 0 0 17 Steuben 45 3 0 43 Suffolk 255 13 2 240 Sullivan 47 1 0 23 17 Ulster 38 2 0 37 14 Warren 18 0 0 13 14 Warren 18 0 0 13 15 | | | | | |
| Otsego 6 0 0 5 Putnam 20 0 0 19 Rensselaer 39 3 0 37 Rockland 76 0 0 76 St.Lawrence 40 2 0 38 Saratoga 30 1 0 29 Schenectady 51 1 0 50 Schoharie 9 0 0 9 Schuyler 5 0 0 17 Steuben 45 3 0 43 Suffolk 255 13 2 240 Sullivan 47 1 0 23 Tompkins 18 1 0 17 Ulster 38 2 0 37 Warren 18 0 0 13 Wayne 15 0 0 15 Westchester 110 1 | | | | | |
| Putnam 20 0 0 19 Rensselaer 39 3 0 37 Rockland 76 0 0 76 St.Lawrence 40 2 0 38 Saratoga 30 1 0 29 Schenectady 51 1 0 50 Schoharie 9 0 0 9 Schuyler 5 0 0 17 Steuben 45 3 0 43 Suffolk 255 13 2 240 Sullivan 47 1 0 46 Tioga 24 1 0 23 Tompkins 18 1 0 17 Ulster 38 2 0 37 Warren 18 0 0 13 Wayne 15 0 0 15 Westchester 110 1 | | | 0 | 0 | |
| Rockland 76 0 0 76 St.Lawrence 40 2 0 38 Saratoga 30 1 0 29 Schenectady 51 1 0 50 Schoharie 9 0 0 9 Schoharie 17 0 0 17 Seneca 17 0 0 17 Steuben 45 3 0 43 Suffolk 255 13 2 240 Sullivan 47 1 0 46 Tioga 24 1 0 23 Tompkins 18 1 0 17 Ulster 38 2 0 37 Warren 18 0 0 13 Wayne 15 0 0 15 Westchester 110 1 0 109 Wyoming 5 0 | Putnam | 20 | | 0 | 19 |
| St.Lawrence 40 2 0 38 Saratoga 30 1 0 29 Schenectady 51 1 0 50 Schoharie 9 0 0 9 Schuyler 5 0 0 5 Seneca 17 0 0 17 Steuben 45 3 0 43 Suffolk 255 13 2 240 Sullivan 47 1 0 46 Tioga 24 1 0 23 Tompkins 18 1 0 17 Ulster 38 2 0 37 Warren 18 0 0 18 Washington 13 0 0 15 Westchester 110 1 0 109 Wyoming 5 0 0 5 | | | | | |
| Saratoga 30 1 0 29 Schenectady 51 1 0 50 Schoharie 9 0 0 9 Schuyler 5 0 0 5 Seneca 17 0 0 17 Steuben 45 3 0 43 Suffolk 255 13 2 240 Sullivan 47 1 0 46 Tioga 24 1 0 23 Tompkins 18 1 0 17 Ulster 38 2 0 37 Warren 18 0 0 18 Washington 13 0 0 15 Westchester 110 1 0 109 Wyoming 5 0 0 5 | | - | | | |
| Schenectady 51 1 0 50 Schoharie 9 0 0 9 Schuyler 5 0 0 5 Seneca 17 0 0 17 Steuben 45 3 0 43 Suffolk 255 13 2 240 Sullivan 47 1 0 46 Tioga 24 1 0 23 Tompkins 18 1 0 17 Ulster 38 2 0 37 Warren 18 0 0 18 Washington 13 0 0 15 Westchester 110 1 0 109 Wyoming 5 0 0 5 | | - | | | |
| Schoharie 9 0 0 9 Schuyler 5 0 0 5 Seneca 17 0 0 17 Steuben 45 3 0 43 Suffolk 255 13 2 240 Sullivan 47 1 0 46 Tioga 24 1 0 23 Tompkins 18 1 0 17 Ulster 38 2 0 37 Warren 18 0 0 18 Washington 13 0 0 15 Westchester 110 1 0 109 Wyoming 5 0 0 5 | | | | | |
| Schuyler 5 0 0 5 Seneca 17 0 0 17 Steuben 45 3 0 43 Suffolk 255 13 2 240 Sullivan 47 1 0 46 Tioga 24 1 0 23 Tompkins 18 1 0 17 Ulster 38 2 0 37 Warren 18 0 0 18 Washington 13 0 0 15 Westchester 110 1 0 109 Wyoming 5 0 0 5 | - | | | _ | |
| Seneca 17 0 0 17 Steuben 45 3 0 43 Suffolk 255 13 2 240 Sullivan 47 1 0 46 Tioga 24 1 0 23 Tompkins 18 1 0 17 Ulster 38 2 0 37 Warren 18 0 0 18 Washington 13 0 0 13 Wayne 15 0 0 15 Westchester 110 1 0 109 Wyoming 5 0 0 5 | | | | | |
| Steuben453043Suffolk255132240Sullivan471046Tioga241023Tompkins181017Ulster382037Warren180018Washington130013Wayne150015Westchester11010109Wyoming5005 | | | - | - | |
| Suffolk255132240Sullivan471046Tioga241023Tompkins181017Ulster382037Warren180018Washington130013Wayne150015Westchester11010109Wyoming5005 | | | | | |
| Tioga241023Tompkins181017Ulster382037Warren180018Washington130013Wayne150015Westchester11010109Wyoming5005 | Suffolk | | | 2 | |
| Tompkins181017Ulster382037Warren180018Washington130013Wayne150015Westchester11010109Wyoming5005 | | 47 | | 0 | 46 |
| Ulster382037Warren180018Washington130013Wayne150015Westchester11010109Wyoming5005 | | | | - | |
| Warren180018Washington130013Wayne150015Westchester11010109Wyoming5005 | | - | | | |
| Washington 13 0 0 13 Wayne 15 0 0 15 Westchester 110 1 0 109 Wyoming 5 0 0 5 | | | | - | |
| Wayne 15 0 0 15 Westchester 110 1 0 109 Wyoming 5 0 0 5 | | | | - | |
| Westchester 110 1 0 109 Wyoming 5 0 0 5 | | | | | |
| Wyoming 5 0 0 5 | | | | | |
| | | | | - | |
| | | 7 | 0 | 0 | 7 |

Table 65: Number of Recipients by Length of Initial Stay in a Congregate Care Level II Drug/Alcohol Treatment Facility July 2014 to December 2014 Entrants Total Public Assistance

| Total Public Assistance | | | | | | | | | |
|-------------------------|---------|----------|----------|----------|----------|---------------------|--|--|--|
| Local District | 1 Month | 2 Months | 3 Months | 4 Months | 5 Months | 6 or More Months | | | |
| New York State | 703 | 744 | 615 | 658 | 450 | 2,628 | | | |
| New York City | 472 | 453 | 330 | 330 | 230 | 1,410 | | | |
| Rest of State | 231 | 291 | 285 | 328 | 220 | 1,218 | | | |
| Albany | 6 | 6 | 17 | 15 | 10 | 53 | | | |
| Allegany | 1 | 0 | | 1 | 0 | 4 | | | |
| Broome | 2 | 7 | 7 | 11 | 14 | 36 | | | |
| Cattaraugus Cayuga | 1 1 | 0 2 | 1 4 | 1 0 | 0 0 | 4 | | | |
| Cayuga Chautauqua | 3 | 2 3 | 4 | 0 5 | 0 2 | 4 16 | | | |
| Chemung | 2 | 3 | 2 | 7 | 5 | 9 | | | |
| Chenango | 0 | 1 | 1 | 1 | 0 | 7 | | | |
| Clinton Columbia | 4 1 | 2 2 | 1 | 2 1 | 1 3 | 13 12 | | | |
| Cortland | 3 | 2 5 | 3 2 | 2 | 3 | 12 | | | |
| Delaware | 0 | 3 | 0 | 2 | 0 | 4 | | | |
| Dutchess | 8 | 8 | 5 | 11 | 13 | 45 | | | |
| Erie | 19 | 22 | 32 | 34 | 22 | 103 | | | |
| Essex | 0 | 0 | 1 | 0 | 2 | 2 | | | |
| Franklin Fulton | 2 4 | 1 1 | 0 3 | 2 0 | 1 2 | 3 9 | | | |
| Genesee | 3 | 6 | 0 | 2 | 2 | 10 | | | |
| Greene | 1 | 3 | 3 | 1 | 4 | 8 | | | |
| Hamilton | 0 | 0 | 0 | 0 | 0 | 0 | | | |
| Herkimer Jefferson | 2 8 | 3 4 | 2 5 | 0 3 | 1 3 | 7 30 | | | |
| Lewis | 0 | 0 | 1 | 2 | 0 | 0 | | | |
| Livingston | 0 | 2 | 1 | 1 | 2 | 3 | | | |
| Madison | 0 | 1 | 3 | 0 | 2 | 8 | | | |
| Monroe Montgomery | 12 0 | 38 1 | 28 0 | 24 1 | 13 0 | 65 1 | | | |
| Nassau | 10 | 18 | 15 | 16 | 15 | 81 | | | |
| Niagara | 4 | 8 | 6 | 13 | 4 | 29 | | | |
| Oneida | 4 | 10 | 7 | 8 | 4 | 33 | | | |
| Onondaga | 10 | 13 | 15 | 31 | 12 | 65 | | | |
| Ontario Orange | 7 6 | 2 6 | 5 10 | 7 8 | 3 7 | 29 50 | | | |
| Orleans | 1 | 3 | 0 | 1 | 1 | 12 | | | |
| Oswego | 2 | 2 | 3 | 5 | 1 | 18 | | | |
| Otsego Putnam | 1 2 | 0 2 | 0 0 | 1 3 | 0 1 | 3 15 | | | |
| Rensselaer | 7 | 6 | 3 | 3 7 | 3 | 15 | | | |
| Rockland | 9 | 3 | 7 | 8 | 1 | 31 | | | |
| St.Lawrence | 1 | 4 | 1 | 2 | 3 | 19 | | | |
| Saratoga Schenectady | 3 8 | 2 7 | 1 9 | 7 20 | 2 6 | 10 22 | | | |
| Schoharie | 0 | 0 | 9 1 | 20 | 0 | 5 | | | |
| Schuyler | 0 | 0 | 0 | 0 | 0 | 3 | | | |
| Seneca | 3 | 1 | 2 | 0 0 | 0 | 8 | | | |
| Steuben | 2 | 3 | 3 | 2 | 2 | 20 | | | |
| Suffolk Sullivan | 47 2 | 54 1 | 33 6 | 32 1 | 28 3 | 138 18 | | | |
| Tioga | 2 | 0 | 0 | 1 | 3 0 | 10 | | | |
| Tompkins | 2 | 2 | 4 | 2 | 1 | 7 | | | |
| Ulster | 1 | 5 | 5 | 5 | 1 | 23 | | | |
| Warren | 0 2 | 2 1 | 4 6 | 1 2 | 0 | 9 | | | |
| Washington Wayne | 2 3 | 1 3 | 6 4 | 2 | 1 3 | 6 4 | | | |
| Westchester | 9 | 5 7 | 6 | 12 | 12 | 57 | | | |
| Wyoming | 0 | 1 | 0 | 1 | 0 | 2 | | | |
| Yates | 0 | 1 | 0 | 0 | 1 | 3 | | | |

This page intentionally left blank

Section (j)

Disabled and Work Limited Recipients

- Number of disabled recipients see Section (c) Subsidized Work Activities
- Number of administrative hearings see Section (f) Sanctions

Section (j) Referral Note

Refer to Sections (c) and (f) for data required in this section.

Section (I)

Domestic Violence

- Number of persons screened indicating current danger
- Number of positive findings
- Number of persons with waivers and waivers granted during the year
- Number of waivers by category
- Duration of waivers

Table 66: Domestic Violence Summary Totals July 2014 - June 2015

| Preson sindicating Current Danger Persons for Winn Assessments Persons with Waivers Persons with Waivers Persons with Waivers New York State 13,47 6,924 9,525 6,748 New York City 7,766 3,512 5,374 3,482 Albany 252 17 19 14 Allegary 10 9 11 9 Broome 158 154 184 144 Caturaugus 12 12 18 144 Chautaugua 166 64 67 57 Chautaugua 124 35 40 31 Chenango 35 35 37 34 Chinon 26 22 25 20 Columbia 22 15 18 13 12 12 Duchease 92 92 123 88 14 1 1 Greene 2 2 7 4 4 1 1 | July 2014 - June 2015 | | | | | | | | | | |
|--|-----------------------|--------|------------------|-------|-----------------|--|--|--|--|--|--|
| New York State 13,647 6,924 9,525 6,748 New York City 7,766 3,512 5,374 3,483 Rest of State 5,781 3,412 4,151 3,265 Albany 252 17 19 14 Allegany 10 9 11 9 Broome 158 154 184 141 Caturaugus 12 12 18 14 Cayuga 56 54 67 57 Chautauqua 124 35 40 31 Chemung 29 28 34 30 Chemung 29 22 25 20 Columbia 22 15 18 15 Contand 53 34 12 12 Dutchess 92 92 123 88 Erie 1,637 916 999 836 Erie 1,637 916 22 16 | | | Whom Assessments | | Waivers Granted | | | | | | |
| New York City 7.766 3.512 5.374 3.483 Rest of State 5.781 3.412 4.151 3.265 Albany 252 17 19 14 Allegany 10 9 11 9 Broome 158 154 184 144 Caturaugus 12 12 18 14 Cayuga 56 54 67 57 Chautauqua 124 35 40 31 Chenango 35 35 37 34 Climbia 22 15 18 15 Oclombia 22 15 18 15 Dutchess 92 92 2123 88 Erie 1,637 916 999 836 Essex 2 2 7 4 Franklin 0 0 0 0 Dutchess 92 912 32 88 | | _ | | | - | | | | | | |
| Rest of State 5,781 3,412 4,151 3,265 Allegany 10 9 11 9 Broome 158 154 184 141 Cattaraugus 12 12 18 144 Cayuga 56 54 67 57 Chautauqua 124 35 40 31 Chemung 29 28 34 30 Chemung 29 22 25 20 Columbia 22 15 18 15 Cortland 53 34 41 33 Delaware 18 13 12 12 Dutchess 92 92 23 88 Erie 1,637 916 999 836 Essax 2 2 3 2 Greene 4 2 1 1 Hamilton 0 0 0 0 Jefferson | New York State | 13,547 | 6,924 | 9,525 | 6,748 | | | | | | |
| Albany 252 17 19 14 Allegary 10 9 11 9 Broome 158 154 184 141 Caturaugus 12 12 18 141 Caturauqua 124 35 40 31 Chemung 29 28 34 30 Chenango 35 35 37 34 Clinton 26 22 25 20 Columbia 22 15 18 15 Cortand 53 34 41 33 Delaware 18 13 12 12 Dutchess 92 92 123 88 Erie 1.637 916 999 835 Essex 2 2 7 4 Franklin 0 0 0 0 Greenee 4 2 1 1 Hamiton 0 | New York City | 7,766 | 3,512 | 5,374 | 3,483 | | | | | | |
| Allegainy 10 9 11 9 Broome 158 154 184 141 Cataraugus 12 12 18 141 Cayuga 56 54 67 57 Chautauqua 124 28 34 30 Chennog 29 28 34 30 Chennog 35 335 37 34 Clinton 26 22 25 20 Columbia 22 15 18 15 Cortland 53 34 41 33 Delaware 18 13 12 12 Dutchess 92 92 173 88 Erie 1,637 916 999 836 Essex 2 2 7 4 Franklin 0 0 0 0 Futon 86 1 1 1 Greene 2 | Rest of State | 5,781 | 3,412 | 4,151 | 3,265 | | | | | | |
| Broome Cattaraugus 158 154 184 141 Cattaraugus 12 12 18 144 Cayuga 56 54 67 57 Chautauqua 124 35 40 31 Chemung 29 28 34 30 Chemango 35 37 34 Clinton 26 22 25 20 Columbia 22 15 18 15 Contland 53 344 41 33 Delaware 18 13 12 12 Dutchess 92 92 13 88 Erie 1,637 916 999 836 Essex 2 2 3 22 Greene 4 2 1 1 Hamilton 0 0 0 0 Lewis 23 122 10 10 Livingston 30 | Albany | 252 | 17 | 19 | 14 | | | | | | |
| Cataraugus 12 12 18 14 Cayuga 56 54 67 57 Chautauqua 124 35 40 31 Chennung 29 28 34 30 Chennango 35 35 37 34 Clinton 26 22 25 20 Columbia 22 15 18 15 Ordiand 53 34 41 33 Delaware 18 13 12 12 Dutchess 92 92 123 88 Erie 1,637 916 999 836 Essex 2 2 7 4 Franklin 0 0 0 0 0 Essex 23 12 10 0 14 Hamiton 0 0 0 0 0 Jefferson 23 12 10 10 | | | | | | | | | | | |
| Cayuga 56 54 67 57 Chautauqua 124 35 40 31 Chemung 29 28 34 30 Chenango 35 35 37 34 Clinton 26 22 25 20 Columbia 22 15 18 15 Cortland 53 344 41 33 Delaware 18 13 12 12 Dutchess 92 92 123 88 Erie 1,637 916 999 836 Essex 2 2 7 4 Franklin 0 0 0 0 Greene 4 2 1 1 Hamilton 0 0 0 0 0 Jefferson 29 16 22 16 16 Lewis 23 129 172 124 M | | | | | | | | | | | |
| Chauïauqua 124 35 40 11 Chenango 29 28 34 30 Chenango 35 35 37 34 Cilimon 26 22 25 20 Columbia 22 15 18 15 Cordand 53 34 41 33 Delaware 18 13 12 12 Dutchess 92 92 123 88 Erie 1.637 916 999 836 Essex 2 2 7 4 Franklin 0 0 0 0 Fulton 86 1 1 1 Greene 4 2 1 1 Hamilton 0 0 0 0 Jefferson 29 16 22 16 Lewis 23 12 10 10 Lingston 30 3 | U | | | | | | | | | | |
| Chemung 29 28 34 30 Chenango 35 35 37 34 Clinton 26 22 25 20 Columbia 22 15 18 15 Cortland 53 34 41 33 Deleware 18 13 12 12 Dutchess 92 92 123 88 Erie 1,637 916 999 836 Essex 2 2 3 22 Greene 4 2 1 1 Genesee 2 2 3 22 Greene 4 2 1 1 Hamition 0 0 0 0 Herkimer 30 30 43 28 Jefferson 29 16 22 16 Lewis 23 12 10 10 Livingston 5 5 </td <td></td> <td></td> <td>-</td> <td></td> <td></td> | | | - | | | | | | | | |
| Clinton 26 22 25 20 Columbia 22 15 18 15 Cortland 53 34 41 33 Delaware 18 13 12 12 Dutchess 92 92 123 88 Erie 1,637 916 999 836 Essex 2 2 7 4 Franklin 0 0 0 0 Greene 4 2 1 1 Hamilton 0 0 0 0 Herkimer 30 30 43 28 Jefferson 29 16 22 16 Lewis 23 12 10 10 Livingston 30 3 8 4 Madison 5 5 6 5 Monroe 462 129 172 124 Montgomery 7 7 | • | | | | | | | | | | |
| Columbia 22 15 18 15 Cortland 53 34 41 33 Delaware 18 13 12 12 Dutchess 92 92 123 88 Erie 1,637 916 999 836 Essex 2 2 7 4 Franklin 0 0 0 0 Fulton 86 1 1 1 Greenee 2 2 3 2 Greene 4 2 1 1 Hamilton 0 0 0 0 Jefferson 29 16 22 16 Lewis 230 322 140 98 Niagara 230 222 140 98 Niagara 62 56 56 39 Onceida 62 56 56 39 Onclaga 196 128 | | | | | | | | | | | |
| Cortland 53 34 41 33 Delaware 18 13 12 12 Dutchess 92 92 123 88 Erie 1,637 916 999 836 Ersex 2 2 7 4 Franklin 0 0 0 0 Genesee 2 2 3 22 Greene 4 2 1 1 Harikiner 30 30 43 28 Jefferson 29 16 22 16 Lewis 23 12 10 10 Livingston 30 3 8 4 Madison 5 5 6 5 Monroe 462 129 172 124 Montgomery 7 7 9 7 Nasaau 230 222 140 98 Niagara 237 6 | | | | | | | | | | | |
| Delaware 18 13 12 12 Dutchess 92 92 123 88 Erie 1,637 916 999 836 Essex 2 2 7 4 Franklin 0 0 0 0 Fulton 86 1 1 1 Greenee 4 2 1 1 Hamilton 0 0 0 0 Jefferson 29 16 22 16 Lewis 23 12 10 10 Livingston 30 3 8 4 Madison 5 5 6 5 Montore 462 129 172 124 Montgara 237 64 61 50 Oneida 62 56 56 39 Onadga 196 188 215 183 Orange 139 128< | | | | | | | | | | | |
| Erie 1,637 916 999 836 Essex 2 2 7 4 Franklin 0 0 0 0 Fulton 86 1 1 1 Genesee 2 2 3 2 Greene 4 2 1 1 Hamilton 0 0 0 0 Herkimer 30 30 43 28 Jefferson 29 16 22 16 Lewis 23 12 10 10 Livingston 30 3 8 4 Montgomery 7 7 9 7 Nassau 230 222 140 98 Niagara 237 64 61 50 Oneida 62 56 56 39 Onneida 62 25 27 23 Orange 139 128 | | | - | | | | | | | | |
| Essex 2 2 7 4 Franklin 0 0 0 0 Fulton 86 1 1 1 Greene 4 2 1 1 Hamilton 0 0 0 0 Herkimer 30 30 43 28 Jefferson 29 16 22 16 Lewis 23 12 10 10 Livingston 30 3 8 4 Madison 5 5 6 5 Monroe 462 129 172 124 Montgomery 7 7 9 7 Nassau 230 222 140 98 Niagara 237 64 61 50 Oneida 62 56 56 39 Onnadga 196 188 215 183 Orange 139 128 | | | | | | | | | | | |
| Franklin 0 0 0 0 Futon 86 1 1 1 Genesee 2 2 3 22 Greene 4 2 1 1 Hamilton 0 0 0 0 Herkimer 30 30 43 28 Jefferson 29 16 22 16 Lewis 23 12 10 10 Livingston 30 3 8 4 Madison 5 6 5 6 Montgomery 7 7 9 7 Nassau 230 222 140 98 Niagara 237 64 61 50 Oneida 62 56 25 27 23 Orange 139 128 160 122 Oteans 1 1 1 1 1 Oswego <td< td=""><td>Erie</td><td>1,637</td><td>916</td><td>999</td><td>836</td></td<> | Erie | 1,637 | 916 | 999 | 836 | | | | | | |
| Fulton 86 1 1 1 Genesee 2 2 3 2 Greene 4 2 1 1 Hamilton 0 0 0 0 Jefferson 29 16 22 16 Lewis 23 12 10 10 Livingston 30 3 8 4 Madison 5 5 6 5 Montoe 462 129 172 124 Montgomery 7 7 9 7 Nassau 230 222 140 98 Niagara 237 64 61 50 Oneida 62 56 56 39 Onadaga 196 188 215 183 Ontaio 56 25 27 23 Orage 139 128 160 122 Orleans 1 1 | | | | | | | | | | | |
| Genesee 2 2 3 2 Greene 4 2 1 1 Hamilton 0 0 0 0 Herkimer 30 30 43 28 Jefferson 29 16 22 16 Lewis 23 12 10 10 Livingston 30 3 8 4 Madison 5 6 5 6 Monroe 462 129 172 124 Montgomery 7 7 9 7 Nassau 230 222 140 98 Niagara 237 64 61 50 Oneida 62 56 56 39 Onadaga 196 188 215 183 Ortaic 56 25 27 23 Ortaic 68 118 79 Rockiand 47 StLawrence | | | | | | | | | | | |
| Greene 4 2 1 1 Hamilton 0 0 0 0 Herkimer 30 30 43 28 Jefferson 29 16 22 16 Lewis 23 12 10 10 Livingston 30 3 8 4 Madison 5 5 6 5 Montoe 462 129 172 124 Montgomery 7 7 9 7 Nassau 230 222 140 98 Niagara 62 56 56 39 Oneida 62 56 56 39 Ontario 56 25 27 23 Orange 139 128 160 122 Orlains 1 1 1 1 1 Osego 77 67 91 66 Otsego 3 | | | | | | | | | | | |
| Hamilton 0 0 0 0 Herkimer 30 30 43 28 Jefferson 29 16 22 16 Lewis 23 12 10 10 Livingston 30 3 8 4 Madison 5 5 6 5 Montoe 462 129 172 124 Montgomery 7 7 9 7 Nassau 230 222 140 98 Niagara 237 64 61 50 Oneida 62 56 56 39 Onnodaga 196 188 215 183 Ortage 139 128 160 122 Orleans 1 1 1 1 Oswego 77 67 91 66 Otsego 3 2 2 2 2 Putnam | | | | | | | | | | | |
| Jefferson 29 16 22 16 Lewis 23 12 10 10 Livingston 30 3 8 4 Madison 5 5 6 5 Monroe 462 129 172 124 Montgomery 7 7 9 7 Nassau 230 222 140 98 Niagara 237 64 61 50 Oneida 62 56 56 39 Onadaga 196 188 215 183 Orange 139 128 160 122 Orleans 1 1 1 1 1 Oswego 77 67 91 66 0 Otsego 3 2 2 2 2 Putnam 0 0 0 0 0 Resselaer 72 2 2 2 | | | | | | | | | | | |
| Lewis 23 12 10 10 Livingston 30 3 8 4 Madison 5 5 6 5 Monroe 462 129 172 124 Montgomery 7 7 9 7 Nassau 230 222 140 98 Niagara 237 64 61 50 Oneida 62 56 56 39 Onndaga 196 188 215 183 Ontario 56 25 27 23 Orleans 1 1 1 1 1 Oswego 77 67 91 66 Otsego 3 2 2 2 2 Putnam 0 0 0 0 0 0 Rockland 47 45 51 38 7 Saratoga 2 2 2 2 < | | | | | | | | | | | |
| Livingston 30 3 8 4 Madison 5 5 6 5 Monroe 462 129 172 124 Montgomery 7 7 9 7 Nassau 230 222 140 98 Niagara 237 64 61 50 Oneida 62 56 56 39 Onodaga 196 188 215 183 Ontario 56 25 27 23 Orange 139 128 160 122 Orleans 1 1 1 1 1 Oswego 77 67 91 66 0tsego 0 0 Otsego 3 2 2 2 2 2 2 Putnam 0 0 0 0 0 0 0 Rockland 47 45 51 38 | | | | | | | | | | | |
| Madison 5 5 6 5 Monroe 462 129 172 124 Montgomery 7 7 9 7 Nassau 230 222 140 98 Niagara 237 64 61 50 Oneida 62 56 56 39 Onodaga 196 188 215 183 Ontario 56 25 27 23 Orange 139 128 160 122 Ofeans 1 1 1 1 1 Oswego 77 67 91 66 0tsego 3 2 | | | | | | | | | | | |
| Monroe 462 129 172 124 Montgomery 7 7 9 7 Nassau 230 222 140 98 Niagara 237 64 61 50 Oneida 62 56 56 39 Onnodaga 196 188 215 183 Ontario 56 25 27 23 Orange 139 128 160 122 Orleans 1 1 1 1 Oswego 77 67 91 66 Otsego 3 2 2 2 Putnam 0 0 0 0 Resselaer 72 68 118 79 Rockland 47 455 51 38 St.Lawrence 9 7 8 7 Saratoga 2 2 2 2 Schoharie 0 | | | | | | | | | | | |
| Nassau 230 222 140 98 Niagara 237 64 61 50 Oneida 62 56 56 39 Onondaga 196 188 215 183 Ontario 56 25 27 23 Orange 139 128 160 122 Orleans 1 1 1 1 1 Oswego 77 67 91 66 Otsego 3 2 2 2 Putnam 0 0 0 0 Rockland 47 45 51 38 St.Lawrence 9 7 8 7 Saratoga 2 2 2 2 Schoharie 0 0 0 0 Stuben 116 33 43 29 Suffolk 655 385 496 365 Sullivan <td< td=""><td></td><td></td><td></td><td></td><td></td></td<> | | | | | | | | | | | |
| Niagara 237 64 61 50 Oneida 62 56 56 39 Onondaga 196 188 215 183 Ontario 56 25 27 23 Orange 139 128 160 122 Orleans 1 1 1 1 1 Oswego 77 67 91 66 Otsego 3 2 2 2 Putnam 0 0 0 0 Rensselaer 72 68 118 79 Rockland 47 455 51 38 St.Lawrence 9 7 8 7 Saratoga 2 2 2 2 Schenectady 165 126 162 127 Schoharie 0 0 0 0 0 Stufolk 655 385 496 365 Sullivan | | | | - | | | | | | | |
| Oneida 62 56 56 39 Onondaga 196 188 215 183 Ontario 56 25 27 23 Orange 139 128 160 122 Orleans 1 1 1 1 1 Oswego 77 67 91 66 Otsego 3 2 2 2 Putnam 0 0 0 0 0 Rensselaer 72 68 118 79 Rockland 47 455 51 38 St.Lawrence 9 7 8 7 Saratoga 2 2 2 2 Schenectady 165 126 162 127 Schoharie 0 0 0 0 0 Steuben 116 33 43 29 Suffolk 655 385 496 365 Sullivan | | | | | | | | | | | |
| Onondaga 196 188 215 183 Ontario 56 25 27 23 Orange 139 128 160 122 Orleans 1 1 1 1 1 Oswego 77 67 91 66 Otsego 3 2 2 2 Putnam 0 0 0 0 Rockland 47 45 51 38 St.Lawrence 9 7 8 7 Schenectady 165 126 162 127 Schoharie 0 0 0 0 0 Schuyler 6 5 8 6 6 Seneca 0 0 0 0 0 0 Stuben 116 33 43 29 365 Sulfolk 655 385 496 365 Sulfolk 655 385 496 | | | - | | | | | | | | |
| Ontario 56 25 27 23 Orange 139 128 160 122 Orleans 1 1 1 1 1 Oswego 77 67 91 66 Otsego 3 2 2 2 Putnam 0 0 0 0 Rockland 477 455 511 38 St.Lawrence 9 7 8 7 Saratoga 2 2 2 2 Schenectady 165 126 162 127 Schoharie 0 0 0 0 0 Seneca 0 0 0 0 0 Stuffolk 655 385 496 365 Sullivan 67 44 57 44 Toga 18 18 18 15 Tompkins 11 10 8 8 14 | | | | | | | | | | | |
| Orange 139 128 160 122 Orleans 1 1 1 1 1 1 Oswego 77 67 91 66 Otsego 3 2 2 2 Putnam 0 0 0 0 Rensselaer 72 68 118 79 Rockland 47 45 51 38 St.Lawrence 9 7 8 7 Saratoga 2 2 2 2 Schenectady 165 126 162 127 Schoharie 0 0 0 0 0 Schuyler 6 5 8 6 6 Seneca 0 0 0 0 0 0 Steuben 116 33 43 29 Suffolk 655 385 496 365 Sullivan 67 44 57 | | | | | | | | | | | |
| Oswego 77 67 91 66 Otsego 3 2 2 2 Putnam 0 0 0 0 0 Rensselaer 72 68 118 79 Rockland 47 45 51 38 St.Lawrence 9 7 8 7 Saratoga 2 2 2 2 Schenectady 165 126 162 127 Schoharie 0 0 0 0 Schuyler 6 5 8 6 Seneca 0 0 0 0 Suffolk 655 385 496 365 Sullivan 67 44 57 44 Tioga 18 18 18 15 Tompkins 11 10 8 8 Ulster 18 3 5 3 Warren 19 | | | | | | | | | | | |
| Otsego 3 2 2 2 Putnam 0 0 0 0 0 Rensselaer 72 68 118 79 Rockland 47 45 51 38 St.Lawrence 9 7 8 7 Saratoga 2 2 2 2 Schenectady 165 126 162 127 Schoharie 0 0 0 0 0 Schuyler 6 5 8 6 6 Seneca 0 0 0 0 0 Steuben 116 33 43 29 Suffolk 655 385 496 365 Sullivan 67 44 57 44 Tioga 18 18 18 15 Tompkins 11 10 8 8 Ulster 18 3 5 3 < | | | | | | | | | | | |
| Putnam 0 0 0 0 0 Rensselaer 72 68 118 79 Rockland 47 45 51 38 St.Lawrence 9 7 8 7 Saratoga 2 2 2 2 Schenectady 165 126 162 127 Schoharie 0 0 0 0 0 Schuyler 6 5 8 6 Seneca 0 0 0 0 0 Steuben 116 33 43 29 3 Suffolk 655 385 496 365 365 Sullivan 67 44 57 44 15 Tompkins 11 10 8 8 15 Tompkins 11 10 8 8 11 Ulster 18 3 5 3 3 5 | | | •. | | | | | | | | |
| Rensselaer 72 68 118 79 Rockland 47 45 51 38 St.Lawrence 9 7 8 7 Saratoga 2 2 2 2 Schenectady 165 126 162 127 Schoharie 0 0 0 0 0 Schoharie 0 0 0 0 0 0 Schoharie 0 0 0 0 0 0 0 Steuben 116 33 43 29 365 Sullivan 15 7 44 | | | | | | | | | | | |
| St.Lawrence 9 7 8 7 Saratoga 2 3 | | | | | | | | | | | |
| Saratoga 2 2 2 2 2 2 Schenectady 165 126 162 127 127 Schoharie 0 0 0 0 0 0 Schuyler 6 5 8 6 6 5 8 6 Seneca 0 | | | 45 | | 38 | | | | | | |
| Schenectady 165 126 162 127 Schoharie 0 0 0 0 0 Schuyler 6 5 8 6 Seneca 0 0 0 0 Steuben 116 33 43 29 Suffolk 655 385 496 365 Sullivan 67 44 57 44 Tioga 18 18 18 15 Tompkins 11 10 8 8 Ulster 18 3 5 3 Warren 19 14 13 11 Washington 56 13 14 12 Westchester 232 214 451 373 | | | | | | | | | | | |
| Schoharie 0 0 0 0 0 Schuyler 6 5 8 6 Seneca 0 0 0 0 Steuben 116 33 43 29 Suffolk 655 385 496 365 Sullivan 67 44 57 44 Tioga 18 18 18 15 Tompkins 11 10 8 8 Ulster 18 3 5 3 Warren 19 14 13 11 Washington 56 13 14 12 Westchester 232 214 451 373 | | | | | | | | | | | |
| Schuyler 6 5 8 6 Seneca 0 0 0 0 0 Steuben 116 33 43 29 Suffolk 655 385 496 365 Sullivan 67 44 57 44 Tioga 18 18 18 15 Tompkins 11 10 8 8 Ulster 18 3 5 3 Warren 19 14 13 11 Washington 53 16 25 17 Wayne 56 13 14 12 Westchester 232 214 451 373 | - | | | | | | | | | | |
| Seneca 0 <td></td> <td></td> <td></td> <td></td> <td></td> | | | | | | | | | | | |
| Steuben116334329Suffolk655385496365Sullivan67445744Tioga18181815Tompkins111088Ulster18353Warren19141311Washington53162517Wayne56131412Westchester232214451373 | | | | | | | | | | | |
| Sullivan67445744Tioga18181815Tompkins111088Ulster18353Warren19141311Washington53162517Wayne56131412Westchester232214451373 | Steuben | 116 | 33 | 43 | 29 | | | | | | |
| Tioga18181815Tompkins111088Ulster18353Warren19141311Washington53162517Wayne56131412Westchester232214451373 | | | | | | | | | | | |
| Tompkins111088Ulster18353Warren19141311Washington53162517Wayne56131412Westchester232214451373 | | | | | | | | | | | |
| Ulster18353Warren19141311Washington53162517Wayne56131412Westchester232214451373 | | | | | | | | | | | |
| Warren19141311Washington53162517Wayne56131412Westchester232214451373 | | | | | | | | | | | |
| Wayne 56 13 14 12 Westchester 232 214 451 373 | Warren | 19 | 14 | 13 | 11 | | | | | | |
| Westchester 232 214 451 373 | | | | | | | | | | | |
| | | | | | | | | | | | |
| | | | | | | | | | | | |
| Yates 2 2 2 2 2 | | | | | | | | | | | |

Table 67: Domestic Violence Total Number of Active Waivers by Waiver Type July 2014 - June 2015

| | | | | July 2014 | - June 20 | J15 | | | | |
|-------------------------|--------------|-----------|-------------|------------------|----------------|------------------|-----------|-----------|-----------------|-----------|
| Local District | Total | IV-D | Employment | Drug/ Alcohol | Time Limits | Alien Deeming | Residency | Learnfare | Minor Parent | Other |
| New York State | 16,094 | 9,162 | 6,036 | 123 | 86 | 15 | 0 | 1 | 18 | 653 |
| New York City | 7,910 | 5,962 | 1,932 | 12 | 2 | 0 | 0 | 0 | 1 | 1 |
| Rest of State | 8,184 | 3,200 | 4,104 | 111 | _ 84 | 15 | 0 | 1 | 17 | 652 |
| Albany | 23 | 9 | 13 | 0 | 0 | 0 | 0 | 0 | 0 | 1 |
| Allegany | 17 | 5 | 11 | 1 | Ő | 0 | 0 | 0 | 0 | 0 |
| Broome | 251 | 160 | 85 | 5 | 1 | 0 | 0 | 0 | 0 | 0 |
| Cattaraugus Cayuga | 27 112 | 1 56 | 23 53 | 2 3 | 0 0 | 0 | 0 0 | 0 0 | 0 0 | 1 0 |
| Chautauqua | 75 | 13 | 46 | 13 | 1 | 0 | 0 | 0 | 0 | 2 |
| Chemung | 38 | 0 | 38 | 0 | 0 | 0 | 0 | 0 | 0 | 0 |
| Chenango | 100 | 31 | 59 | 1 | 0 1 | 0 1 | 0 | 0 | 0 0 | 9 10 |
| Clinton Columbia | 69 32 | 22 15 | 31 16 | 4 0 | 0 | 0 | 0 0 | 0 0 | 0 | 10 |
| Cortland | 60 | 45 | 13 | 0 | 0 | 0 | 0 | 0 | 0 | 2 |
| Delaware | 24 | 8 | 8 | 4 | 4 | 0 | 0 | 0 | 0 | 0 |
| Dutchess Erie | 183 2,092 | 86 434 | 51 1,530 | 3 5 | 0 0 | 0 | 0 0 | 0 1 | 6 0 | 37 122 |
| Essex | 2,032 | 8 | 1,000 | 1 | 0 | 0 | 0 | 0 | 0 | 0 |
| Franklin | 0 | 0 | 0 | 0 | 0 | 0 | 0 | 0 | 0 | 0 |
| Fulton | 3 | 3 | 0 | 0 | 0 | 0 | 0 | 0 | 0 | 0 |
| Genesee Greene | 3 3 | 1 0 | 1 1 | 0 0 | 0 0 | 0 | 0 0 | 0 0 | 0 0 | 1 |
| Hamilton | 0 | 0 | 0 | 0 | 0 | 0 | 0 | 0 | 0 | 0 |
| Herkimer | 83 | 17 | 48 | 0 | 0 | 1 | 0 | 0 | 2 | 15 |
| Jefferson | 29 | 12 | 13 | 0 | 0 | 0 | 0 | 0 | 0 | 4 |
| Lewis Livingston | 10 14 | 1 9 | 9 4 | 0 1 | 0 0 | 0 0 | 0 0 | 0 0 | 0 0 | 0 0 |
| Madison | 12 | 3 | 7 | 2 | 0 | 0 | 0 | 0 | 0 | 0 |
| Monroe | 223 | 178 | 29 | 1 | 0 | 0 | 0 | 0 | 0 | 15 |
| Montgomery Nassau | 18 262 | 0 125 | 6 80 | 10 0 | 2 0 | 0 | 0 0 | 0 0 | 0 0 | 0 57 |
| Niagara | 120 | 48 | 53 | 8 | 0 | 0 | 0 | 0 | 1 | 10 |
| Oneida | 72 | 47 | 23 | 1 | 0 | 0 | 0 | 0 | 0 | 1 |
| Onondaga Ontario | 503 46 | 228 7 | 241 37 | 7 2 | 0 0 | 0 0 | 0 0 | 0 0 | 0 0 | 27 0 |
| Orange | 371 | 127 | 164 | 2 1 | 0 | 1 | 0 | 0 | 0 | 78 |
| Orleans | 3 | 0 | 1 | 2 | 0 | 0 | 0 | 0 | 0 | 0 |
| Oswego | 150 | 52 | 80 | 7 | 0 | 0 | 0 | 0 | 0 | 11 1 |
| Otsego Putnam | 2 0 | 1 0 | 0 0 | 0 0 | 0 0 | 0 | 0 0 | 0 0 | 0 0 | 0 |
| Rensselaer | 181 | 67 | 99 | 0 | 0 | 0 | 0 | 0 | 0 | 15 |
| Rockland | 73 | 53 | 16 | 0 0 | 1 0 | 0 | 0 0 | 0 | 2 0 | 1 |
| St.Lawrence Saratoga | 10 11 | 4 5 | 6 4 | 1 | 1 | 0 | 0 | 0 0 | 0 | 0 0 |
| Schenectady | 358 | 158 | 157 | 0 | 0 | 0 | 0 | 0 | 0 | 43 |
| Schoharie | 0 | 0 | 0 | 0 | 0 | 0 | 0 | 0 | 0 | 0 |
| Schuyler Seneca | 10 0 | 1 0 | 5 0 | 2 0 | 0 0 | 1 0 | 0 0 | 0 0 | 1 0 | 0 0 |
| Steuben | 62 | 40 | 14 | 0 | 0 | 0 | 0 | 0 | 1 | 7 |
| Suffolk | 1,053 | 363 | 635 | 9 | 0 | 0 | 0 | 0 | 0 | 46 |
| Sullivan | 110 | 51 | 41 | 0 | 0 | 0 | 0 | 0 | 1 | 17 |
| Tioga Tompkins | 34 11 | 7 6 | 17 4 | 6 0 | 3 0 | 1 0 | 0 0 | 0 0 | 0 0 | 0 1 |
| Ulster | 9 | 7 | 2 | 0 | 0 | 0 | 0 | 0 | 0 | 0 |
| Warren | 26 | 13 | 13 | 0 | 0 | 0 | 0 | 0 | 0 | 0 |
| Washington Wayne | 45 18 | 14 5 | 27 2 | 4 1 | 0 0 | 0 5 | 0 0 | 0 0 | 0 3 | 0 2 |
| Westchester | 1,120 | 654 | 277 | 2 | 69 | 4 | 0 | 0 | 0 | 114 |
| Wyoming | 7 | 0 | 4 | 2 | 1 | 0 | 0 | 0 | 0 | 0 |
| Yates | 2 | 0 | 2 | 0 | 0 | 0 | 0 | 0 | 0 | 0 |

Table 68: Domestic ViolenceAverage Duration of Active Waivers by Waiver Type (In Months)July 2014 - June 2015

| July 2014 - June 2015 | | | | | | | | | | |
|-----------------------|------------|---------|-----------------|------------------|----------------|---|-----------|-----------|-----------------|--------|
| Local District | Total | IV-D | Employment | Drug/ Alcohol | Time Limits | Alien Deeming | Residency | Learnfare | Minor Parent | Other |
| New York State | 10tai 5 | | Employment 5 | 4 | | , i i i i i i i i i i i i i i i i i i i | 0 | 190 | Falent 5 | 5 |
| | | 6 | | | 5 | 6 | | | | |
| New York City | 6 | 7 | 5 | 4 | 6 | 0 | 0 | 0 | 6 | 6 |
| Rest of State | 5 | 5 | 4 | 4 | 5 | 6 | 0 | 190 | 5 | 5 |
| Albany | 8 | 5 | 10 | 0 | 0 | 0 | 0 | 0 | 0 | 6 |
| Allegany Broome | 4 5 | 5 6 | 5 5 | 2 3 | 0 4 | 0 0 | 0 0 | 0 0 | 0 0 | 0 0 |
| Cattaraugus | 5 | 9 | 5 | 5 | 0 | 0 | 0 | 0 | 0 | 7 |
| Cayuga | 4 | 4 | 4 | 3 | 0 | 0 | 0 | 0 | 0 | 0 |
| Chautauqua | 4 | 5 | 4 | 4 | 3 | 0 | 0 | 0 | 0 | 4 |
| Chemung Chenango | 5 5 | 0 6 | 5 5 | 0 6 | 0 0 | 0 0 | 0 0 | 0 0 | 0 0 | 0 5 |
| Clinton | 4 | 4 | 4 | 5 | 0 | 7 | 0 | 0 | 0 | 3 |
| Columbia | 5 | 5 | 5 | 0 | 0 | 0 | 0 | 0 | 0 | 4 |
| Cortland | 4 | 5 | 4 | 0 | 0 | 0 | 0 | 0 | 0 | 4 |
| Delaware Dutchess | 5 5 | 5 5 | 4 5 | 5 4 | 6 0 | 0 0 | 0 0 | 0 0 | 0 6 | 0 5 |
| Erie | 4 | 4 | 4 | 4 | 0 | 0 | 0 | 190 | 0 | 5 |
| Essex | 5 | 5 | 5 | 6 | 0 | 0 | 0 | 0 | 0 | 0 |
| Franklin | 0 | 0 | 0 | 0 | 0 | 0 | 0 | 0 | 0 | 0 |
| Fulton | 6 | 6 | 0 | 0 | 0 | 0 | 0 | 0 | 0 | 0 |
| Genesee Greene | 4 5 | 4 0 | 4 5 | 0 0 | 0 0 | 0 5 | 0 0 | 0 0 | 0 0 | 4 5 |
| Hamilton | 0 | 0 | 0 | 0 | 0 | 0 | 0 | 0 | 0 | 0 |
| Herkimer | 5 | 6 | 4 | 0 | 0 | 6 | 0 | 0 | 4 | 5 |
| Jefferson | 4 | 4 | 4 | 0 | 0 | 0 | 0 | 0 | 0 | 4 |
| Lewis Livingston | 4 4 | 1 5 | 4 5 | 0 0 | 0 0 | 0 0 | 0 0 | 0 0 | 0 0 | 0 0 |
| Madison | 5 | 4 | 6 | 4 | Ő | 0 0 | 0 | 0 | 0 0 | 0 |
| Monroe | 4 | 4 | 4 | 4 | 0 | 0 | 0 | 0 | 0 | 11 |
| Montgomery Nassau | 3 8 | 0 12 | 4 5 | 3 0 | 4 0 | 0 | 0 0 | 0 0 | 0 0 | 0 5 |
| Niagara | 6 4 | 4 | 5 4 | 4 | 0 | 0 | 0 | 0 | 5 | 3 |
| Oneida | 4 5 | 4 5 | 4 5 | 4 | 0 | 0 | 0 | 0 | 0 | 3 |
| Onondaga | 6 | 8 | 4 | 3 | 0 | 0 | 0 | 0 | 0 | 4 |
| Ontario | 4 | 4 | 4 | 4 | 0 | 0 | 0 | 0 | 0 | 0 |
| Orange Orleans | 6 6 | 6 0 | 6 6 | 7 6 | 0 0 | 6 0 | 0 0 | 0 0 | 0 0 | 7 0 |
| Oswego | 5 | 5 | 5 | 4 | 0 | 0 | 0 | 0 | 0 | 3 |
| Otsego | 4 | 3 | 0 | 0 | 0 | 0 | 0 | 0 | 0 | 4 |
| Putnam Rensselaer | 0 5 | 0 5 | 0 5 | 0 0 | 0 0 | 0 | 0 0 | 0 0 | 0 0 | 0 5 |
| Rockland | 4 | 4 | 4 | 0 | 3 | 0 | 0 | 0 | 4 | 4 |
| St.Lawrence | 5 | 6 | 5 | 0 | 0 | 0 | 0 | 0 | 0 | 0 |
| Saratoga | 5 | 5 | 5 | 8 | 5 | 0 | 0 | 0 | 0 | 0 |
| Schenectady | 5 | 5 | 5 | 0 | 0 | 0 | 0 | 0 | 0 | 5 |
| Schoharie Schuyler | 0 4 | 0 4 | 0 4 | 0 5 | 0 0 | 0 4 | 0 0 | 0 0 | 0 4 | 0 0 |
| Seneca | 4 | 4 0 | 4 0 | 0 | 0 | 4 0 | 0 | 0 | 4 0 | 0 |
| Steuben | 5 | 5 | 5 | 0 | 0 | 0 | 0 | 0 | 4 | 5 |
| Suffolk | 4 | 4 | 4 | 4 | 0 | 0 | 0 | 0 | 0 | 4 |
| Sullivan Tioga | 4 8 | 4 4 | 4 11 | 0 5 | 0 5 | 0 4 | 0 0 | 0 0 | 4 0 | 3 0 |
| Tompkins | 4 | 4 | 3 | 0 | 0 | 0 | 0 | 0 | 0 | 4 |
| Ulster | 5 | 5 | 5 | 0 | 0 | 0 | 0 | 0 | 0 | 0 |
| Warren | 3 | 3 | 4 | 0 | 0 | 0 | 0 | 0 | 0 | 0 |
| Washington Wayne | 4 3 | 5 2 | 4 4 | 3 4 | 0 0 | 0 4 | 0 0 | 0 0 | 0 3 | 0 2 |
| Westchester | 5 | 5 | 5 | 4 | 5 | 10 | 0 | 0 | 0 | 5 |
| Wyoming | 5 | 0 | 4 | 6 | 2 | 0 | 0 | 0 | 0 | 0 |
| Yates | 5 | 0 | 5 | 0 | 0 | 0 | 0 | 0 | 0 | 0 |

Appendix A Welfare Reform Act of 1997 Reporting Provisions

(Section 149 of Part B of Chapter 436 of the Laws of 1997)

1. The department of social services or its successor agencies and the department of labor shall collect data related to the operation of public assistance programs including, but not limited to, information that must be submitted to the department of health and human services pursuant to the personal responsibility and work opportunities reconciliation act of 1996 (P.L. 104-193) and any other provision of federal or state law or regulations governing programs administered under title iv-a of the social security act or the social services law. Social services districts shall assist each agency in accumulating such data in accordance with instructions from the appropriate agency.

2. Each agency shall make reasonable efforts to collect and maintain the data required pursuant to this subdivision. Data collection shall begin as soon as practicable, but in no case later than upon the completion of the redesign of the welfare management system and the completion of welfare to work caseload management system. The responsible agency shall collect the data related to applicants and recipients of public assistance programs established pursuant to the personal responsibility and work opportunities reconciliation act of 1996 (P.L. 104-193) and the social services law including, but not limited to, the following:

a. Data related to applicants seeking public assistance including but not limited to:

- 1. Number of applicants accepted to participate in each program;
- 2. Number of applicants who are denied public assistance and the reason for denial;
- 3. Number of applicants who were previous recipients of public assistance on or after December 2, 1997 including length of time previously on assistance; reason for initial termination; length of time between termination and reapplication; and reason for reapplication; and
- 4. Number of applicants who have resided in the state for fewer than twelve months at the time of application.

b. Data related to recipients of public assistance including but not limited to:

- 1. Number of terminated recipients of public assistance and reason for termination; and
- 2. Number of recipients that move between public assistance programs.

c. Data related to work activities subsidized or otherwise sponsored by the department of social services, its successor agencies, the department of labor, or social services districts including but not limited to:

- 1. Number of recipients participating in work activities;
- 2. Number of recipients receiving an exemption from participating in work activities;
- 3. The duration of and reasons for such exemptions;
- 4. Number of participants receiving subsidized child care and the number of exemptions granted due to lack of available child care;
- 5. The type of work activities;
- 6. Hours of work per week per recipient;
- 7. Duration of enrollment in such work activity;
- 8. Reason for termination from work activity;
- 9. Number of requests for administrative hearings related to work activity participation including the nature of such requests by general categories and the outcome of such hearings;
- 10. Number of participants receiving subsidized transportation services;
- 11. Participant retention in work activities by type of work activity;
- 12. Length of time before assignment to a work activity;
- 13. Number of recipients changing work activity assignments and reasons for such changes; and
- 14. Expenditures by social services districts in support of work activities.

- d. Data related to unsubsidized work activities including but not limited to:
 - 1. Number of recipients hired;
 - 2. Initial rate of pay by either annual salary or wage basis;
 - 3. Retention rates;
 - 4. Means of obtaining unsubsidized employment including, but not limited to referral by the social services district and direct contact with employer; and
 - 5. Number of participants receiving subsidized child care and/or transportation services.
- e. Data related to recipient training and education activities including but not limited to:
 - 1. Number of recipients in training or educational activities by type of activity;
 - 2. Number of recipients mandated to attend training or education activities that fulfill work participation requirements;
 - 3. Length and duration of training or education activity including the number of hours per week and duration;
 - 4. Number of recipients receiving subsidized child care and/or transportation services;
 - 5. Number of recipients transferred to work activities;
 - 6. To the extent available, the number of recipients who obtain work directly from training or education activities including starting salary and employee retention rates; and
 - 7. Expenditures by social services districts in support of training and education activities.

f. Data related to recipient sanctions including but not limited to:

- 1. Number of sanctions, by type of sanction;
- 2. Number of sanctions with defined minimum period, by type of sanction;
- 3. Average length of sanction until recipient compliance, by type of sanction;
- 4. Amount of sanction, by type of sanction;
- 5. Period of time starting on or after December 2, 1996 that the participant was in program prior to the sanction;
- 6. Number and outcome of administrative hearings related to sanctions, by type of sanction; and
- 7. Number of sanctions against the entire assistance unit.
- g. Data related to case closings including but not limited to:
 - 1. Number of case closings;
 - 2. Reason for case closing including, but not limited to, self-termination without reason;
 - 3. Length of time receiving assistance on or after December 2, 1996 before case closing;
 - 4. On an aggregate basis, the length of time recipients do not receive public assistance in New York state following case closing occurring on or after December 2, 1996; and
 - 5. Number of former public assistance recipients receiving subsidized child care and/or transitional medical assistance.
- h. Data related to substance abuse treatment programs including but not limited to:
 - 1. Number of recipients receiving substance abuse treatment services for which the cost of such services is paid for by the social services district using public assistance monies;
 - 2. Length of reimbursed recipient participation in treatment program; and
 - 3. Types of substance abuse treatment programs receiving reimbursement from social services districts.

i. Data related to pregnancy prevention programs funded through federal monies received by the state pursuant to title iv-a of the social security act including but not limited to:

1. Number of program participants;

- 2. Duration of program participation; and
- 3. Types of services provided.

j. Data related to disabled and work limited recipients of public assistance pursuant to provisions of the welfare reform act of 1997 including, but not limited to:

- 1. Number of persons applying for public assistance that are screened;
- 2. Number of current recipients of public assistance screened;
- 3. Number of persons applying for public assistance that are found to be disabled;
- 4. Number of current recipients of public assistance found to be disabled;
- 5. Number of persons applying for public assistance found to be work limited;
- 6. Number of current recipients of public assistance found to be work limited;
- 7. Duration of finding by category;
- 8. Number of changes in work activity exemption status;
- 9. Number and outcome of administrative hearings related to the disability screening and the determination of work activity exemptions; and
- 10. Data relating to work and training and education activities pursuant to subsections c, d and e of this section.
- k. Data related to the food assistance program including but not limited to:
 - 1. Number of applicants under eighteen years of age by chronological age;
 - 2. Number of applications denied by reason for denial;
 - 3. Number of recipients under eighteen years of age by chronological age and the average amount of food assistance benefits per recipient issued by the social services district;
 - Number of recipients under eighteen years of age by case and by household and the average amount of food assistance benefits issued per case and per household by the social services district;
 - 5. Number of recipients under eighteen years of age in a case and/or in a household where other individuals in the case and/or household are in receipt of federal food stamp benefits and the average amounts of federal and state food stamp benefits issued per case and/or per house hold by social services district;
 - 6. Number of recipients under eighteen years of age in a case or household receiving other public assistance benefits and the average amounts of food assistance benefits issued per recipient and per public assistance case by the social services district;
 - 7. Number of case closings for cases where the recipient is under eighteen years of age by reason for case closing including but not limited to case closing as a result of naturalization;
 - Number of applicants applying for food assistance benefits where the primary reason for potential eligibility is a disability as defined by provisions of this act establishing a food assistance program;
 - 9. Number of applications denied by reason for denial;
 - 10. Number of disabled recipients by chronological age and the average amount of food assistance benefits per recipient issued by the social services district;
 - 11. Number of disabled recipients by case and by household and the average amount of food assistance benefits issued per case and per household by the social services district;
 - 12. Number of disabled recipients in a case and/or in a household where other individuals in the case and/or household are in receipt of federal food stamp benefits and the average amounts of federal and state food stamp benefits issued per case and/or per household by social services district;
 - 13. Number of disabled recipients in a case or household receiving other public assistance benefits and the average amount of food assistance benefits issued per recipient and per public assistance case by the social services district including, but not limited to, receipt of federal and/or state supplemental payment made pursuant to title xvi of the social security act;
 - 14. Number of case closings for cases where the recipient is disabled by reason for termination including but not limited to case closing as a result of naturalization;

- 15. Number of applicants applying for food assistance benefits where the primary reason for potential eligibility is that the applicant is elderly as defined by provisions of this act establishing a food assistance program;
- 16. Number of applications denied by reason for denial;
- 17. Number of elderly recipients by chronological age and the amount of food assistance benefits per recipient issued by the social services district;
- 18. Number of elderly recipients by case and by household and the average amount of food assistance benefits issued per case and per household by the social services district;
- 19. Number of elderly recipients in a case and/or in a household where other individuals in the case and/or household are in receipt of federal food stamp benefits and the average amount of federal and state food stamp benefits issued per case and/or per household by the social services district;
- 20. Number of elderly recipients in a case or household receiving other public assistance benefits and the average amount of food assistance benefits issued per recipient and per public assistance case by the social services district including, but not limited to, receipt of federal and/or state supplemental payment made pursuant to title xvi of the social security act;
- 21. Number of case closings for cases where the recipient is elderly by reason for termination including but not limited to case closing as a result of naturalization; and
- 22. Number and outcome of administrative hearings related to the food assistance program by general category.

I. Data related to the domestic violence screening process including but not limited to:

- 1. Number of applicants and recipients screened;
- 2. Number of positive findings;
- 3. Number of waivers by category granted as a result of a positive finding; and
- 4. Duration of such waiver.

3. To the extent possible, the data collection activities required by this act shall be designed to collect data in the least expensive and least time consuming manner possible. Scientifically acceptable statistical sampling methods may be used to collect and maintain data on an aggregate basis when authorized by the department of health and human services or when the commissioner of social services or commissioners of its successor agencies determines that collection of such data by any other means is not practicable or would result in significant additional costs. To the extent that statistical sampling is used to collect and maintain data, and unless otherwise required by the department of health and human services, the sample size shall be no larger than the sample size required by the United States department of agriculture for food stamp quality control purposes pursuant to the food stamp act of 1977 and subsequent amendments.

4. The commissioner of social services or commissioners of its successor agencies, and the commissioner of labor shall provide reports summarizing data collected pursuant to this act to the temporary president of the senate, the chairperson of the senate finance committee, the speaker of the assembly, and the chairperson of the assembly ways and means committee. The first such report shall be provided to the temporary president of the senate, the chairperson of the assembly ways and means committee in a senate finance committee, the speaker of the assembly, and the chairperson of the senate, the chairperson of the senate finance committee no later than December 2, 1998 and annually thereafter. The commissioner of social services or the commissioners of its successor agencies, in conjunction with the commissioner of health and the commissioner of labor, shall provide the temporary president of the senate, the chairperson of the senate finance committee, the speaker of the assembly, and the chairperson of the assembly ways and means committee is social services or the commissioner of labor, shall provide the temporary president of the senate, the chairperson of the senate finance committee, the speaker of the assembly, and the chairperson of the assembly ways and means committee with an annual report summarizing data collected pursuant to this act.

5. Each agency shall provide the temporary president of the senate, the chairperson of the senate finance committee, the speaker of the assembly, and the chairperson of the assembly ways and means committee with all reports filed with the department of health and human services pursuant to the data collection and reporting requirements of the personal responsibility and work opportunities reconciliation act of 1996 (P.L. 104-193).

6. The commissioner of social services or the commissioners of its successor agencies, in conjunction with the commissioner of labor, and the commissioner of health shall develop a plan to provide the legislature with the ability to have online access to the welfare management system and the welfare to work caseload management system upon completion of the redesign of the welfare management system and implementation of the welfare to work caseload management system for purposes of obtaining aggregate program data. Such plan shall provide for security measures necessary to ensure the confidentiality of data residing on the welfare management system and the welfare to work caseload management system in conformance with all applicable federal and state laws and regulations. The plan shall be submitted to the temporary president of the senate and the speaker of the assembly no later than February 15, 1998.